



Official Result Book

Cycling Track

27 - 31 August



OCA RESULTS BOOKS

The information provided in this publication is accurate at the time of production For update, please refer to http://www.ocagames.com/orb/ag18_2018.php
© 2018 Olympic Council of Asia



Start Time 13:00





Number of Entries by NOC

As of 27 AUG 2018

was				Men				Women						
NOC	Team Sprint	Team Pursuit	Ind. Sprint	Keirin	Omnium	Ind. Pursuit	Madison	Team Sprint	Team Pursuit	Ind. Sprint	Keirin	Omnium	Ind. Pursuit	Madison
BRN - Bahrain					x	x								
CHN - China	x	x	х	х	×	x	×	х	×	х	х	×	х	х
HKG - Hong Kong, China	х	х	х	х	x	х	x	х	х	х	х	х	х	х
INA - Indonesia	х	х	х	х	x	х	x	х		х	х	x	х	х
IND - India	x	x	х	х	×	х		х	×	х	х	×	х	
IRI - Islamic Rep. of Iran	х		х	х	x		x							
JPN - Japan	х	х	х	х	x	х	x	х	х	х	х	х	х	х
KAZ - Kazakhstan	x	x	х	х	×	x	×							
KOR - Republic of Korea	х	x	х	х	x	х	×	х	x	х	х	×	х	х
MAC - Macau, China					x		x					x		
MAS - Malaysia	х	x	х	х	х	х	х	х		х	х	х		
MGL - Mongolia					x	х								
SGP - Singapore					x							x	х	
SYR - Syrian Arab Rep.					×	х								
THA - Thailand	х	х	х	х	x	х	x	х		х	х	x	х	х
TPE - Chinese Taipei					x	х				х	х	x	х	
UAE - Utd Arab Emirates		x			×		х							
UZB - Uzbekistan					x	x	х					х	x	
Number of NOCs:	10	10	10	10	18	14	12	8	5	9	9	12	10	6

Legend:

Participating in event





Page 1/1









Entries by Event

As of FRI 31 AUG 2018

NOC	Name	Date of Birth	Status
CHN - China	BI Wenjun	12 JAN 1992	CNF
	XU Chao	5 NOV 1994	CNF
HKG - Hong Kong, China	LAW Tsz Chun	28 FEB 1998	CNF
INA - Indonesia	ADMADI Puguh	12 NOV 1988	CNF
	KUSUMA Terry Yudha	14 MAR 1999	CNF
IND - India	ESOW Esow	10 MAR 2001	CNF
	SINGH Ranjit	24 AUG 1993	CNF
IRI - Islamic Rep. of Iran	DANESHVAR KHORRAM Mohammad KHADEMI Ehsan	18 DEC 1993 9 JUL 1992	CNF CNF
JPN - Japan	NITTA Yudai	25 JAN 1986	CNF
	WAKIMOTO Yuta	21 MAR 1989	CNF
KAZ - Kazakhstan	PONOMARYOV Sergey VORZHEV Pavel	15 APR 1998 28 SEP 1993	CNF CNF
KOR - Republic of Korea	IM Chaebin	29 OCT 1991	CNF
	OH Jeseok	18 SEP 1997	CNF
MAS - Malaysia	AWANG Mohd Azizulhasni	5 JAN 1988	CNF
	SAHROM Muhammad Shah Firdaus	26 NOV 1995	CNF
THA - Thailand	ANGSUTHASAWIT Jai TAPIMAY Pongthep	16 FEB 1995 11 JUN 1988	CNF CNF

_egend:	
---------	--

CNF Confirmed













Entries by Event

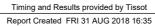
As of FRI 31 AUG 2018

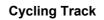
NOC	Name	Date of Birth	Status
BRN - Bahrain	KHALIFA Yahiaaldien	1 JAN 1995	CNF
CHN - China	JIANG Zhihui	3 MAR 1994	CNF
HKG - Hong Kong, China	LEUNG Chun Wing	20 JAN 1994	CNF
INA - Indonesia	WAHYUDI Nandra Eko	14 FEB 1992	CNF
IND - India	SINGH Manjeet	12 OCT 1993	CNF
IRI - Islamic Rep. of Iran	GANJKHANLOU Mohammad	4 JUL 1997	CNF
JPN - Japan	HASHIMOTO Eiya	15 DEC 1993	CNF
KAZ - Kazakhstan	ZAKHAROV Artyom	27 OCT 1991	CNF
KOR - Republic of Korea	SHIN Dongin	21 JUN 1994	CNF
MAC - Macau, China	LAO Long San	6 DEC 1998	CNF
MAS - Malaysia	ROSLI Muhammad Nur Aiman	22 MAR 1999	CNF
MGL - Mongolia	SAINBAYAR Jambaljamts	4 SEP 1996	CNF
SGP - Singapore	SIM Calvin Teck Kwang	14 OCT 1989	CNF
SYR - Syrian Arab Rep.	AL MOAKEE Tarek	9 AUG 1997	CNF
THA - Thailand	PHONARJTHAN Patompob	22 JUN 1997	CNF
TPE - Chinese Taipei	LI Wen Chao	12 SEP 1998	CNF
UAE - Utd Arab Emirates	ALHAMMADI Yousif	8 OCT 1988	CNF
UZB - Uzbekistan	KHALMURATOV Muradjan	11 JUN 1982	CNF

_egend:	
---------	--

CNF Confirmed









Men's 4000m Individual Pursuit





Entries by Event

As of FRI 31 AUG 2018

CHN - China SHEN Pingan 20 APR 1994 CNF HKG - Hong Kong, China KO Siu Wai 9 NOV 1987 CNF INA - Indonesia van AERT Bernard Benyamin 8 SEP 1997 CNF IND - India SINGH Manjeet 12 OCT 1993 CNF JPN - Japan CHIKATANI Ryo 17 APR 1992 CNF KAZ - Kazakhstan ZAKHAROV Artyom 27 OCT 1991 CNF KOR - Republic of Korea PARK Sanghoon 13 MAR 1993 CNF MAS - Malaysia MOHD ZARIFF Mohamad Nur Aiman 1 OCT 1997 CNF MGL - Mongolia	NOC	Name	Date of Birth	Status
HKG - Hong Kong, China KO Siu Wai 9 NOV 1987 CNF INA - Indonesia van AERT Bernard Benyamin 8 SEP 1997 CNF IND - India SINGH Manjeet 12 OCT 1993 CNF JPN - Japan CHIKATANI Ryo 17 APR 1992 CNF KAZ - Kazakhstan ZAKHAROV Artyom 27 OCT 1991 CNF KOR - Republic of Korea PARK Sanghoon 13 MAR 1993 CNF MAS - Malaysia MOHD ZARIFF Mohamad Nur Aiman 1 OCT 1997 CNF MGL - Mongolia TUULKHANGAI Tuguldur 17 JUN 1985 CNF SYR - Syrian Arab Rep. AL MOAKEE Tarek 9 AUG 1997 CNF THA - Thailand MANO Yuttana 26 MAR 1997 CNF TPE - Chinese Taipei	BRN - Bahrain	KHALIFA Yahiaaldien	1 JAN 1995	CNF
INA - Indonesia van AERT Bernard Benyamin 8 SEP 1997 CNF IND - India SINGH Manjeet 12 OCT 1993 CNF JPN - Japan CHIKATANI Ryo 17 APR 1992 CNF KAZ - Kazakhstan ZAKHAROV Artyom 27 OCT 1991 CNF KOR - Republic of Korea PARK Sanghoon 13 MAR 1993 CNF MAS - Malaysia MOHD ZARIFF Mohamad Nur Aiman 1 OCT 1997 CNF MGL - Mongolia TUULKHANGAI Tuguldur 17 JUN 1985 CNF SYR - Syrian Arab Rep. AL MOAKEE Tarek 9 AUG 1997 CNF THA - Thailand MANO Yuttana 26 MAR 1997 CNF TPE - Chinese Taipei LI Wen Chao 12 SEP 1998 CNF	CHN - China	SHEN Pingan	20 APR 1994	CNF
IND - India SINGH Manjeet 12 OCT 1993 CNF JPN - Japan CHIKATANI Ryo 17 APR 1992 CNF KAZ - Kazakhstan ZAKHAROV Artyom 27 OCT 1991 CNF KOR - Republic of Korea PARK Sanghoon 13 MAR 1993 CNF MAS - Malaysia MOHD ZARIFF Mohamad Nur Aiman 1 OCT 1997 CNF MGL - Mongolia TUULKHANGAI Tuguldur 17 JUN 1985 CNF SYR - Syrian Arab Rep. AL MOAKEE Tarek 9 AUG 1997 CNF THA - Thailand MANO Yuttana 26 MAR 1997 CNF TPE - Chinese Taipei LI Wen Chao 12 SEP 1998 CNF	HKG - Hong Kong, China	KO Siu Wai	9 NOV 1987	CNF
JPN - Japan CHIKATANI Ryo 17 APR 1992 CNF KAZ - Kazakhstan ZAKHAROV Artyom 27 OCT 1991 CNF KOR - Republic of Korea PARK Sanghoon 13 MAR 1993 CNF MAS - Malaysia MOHD ZARIFF Mohamad Nur Aiman 1 OCT 1997 CNF MGL - Mongolia TUULKHANGAI Tuguldur 17 JUN 1985 CNF SYR - Syrian Arab Rep. AL MOAKEE Tarek 9 AUG 1997 CNF THA - Thailand MANO Yuttana 26 MAR 1997 CNF TPE - Chinese Taipei LI Wen Chao 12 SEP 1998 CNF	INA - Indonesia	van AERT Bernard Benyamin	8 SEP 1997	CNF
KAZ - KazakhstanZAKHAROV Artyom27 OCT 1991CNFKOR - Republic of KoreaPARK Sanghoon13 MAR 1993CNFMAS - MalaysiaMOHD ZARIFF Mohamad Nur Aiman1 OCT 1997CNFMGL - MongoliaTUULKHANGAI Tuguldur17 JUN 1985CNFSYR - Syrian Arab Rep.AL MOAKEE Tarek9 AUG 1997CNFTHA - ThailandMANO Yuttana26 MAR 1997CNFTPE - Chinese TaipeiLI Wen Chao12 SEP 1998CNF	IND - India	SINGH Manjeet	12 OCT 1993	CNF
KOR - Republic of Korea PARK Sanghoon 13 MAR 1993 CNF MAS - Malaysia MOHD ZARIFF Mohamad Nur Aiman 1 OCT 1997 CNF MGL - Mongolia TUULKHANGAI Tuguldur 17 JUN 1985 CNF SYR - Syrian Arab Rep. AL MOAKEE Tarek 9 AUG 1997 CNF THA - Thailand MANO Yuttana 26 MAR 1997 CNF TPE - Chinese Taipei LI Wen Chao 12 SEP 1998 CNF	JPN - Japan	CHIKATANI Ryo	17 APR 1992	CNF
MAS - Malaysia MOHD ZARIFF Mohamad Nur Aiman 1 OCT 1997 CNF MGL - Mongolia TUULKHANGAI Tuguldur 17 JUN 1985 CNF SYR - Syrian Arab Rep. AL MOAKEE Tarek 9 AUG 1997 CNF THA - Thailand MANO Yuttana 26 MAR 1997 CNF TPE - Chinese Taipei LI Wen Chao 12 SEP 1998 CNF	KAZ - Kazakhstan	ZAKHAROV Artyom	27 OCT 1991	CNF
MGL - MongoliaTUULKHANGAI Tuguldur17 JUN 1985CNFSYR - Syrian Arab Rep.AL MOAKEE Tarek9 AUG 1997CNFTHA - ThailandMANO Yuttana26 MAR 1997CNFTPE - Chinese TaipeiLI Wen Chao12 SEP 1998CNF	KOR - Republic of Korea	PARK Sanghoon	13 MAR 1993	CNF
SYR - Syrian Arab Rep. AL MOAKEE Tarek 9 AUG 1997 CNF THA - Thailand MANO Yuttana 26 MAR 1997 CNF TPE - Chinese Taipei LI Wen Chao 12 SEP 1998 CNF	MAS - Malaysia	MOHD ZARIFF Mohamad Nur Aiman	1 OCT 1997	CNF
THA - Thailand MANO Yuttana 26 MAR 1997 CNF TPE - Chinese Taipei LI Wen Chao 12 SEP 1998 CNF	MGL - Mongolia	TUULKHANGAI Tuguldur	17 JUN 1985	CNF
TPE - Chinese Taipei LI Wen Chao 12 SEP 1998 CNF	SYR - Syrian Arab Rep.	AL MOAKEE Tarek	9 AUG 1997	CNF
	THA - Thailand	MANO Yuttana	26 MAR 1997	CNF
UZB - Uzbekistan IZMAYLOV Andrey 5 JUN 1997 CNF	TPE - Chinese Taipei	LI Wen Chao	12 SEP 1998	CNF
•	UZB - Uzbekistan	IZMAYLOV Andrey	5 JUN 1997	CNF

_egend:	
---------	--

CNF Confirmed







Men's Team Pursuit






Entries by Event

As of FRI 31 AUG 2018

NOC	Name	Date of Birth	Status
CHN - China	GUO Liang	24 DEC 1998	CNF
	HOU Yake	8 JAN 1992	CNF
	JIANG Zhihui	3 MAR 1994	CNF
	QIN Chenlu	24 OCT 1992	CNF
	SHEN Pingan	20 APR 1994	CNF
	XUE Chaohua	31 MAR 1992	CNF
IKG - Hong Kong, China	CHEUNG King Lok	8 FEB 1991	CNF
	KO Siu Wai	9 NOV 1987	CNF
	LEUNG Chun Wing	20 JAN 1994	CNF
	LEUNG Ka Yu	28 MAY 1996	CNF
	MOW Ching Yin	5 JUN 1995	CNF
NA - Indonesia	CAHYADI Aiman	16 NOV 1993	CNF
	MANULLANG Robin	11 APR 1988	CNF
	RIYADI Elan	24 MAR 1989	CNF
	van AERT Bernard Benyamin	8 SEP 1997	CNF
	WAHYUDI Nandra Eko	14 FEB 1992	CNF
	WASESO Projo	25 SEP 1987	CNF
ND - India	ATHOKPAM Bike Singh	25 MAR 1997	CNF
	BATI Raju	5 SEP 1999	CNF
	DILAWAR Dilawar	7 FEB 1996	CNF
	SINGH Manjeet	12 OCT 1993	CNF
	SINGH Rajbeer	5 AUG 1996	CNF
PN - Japan	CHIKATANI Ryo	17 APR 1992	CNF
i i - Japan	HASHIMOTO Eiya	15 DEC 1993	CNF
	ICHIMARU Shogo	4 JAN 1992	CNF
	IMAMURA Shunsuke	14 FEB 1998	CNF
	SAWADA Keitaro	21 JAN 1998	CNF
(AZ - Kazakhstan	GAINEYEV Robert	28 JUN 1994	CNF
VAL - Nazakiistaii	MIRALIYEV Sultanmurat	13 OCT 1990	CNF
	PANASSENKO Nikita	18 MAR 1992	CNF
	TURAR Assylkhan	10 AUG 1997	CNF
	VASSILENKOV Roman	8 OCT 1996	CNF
	ZHUMAKAN Alisher	17 JAN 1997	CNF
OD Danublic of Karea			
OR - Republic of Korea	IM Jaeyeon KIM Okcheol	6 SEP 1991 16 NOV 1994	CNF CNF
	MIN Kyeongho	25 JUL 1996	CNF
	PARK Sanghoon SHIN Dongin	13 MAR 1993 21 JUN 1994	CNF CNF
AAO Malausta	•		
MAS - Malaysia	EDY SUHAIDEE Muhammad D. H.	13 APR 1998	CNF
	LAKASEK Irwandie	30 JAN 1995	CNF
	MOHD ZAMRI Eiman Firdaus	27 DEC 1997	CNF
	MOHD ZARIFF Mohamad Nur Aiman	1 OCT 1997	CNF
	OTHMAN Muhamad Afiq Huznie ROSLI Muhammad Nur Aiman	4 AUG 1996	CNF
		22 MAR 1999	CNF
HA - Thailand	BOONRATANATHANAKORN T.	18 MAR 1989	CNF
	LIPHONGYU Navuti	18 OCT 1991	CNF
	MANO Yuttana	26 MAR 1997	CNF
	PHONARJTHAN Patompob	22 JUN 1997	CNF
	SAIUDOMSIN Phuchong	23 MAR 1988	CNF
	SIRIRONNACHAI Sarawut	23 AUG 1992	CNF









Men's Team Pursuit





Entries by Event

As of FRI 31 AUG 2018

NOC	Name	Date of Birth	Status
UAE - Utd Arab Emirates	ALBLOOSHI Mohammed	13 SEP 1988	CNF
	ALHAMMADI Yousif	8 OCT 1988	CNF
	ALMANSOORI Ahmed	8 JAN 1990	CNF
	ALMANSOURI Mohammed Yousef	1 MAR 1994	CNF

Legend:

CNF Confirmed

SsangYong
Information & Communications Corp.











Entries by Event

As of FRI 31 AUG 2018

NOC	Name	Date of Birth	Status
CHN - China	XU Chao	5 NOV 1994	CNF
	ZHOU Yu	5 JAN 1999	CNF
HKG - Hong Kong, China	LAW Tsz Chun	28 FEB 1998	CNF
INA - Indonesia	ADMADI Puguh	12 NOV 1988	CNF
	RADITYA Ahmad	19 NOV 1997	CNF
IND - India	ESOW Esow	10 MAR 2001	CNF
	SINGH Ranjit	24 AUG 1993	CNF
IRI - Islamic Rep. of Iran	DANESHVAR KHORRAM Mohammad	18 DEC 1993	CNF
	KHADEMI Ehsan	9 JUL 1992	CNF
JPN - Japan	FUKAYA Tomohiro	3 JAN 1990	CNF
	WAKIMOTO Yuta	21 MAR 1989	CNF
KAZ - Kazakhstan	PONOMARYOV Sergey	15 APR 1998	CNF
	VORZHEV Pavel	28 SEP 1993	CNF
KOR - Republic of Korea	IM Chaebin	29 OCT 1991	CNF
	SEOK Hyeyun	9 JUN 1996	CNF
MAS - Malaysia	AWANG Mohd Azizulhasni	5 JAN 1988	CNF
	SAHROM Muhammad Shah Firdaus	26 NOV 1995	CNF
THA - Thailand	ANGSUTHASAWIT Jai	16 FEB 1995	CNF
	TAPIMAY Pongthep	11 JUN 1988	CNF


_egend:	
---------	--

CNF Confirmed

TISSOT









Men's Team Sprint





Entries by Event

As of FRI 31 AUG 2018

NOC	Name	Date of Birth	Status
CHN - China	LI Jianxin WANG Tianqi XU Chao ZHOU Yu	10 NOV 1992 4 FEB 1994 5 NOV 1994 5 JAN 1999	CNF CNF CNF
HKG - Hong Kong, China	HO Burr LAU Wan Hei Victor LAW Tsz Chun	23 SEP 1992 3 FEB 1995 28 FEB 1998	CNF CNF CNF
INA - Indonesia	ADMADI Puguh AKBAR Rio KUSUMA Terry Yudha RADITYA Ahmad	12 NOV 1988 16 JUN 1995 14 MAR 1999 19 NOV 1997	CNF CNF CNF
IND - India	APPOLONIOUS Appolonious ESOW Esow SINGH Ranjit	27 JUN 1999 10 MAR 2001 24 AUG 1993	CNF CNF CNF
IRI - Islamic Rep. of Iran	ALI ASKARI Ali DANESHVAR KHORRAM Mohammad KHADEMI Ehsan	19 MAR 1990 18 DEC 1993 9 JUL 1992	CNF CNF CNF
JPN - Japan	AMAGAI Kazuki FUKAYA Tomohiro NITTA Yudai WAKIMOTO Yuta	14 JAN 1990 3 JAN 1990 25 JAN 1986 21 MAR 1989	CNF CNF CNF
KAZ - Kazakhstan	NALYOTOV Maxim PONOMARYOV Sergey RUDER Bogdan VORZHEV Pavel	11 JUL 1998 15 APR 1998 29 NOV 1999 28 SEP 1993	CNF CNF CNF
KOR - Republic of Korea	IM Chaebin OH Jeseok SEOK Hyeyun SON Jeyong	29 OCT 1991 18 SEP 1997 9 JUN 1996 12 JAN 1994	CNF CNF CNF
MAS - Malaysia	AWANG Mohd Azizulhasni MOHD ZONIS Muhammad Fadhil SAHROM Muhammad Shah Firdaus	5 JAN 1988 3 DEC 1997 26 NOV 1995	CNF CNF CNF
THA - Thailand	ANGSUTHASAWIT Jai KAPUNYA Worayut NIWANTI Jaturong SIANGLAM Satjakul	16 FEB 1995 11 APR 1993 27 SEP 1994 24 JUL 1993	CNF CNF CNF

_egend:	
---------	--

CNF Confirmed

TISSOT
















Entries by Event

As of FRI 31 AUG 2018

NOC	Name	Date of Birth	Status
CHN - China	GUO Liang	24 DEC 1998	CNF
	QIN Chenlu	24 OCT 1992	CNF
HKG - Hong Kong, China	CHEUNG King Lok	8 FEB 1991	CNF
	LEUNG Chun Wing	20 JAN 1994	CNF
INA - Indonesia	van AERT Bernard Benyamin	8 SEP 1997	CNF
	WASESO Projo	25 SEP 1987	CNF
IRI - Islamic Rep. of Iran	RAJABLOU Mohammad	6 APR 1985	CNF
	SOHRABI Mehdi	12 OCT 1981	CNF
JPN - Japan	HASHIMOTO Eiya	15 DEC 1993	CNF
	IMAMURA Shunsuke	14 FEB 1998	CNF
KAZ - Kazakhstan	MIRALIYEV Sultanmurat	13 OCT 1990	CNF
	TURAR Assylkhan	10 AUG 1997	CNF
KOR - Republic of Korea	IM Jaeyeon	6 SEP 1991	CNF
	KIM Okcheol	16 NOV 1994	CNF
	PARK Sanghoon	13 MAR 1993	CNF
MAC - Macau, China	KOK Mun Wa	31 AUG 1990	CNF
	LAO Long San	6 DEC 1998	CNF
MAS - Malaysia	EDY SUHAIDEE Muhammad D. H. LAKASEK Irwandie	13 APR 1998 30 JAN 1995	CNF CNF
THA - Thailand	BOONRATANATHANAKORN T. PHONARJTHAN Patompob SIRIRONNACHAI Sarawut	18 MAR 1989 22 JUN 1997 23 AUG 1992	CNF CNF CNF
UAE - Utd Arab Emirates	ALHAMMADI Yousif	8 OCT 1988	CNF
	ALMANSOORI Ahmed	8 JAN 1990	CNF
UZB - Uzbekistan	IZMAYLOV Andrey	5 JUN 1997	CNF
	KHALMURATOV Muradjan	11 JUN 1982	CNF


_egend:	
---------	--

CNF Confirmed





Page 1/1



TISSOT









Entries by Event

As of FRI 31 AUG 2018

NOC	Name	Date of Birth	Status
CHN - China	LIN Junhong	9 DEC 1990	CNF
	ZHONG Tianshi	2 FEB 1991	CNF
HKG - Hong Kong, China	LEE Hoi Yan Jessica	21 JUL 1990	CNF
	LEE Wai Sze	12 MAY 1987	CNF
INA - Indonesia	PUTRI Crismonita Dwi	23 APR 1998	CNF
IND - India	DEBORAH Deborah	18 FEB 1995	CNF
	REJI Aleena	9 MAY 1999	CNF
JPN - Japan	MAEDA Kayono	13 JAN 1991	CNF
	OHTA Riyu	17 AUG 1994	CNF
KOR - Republic of Korea	CHO Sunyoung	22 APR 1993	CNF
	LEE Hyejin	23 JAN 1992	CNF
MAS - Malaysia	MOHD ADNAN Farina Shawati	17 JUL 1996	CNF
	ROSIDI Anis Amira	20 JAN 1998	CNF
THA - Thailand	LUEKAJORN Watinee	21 JUL 1987	CNF
	RASEE Pannaray	21 AUG 1996	CNF
TPE - Chinese Taipei	CHANG Yao	16 APR 1997	CNF

Legend:

CNF Confirmed

SsangYong Information & Communications Corp.











Entries by Event

As of FRI 31 AUG 2018

NOC	Name	Date of Birth	Status
CHN - China	LIN Junhong	9 DEC 1990	CNF
	ZHONG Tianshi	2 FEB 1991	CNF
HKG - Hong Kong, China	LEE Hoi Yan Jessica	21 JUL 1990	CNF
	LEE Wai Sze	12 MAY 1987	CNF
INA - Indonesia	NOVANDA Elga Kharisma	14 NOV 1993	CNF
	PUTRI Crismonita Dwi	23 APR 1998	CNF
IND - India	CHANU Sonali	11 MAR 1997	CNF
	DEBORAH Deborah	18 FEB 1995	CNF
JPN - Japan	MAEDA Kayono	13 JAN 1991	CNF
	OHTA Riyu	17 AUG 1994	CNF
KOR - Republic of Korea	CHO Sunyoung	22 APR 1993	CNF
	LEE Hyejin	23 JAN 1992	CNF
MAS - Malaysia	MOHD ADNAN Farina Shawati	17 JUL 1996	CNF
	ROSIDI Anis Amira	20 JAN 1998	CNF
THA - Thailand	LUEKAJORN Watinee	21 JUL 1987	CNF
	RASEE Pannaray	21 AUG 1996	CNF
TPE - Chinese Taipei	CHANG Yao	16 APR 1997	CNF

Legend	ı:
--------	----

CNF Confirmed



Page 1/1





Women's Omnium





Entries by Event

As of FRI 31 AUG 2018

NOC	Name	Date of Birth	Status
CHN - China	WANG Xiaofei	31 AUG 1992	CNF
HKG - Hong Kong, China	DIAO Xiaojuan	15 MAR 1986	CNF
INA - Indonesia	PRIATNA Ayustina Delia	12 DEC 1997	CNF
IND - India	DEVI Monorama	1 APR 1996	CNF
JPN - Japan	KAJIHARA Yumi	10 APR 1997	CNF
KOR - Republic of Korea	KIM Youri	21 NOV 1987	CNF
MAC - Macau, China	AU Hoi lan	8 AUG 2000	CNF
MAS - Malaysia	SOM NET Ju Pha	26 APR 1993	CNF
SGP - Singapore	LUO Yiwei	18 JAN 1990	CNF
THA - Thailand	MANEEPHAN Jutatip	8 JUL 1988	CNF
TPE - Chinese Taipei	HUANG Ting Ying	29 MAY 1990	CNF
UZB - Uzbekistan	BAYMETOVA Renata	9 AUG 1998	CNF

_egend:	
---------	--

CNF Confirmed

SsangYong Information & Communications Corp.







Women's 3000m Individual Pursuit





Entries by Event

As of FRI 31 AUG 2018

NOC	Name	Date of Birth	Status
CHN - China	WANG Hong	27 JAN 1997	CNF
HKG - Hong Kong, China	LEUNG Bo Yee	21 NOV 1993	CNF
INA - Indonesia	PRIATNA Ayustina Delia	12 DEC 1997	CNF
IND - India	ELANGBAM Chaoba Devi	4 MAR 1994	CNF
JPN - Japan	NAKAMURA Kisato	7 JAN 1993	CNF
KOR - Republic of Korea	LEE Jumi	24 APR 1989	CNF
SGP - Singapore	LUO Yiwei	18 JAN 1990	CNF
THA - Thailand	NUNTANA Supuksorn	8 DEC 1989	CNF
TPE - Chinese Taipei	HUANG Ting Ying	29 MAY 1990	CNF
UZB - Uzbekistan	BAYMETOVA Renata	9 AUG 1998	CNF

Legend:

CNF Confirmed

SsangYong Information & Communications Corp.





Women's Team Pursuit





Entries by Event

As of FRI 31 AUG 2018

NOC	Name	Date of Birth	Status
CHN - China	CHEN Qiaolin	2 SEP 1996	CNF
	JIN Chenhong	18 APR 1995	CNF
	LIU Jiali	6 APR 1994	CNF
	MA Menglu	24 SEP 1997	CNF
	WANG Hong	27 JAN 1997	CNF
	WANG Xiaofei	31 AUG 1992	CNF
HKG - Hong Kong, China	DIAO Xiaojuan	15 MAR 1986	CNF
	LEUNG Bo Yee	21 NOV 1993	CNF
	LEUNG Wing Yee	29 OCT 1996	CNF
	PANG Yao	27 MAY 1995	CNF
	YANG Qianyu	7 MAR 1993	CNF
IND - India	CHANU Sonali	11 MAR 1997	CNF
	DEVI Monorama	1 APR 1996	CNF
	ELANGBAM Chaoba Devi	4 MAR 1994	CNF
	GUGAD Megha Shivaning	6 JUL 1999	CNF
	PRIYADARSINI Nayana Rajesh	28 JUL 1998	CNF
JPN - Japan	HASHIMOTO Yuya	16 JUN 1997	CNF
	KAJIHARA Yumi	10 APR 1997	CNF
	NAKAMURA Kisato	7 JAN 1993	CNF
	SUZUKI Nao	9 FEB 1997	CNF
	YOSHIKAWA Miho	15 JAN 1993	CNF
KOR - Republic of Korea	AN Seonjin	1 MAR 1993	CNF
•	JANG Suji	13 MAR 1997	CNF
	KIM Hyunji	4 MAY 1993	CNF
	KIM Youri	21 NOV 1987	CNF
	LEE Jumi	24 APR 1989	CNF
	NA Ahreum	24 MAR 1990	CNF

_egend:	gend:
---------	-------

CNF Confirmed



Page 1/1





Women's Team Sprint





Entries by Event

As of FRI 31 AUG 2018

NOC	Name	Date of Birth	Status
CHN - China	GUO Yufang	15 MAR 1999	CNF
	LIN Junhong	9 DEC 1990	CNF
	ZHONG Tianshi	2 FEB 1991	CNF
HKG - Hong Kong, China	LEE Wai Sze	12 MAY 1987	CNF
	LI Yin Yin	5 JUN 1998	CNF
	MA Wing Yu	15 AUG 1997	CNF
INA - Indonesia	NOVANDA Elga Kharisma	14 NOV 1993	CNF
	PUTRI Crismonita Dwi	23 APR 1998	CNF
IND - India	CHANU Sonali	11 MAR 1997	CNF
	DEBORAH Deborah	18 FEB 1995	CNF
JPN - Japan	MAEDA Kayono	13 JAN 1991	CNF
	OHTA Riyu	17 AUG 1994	CNF
KOR - Republic of Korea	CHO Sunyoung	22 APR 1993	CNF
	KIM Wongyeong	27 JAN 1990	CNF
	LEE Hyejin	23 JAN 1992	CNF
MAS - Malaysia	MOHD ADNAN Farina Shawati	17 JUL 1996	CNF
	ROSIDI Anis Amira	20 JAN 1998	CNF
THA - Thailand	LUEKAJORN Watinee	21 JUL 1987	CNF
	NONTASIN Chanpeng	9 OCT 1984	CNF
	RASEE Pannaray	21 AUG 1996	CNF

_egend:	
---------	--

CNF Confirmed









Women's Madison





Entries by Event

As of FRI 31 AUG 2018

NOC	Name	Date of Birth	Status
CHN - China	LIU Jiali	6 APR 1994	CNF
	WANG Xiaofei	31 AUG 1992	CNF
HKG - Hong Kong, China	PANG Yao	27 MAY 1995	CNF
	YANG Qianyu	7 MAR 1993	CNF
INA - Indonesia	PRIATNA Ayustina Delia	12 DEC 1997	CNF
	SETIAWAN Liontin Evangelina	13 JUL 1999	CNF
JPN - Japan	HASHIMOTO Yuya	16 JUN 1997	CNF
	KAJIHARA Yumi	10 APR 1997	CNF
KOR - Republic of Korea	KIM Youri	21 NOV 1987	CNF
	NA Ahreum	24 MAR 1990	CNF
THA - Thailand	MANEEPHAN Jutatip	8 JUL 1988	CNF
	NUNTANA Supuksorn	8 DEC 1989	CNF

Legend:

CNF Confirmed













As of THU 30 AUG 2018

NOC	Race Number	Name	Date of Birth
CHN - China	3	BI Wenjun	12 JAN 1992
	9	XU Chao	5 NOV 1994
HKG - Hong Kong, China	28	LAW Tsz Chun	28 FEB 1998
INA - Indonesia	52	ADMADI Puguh	12 NOV 1988
	55	KUSUMA Terry Yudha	14 MAR 1999
IND - India	68	ESOW Esow	10 MAR 2001
	63	SINGH Ranjit	24 AUG 1993
IRI - Islamic Rep. of Iran	86	DANESHVAR KHORRAM Mohammad	18 DEC 1993
	85	KHADEMI Ehsan	9 JUL 1992
JPN - Japan	95	NITTA Yudai	25 JAN 1986
	99	WAKIMOTO Yuta	21 MAR 1989
KAZ - Kazakhstan	112 110	PONOMARYOV Sergey VORZHEV Pavel	15 APR 1998 28 SEP 1993
KOR - Republic of Korea	121	IM Chaebin	29 OCT 1991
	124	OH Jeseok	18 SEP 1997
MAS - Malaysia	159	AWANG Mohd Azizulhasni	5 JAN 1988
	157	SAHROM Muhammad Shah Firdaus	26 NOV 1995
THA - Thailand	194	ANGSUTHASAWIT Jai	16 FEB 1995
	189	TAPIMAY Pongthep	11 JUN 1988











As of WED 29 AUG 2018

NOC	Race Number	Name	Date of Birth
BRN - Bahrain	1	KHALIFA Yahiaaldien	1 JAN 1995
CHN - China	13	JIANG Zhihui	3 MAR 1994
HKG - Hong Kong, China	29	LEUNG Chun Wing	20 JAN 1994
INA - Indonesia	51	WAHYUDI Nandra Eko	14 FEB 1992
IND - India	64	SINGH Manjeet	12 OCT 1993
IRI - Islamic Rep. of Iran	82	GANJKHANLOU Mohammad	4 JUL 1997
JPN - Japan	94	HASHIMOTO Eiya	15 DEC 1993
KAZ - Kazakhstan	119	ZAKHAROV Artyom	27 OCT 1991
KOR - Republic of Korea	127	SHIN Dongin	21 JUN 1994
MAC - Macau, China	147	LAO Long San	6 DEC 1998
MAS - Malaysia	155	ROSLI Muhammad Nur Aiman	22 MAR 1999
MGL - Mongolia	170	SAINBAYAR Jambaljamts	4 SEP 1996
SGP - Singapore	178	SIM Calvin Teck Kwang	14 OCT 1989
SYR - Syrian Arab Rep.	182	AL MOAKEE Tarek	9 AUG 1997
THA - Thailand	197	PHONARJTHAN Patompob	22 JUN 1997
TPE - Chinese Taipei	205	LI Wen Chao	12 SEP 1998
UAE - Utd Arab Emirates	209	ALHAMMADI Yousif	8 OCT 1988
UZB - Uzbekistan	216	KHALMURATOV Muradjan	11 JUN 1982





Men's 4000m Individual Pursuit





Entry List By Event

As of TUE 28 AUG 2018

NOC	Race Number	Name	Date of Birth
BRN - Bahrain	1	KHALIFA Yahiaaldien	1 JAN 1995
CHN - China	12	SHEN Pingan	20 APR 1994
HKG - Hong Kong, China	27	KO Siu Wai	9 NOV 1987
INA - Indonesia	47	van AERT Bernard Benyamin	8 SEP 1997
IND - India	64	SINGH Manjeet	12 OCT 1993
JPN - Japan	92	CHIKATANI Ryo	17 APR 1992
KAZ - Kazakhstan	119	ZAKHAROV Artyom	27 OCT 1991
KOR - Republic of Korea	126	PARK Sanghoon	13 MAR 1993
MAS - Malaysia	156	MOHD ZARIFF Mohamad Nur Aiman	1 OCT 1997
MGL - Mongolia	169	TUULKHANGAI Tuguldur	17 JUN 1985
SYR - Syrian Arab Rep.	182	AL MOAKEE Tarek	9 AUG 1997
THA - Thailand	196	MANO Yuttana	26 MAR 1997
TPE - Chinese Taipei	205	LI Wen Chao	12 SEP 1998
UZB - Uzbekistan	215	IZMAYLOV Andrey	5 JUN 1997







Men's Team Pursuit





Entry List By Event

As of MON 27 AUG 2018

NOC	Race Number	Name	Date of Birth
CHN - China	4	GUO Liang	24 DEC 1998
	5	HOU Yake	8 JAN 1992
	13	JIANG Zhihui	3 MAR 1994
	7	QIN Chenlu	24 OCT 1992
	12	SHEN Pingan	20 APR 1994
	10	XUE Chaohua	31 MAR 1992
HKG - Hong Kong, China	26	CHEUNG King Lok	8 FEB 1991
	27	KO Siu Wai	9 NOV 1987
	29	LEUNG Chun Wing	20 JAN 1994
	30	LEUNG Ka Yu	28 MAY 1996
	31	MOW Ching Yin	5 JUN 1995
INA - Indonesia	50	CAHYADI Aiman	16 NOV 1993
	56	MANULLANG Robin	11 APR 1988
	53	RIYADI Elan	24 MAR 1989
	47	van AERT Bernard Benyamin	8 SEP 1997
	51	WAHYUDI Nandra Eko	14 FEB 1992
	54	WASESO Projo	25 SEP 1987
ND - India	66	ATHOKPAM Bike Singh	25 MAR 1997
	65	BATI Raju	5 SEP 1999
	70	DILAWAR Dilawar	7 FEB 1996
	64	SINGH Manjeet	12 OCT 1993
	67	SINGH Rajbeer	5 AUG 1996
JPN - Japan	92	CHIKATANI Ryo	17 APR 1992
•	94	HASHIMOTO Eiya	15 DEC 1993
	96	ICHIMARU Shogo	4 JAN 1992
	97	IMAMURA Shunsuke	14 FEB 1998
	98	SAWADA Keitaro	21 JAN 1998
KAZ - Kazakhstan	118	GAINEYEV Robert	28 JUN 1994
	120	MIRALIYEV Sultanmurat	13 OCT 1990
	115	PANASSENKO Nikita	18 MAR 1992
	116	TURAR Assylkhan	10 AUG 1997
	114	VASSILENKOV Roman	8 OCT 1996
	117	ZHUMAKAN Alisher	17 JAN 1997
KOR - Republic of Korea	125	IM Jaeyeon	6 SEP 1991
•	128	KIM Okcheol	16 NOV 1994
	129	MIN Kyeongho	25 JUL 1996
	126	PARK Sanghoon	13 MAR 1993
	127	SHIN Dongin	21 JUN 1994
MAS - Malaysia	160	EDY SUHAIDEE Muhammad Danieal Haik.	13 APR 1998
	158	LAKASEK Irwandie	30 JAN 1995
	161	MOHD ZAMRI Eiman Firdaus	27 DEC 1997
	156	MOHD ZARIFF Mohamad Nur Aiman	1 OCT 1997
	153	OTHMAN Muhamad Afiq Huznie	4 AUG 1996
THA - Thailand	195	BOONRATANATHANAKORN Thurakit	18 MAR 1989
	188	LIPHONGYU Navuti	18 OCT 1991
	196	MANO Yuttana	26 MAR 1997
	197	PHONARJTHAN Patompob	22 JUN 1997
		·	
	186 192	SAIUDOMSIN Phuchong SIRIRONNACHAI Sarawut	23 MAR 1988 23 AUG 1992

Timing and Results provided by Tissot







Men's Team Pursuit





Entry List By Event

As of MON 27 AUG 2018

NOC	Race Number	Name	Date of Birth
UAE - Utd Arab Emirates	211	ALBLOOSHI Mohammed	13 SEP 1988
	209	ALHAMMADI Yousif	8 OCT 1988
	210	ALMANSOORI Ahmed	8 JAN 1990
	212	ALMANSOURI Mohammed Yousef	1 MAR 1994









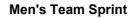




As of TUE 28 AUG 2018

NOC	Race Number	Name	Date of Birth
CHN - China	9	XU Chao	5 NOV 1994
	11	ZHOU Yu	5 JAN 1999
HKG - Hong Kong, China	28	LAW Tsz Chun	28 FEB 1998
INA - Indonesia	52	ADMADI Puguh	12 NOV 1988
	48	RADITYA Ahmad	19 NOV 1997
IND - India	68	ESOW Esow	10 MAR 2001
	63	SINGH Ranjit	24 AUG 1993
IRI - Islamic Rep. of Iran	86 85	DANESHVAR KHORRAM Mohammad KHADEMI Ehsan	18 DEC 1993 9 JUL 1992
JPN - Japan	93	FUKAYA Tomohiro	3 JAN 1990
	99	WAKIMOTO Yuta	21 MAR 1989
KAZ - Kazakhstan	112 110	PONOMARYOV Sergey VORZHEV Pavel	15 APR 1998 28 SEP 1993
KOR - Republic of Korea	121	IM Chaebin	29 OCT 1991
	131	SEOK Hyeyun	9 JUN 1996
MAS - Malaysia	159	AWANG Mohd Azizulhasni	5 JAN 1988
	157	SAHROM Muhammad Shah Firdaus	26 NOV 1995
THA - Thailand	194	ANGSUTHASAWIT Jai	16 FEB 1995
	189	TAPIMAY Pongthep	11 JUN 1988









Entry List By Event

As of MON 27 AUG 2018

NOC	Race Number	Name	Date of Birth
CHN - China	6	LI Jianxin	10 NOV 1992
	8	WANG Tianqi	4 FEB 1994
	9	XU Chao	5 NOV 1994
	11	ZHOU Yu	5 JAN 1999
HKG - Hong Kong, China	32	HO Burr	23 SEP 1992
	34	LAU Wan Hei Victor	3 FEB 1995
	28	LAW Tsz Chun	28 FEB 1998
INA - Indonesia	52	ADMADI Puguh	12 NOV 1988
	49	AKBAR Rio	16 JUN 1995
	55	KUSUMA Terry Yudha	14 MAR 1999
	48	RADITYA Ahmad	19 NOV 1997
IND - India	69	APPOLONIOUS Appolonious	27 JUN 1999
	68	ESOW Esow	10 MAR 2001
	63	SINGH Ranjit	24 AUG 1993
IRI - Islamic Rep. of Iran	84	ALI ASKARI Ali	19 MAR 1990
	86	DANESHVAR KHORRAM Mohammad	18 DEC 1993
	85	KHADEMI Ehsan	9 JUL 1992
JPN - Japan	91	AMAGAI Kazuki	14 JAN 1990
	93	FUKAYA Tomohiro	3 JAN 1990
	95	NITTA Yudai	25 JAN 1986
	99	WAKIMOTO Yuta	21 MAR 1989
KAZ - Kazakhstan	111	NALYOTOV Maxim	11 JUL 1998
	112	PONOMARYOV Sergey	15 APR 1998
	113	RUDER Bogdan	29 NOV 1999
	110	VORZHEV Pavel	28 SEP 1993
KOR - Republic of Korea	121	IM Chaebin	29 OCT 1991
	124	OH Jeseok	18 SEP 1997
	131	SEOK Hyeyun	9 JUN 1996
	122	SON Jeyong	12 JAN 1994
MAS - Malaysia	159	AWANG Mohd Azizulhasni	5 JAN 1988
	162	MOHD ZONIS Muhammad Fadhil	3 DEC 1997
	157	SAHROM Muhammad Shah Firdaus	26 NOV 1995
THA - Thailand	194	ANGSUTHASAWIT Jai	16 FEB 1995
	190	KAPUNYA Worayut	11 APR 1993
	193	NIWANTI Jaturong	27 SEP 1994
	191	SIANGLAM Satjakul	24 JUL 1993







Men's Madison





Entry List By Event

As of THU 30 AUG 2018

NOC	Race Number	Name	Date of Birth
CHN - China	4	GUO Liang	24 DEC 1998
	7	QIN Chenlu	24 OCT 1992
HKG - Hong Kong, China	26	CHEUNG King Lok	8 FEB 1991
	29	LEUNG Chun Wing	20 JAN 1994
INA - Indonesia	47	van AERT Bernard Benyamin	8 SEP 1997
	54	WASESO Projo	25 SEP 1987
IRI - Islamic Rep. of Iran	83	RAJABLOU Mohammad	6 APR 1985
	81	SOHRABI Mehdi	12 OCT 1981
JPN - Japan	94	HASHIMOTO Eiya	15 DEC 1993
	97	IMAMURA Shunsuke	14 FEB 1998
KAZ - Kazakhstan	120	MIRALIYEV Sultanmurat	13 OCT 1990
	116	TURAR Assylkhan	10 AUG 1997
KOR - Republic of Korea	125	IM Jaeyeon	6 SEP 1991
	126	PARK Sanghoon	13 MAR 1993
MAC - Macau, China	148	KOK Mun Wa	31 AUG 1990
	147	LAO Long San	6 DEC 1998
MAS - Malaysia	160	EDY SUHAIDEE Muhammad Danieal Haik.	13 APR 1998
	158	LAKASEK Irwandie	30 JAN 1995
THA - Thailand	195 197	BOONRATANATHANAKORN Thurakit PHONARJTHAN Patompob	18 MAR 1989 22 JUN 1997
UAE - Utd Arab Emirates	209 210	ALHAMMADI Yousif ALMANSOORI Ahmed	8 OCT 1988 8 JAN 1990
UZB - Uzbekistan	215	IZMAYLOV Andrey	5 JUN 1997
	216	KHALMURATOV Muradjan	11 JUN 1982











As of WED 29 AUG 2018

NOC	Race Number	Name	Date of Birth
CHN - China	22	LIN Junhong	9 DEC 1990
	21	ZHONG Tianshi	2 FEB 1991
HKG - Hong Kong, China	39	LEE Hoi Yan Jessica	21 JUL 1990
	38	LEE Wai Sze	12 MAY 1987
INA - Indonesia	58	PUTRI Crismonita Dwi	23 APR 1998
IND - India	71	DEBORAH Deborah	18 FEB 1995
	72	REJI Aleena	9 MAY 1999
JPN - Japan	101	MAEDA Kayono	13 JAN 1991
	103	OHTA Riyu	17 AUG 1994
KOR - Republic of Korea	141	CHO Sunyoung	22 APR 1993
	135	LEE Hyejin	23 JAN 1992
MAS - Malaysia	164	MOHD ADNAN Farina Shawati	17 JUL 1996
	163	ROSIDI Anis Amira	20 JAN 1998
THA - Thailand	199	LUEKAJORN Watinee	21 JUL 1987
	200	RASEE Pannaray	21 AUG 1996
TPE - Chinese Taipei	207	CHANG Yao	16 APR 1997













As of MON 27 AUG 2018

NOC	Race Number	Name	Date of Birth
CHN - China	22	LIN Junhong	9 DEC 1990
	21	ZHONG Tianshi	2 FEB 1991
HKG - Hong Kong, China	39	LEE Hoi Yan Jessica	21 JUL 1990
	38	LEE Wai Sze	12 MAY 1987
INA - Indonesia	57	NOVANDA Elga Kharisma	14 NOV 1993
	58	PUTRI Crismonita Dwi	23 APR 1998
IND - India	73	CHANU Sonali	11 MAR 1997
	71	DEBORAH Deborah	18 FEB 1995
JPN - Japan	101	MAEDA Kayono	13 JAN 1991
	103	OHTA Riyu	17 AUG 1994
KOR - Republic of Korea	141	CHO Sunyoung	22 APR 1993
	135	LEE Hyejin	23 JAN 1992
MAS - Malaysia	164	MOHD ADNAN Farina Shawati	17 JUL 1996
	163	ROSIDI Anis Amira	20 JAN 1998
THA - Thailand	199	LUEKAJORN Watinee	21 JUL 1987
	200	RASEE Pannaray	21 AUG 1996
TPE - Chinese Taipei	207	CHANG Yao	16 APR 1997











As of TUE 28 AUG 2018

NOC	Race Number	Name	Date of Birth
CHN - China	20	WANG Xiaofei	31 AUG 1992
HKG - Hong Kong, China	42	DIAO Xiaojuan	15 MAR 1986
INA - Indonesia	59	PRIATNA Ayustina Delia	12 DEC 1997
IND - India	74	DEVI Monorama	1 APR 1996
JPN - Japan	100	KAJIHARA Yumi	10 APR 1997
KOR - Republic of Korea	136	KIM Youri	21 NOV 1987
MAC - Macau, China	149	AU Hoi lan	8 AUG 2000
MAS - Malaysia	165	SOM NET Ju Pha	26 APR 1993
SGP - Singapore	179	LUO Yiwei	18 JAN 1990
THA - Thailand	198	MANEEPHAN Jutatip	8 JUL 1988
TPE - Chinese Taipei	206	HUANG Ting Ying	29 MAY 1990
UZB - Uzbekistan	217	BAYMETOVA Renata	9 AUG 1998







Women's 3000m Individual Pursuit





Entry List By Event

As of WED 29 AUG 2018

NOC	Race Number	Name	Date of Birth
CHN - China	19	WANG Hong	27 JAN 1997
HKG - Hong Kong, China	43	LEUNG Bo Yee	21 NOV 1993
INA - Indonesia	59	PRIATNA Ayustina Delia	12 DEC 1997
IND - India	76	ELANGBAM Chaoba Devi	4 MAR 1994
JPN - Japan	102	NAKAMURA Kisato	7 JAN 1993
KOR - Republic of Korea	137	LEE Jumi	24 APR 1989
SGP - Singapore	179	LUO Yiwei	18 JAN 1990
THA - Thailand	202	NUNTANA Supuksorn	8 DEC 1989
TPE - Chinese Taipei	206	HUANG Ting Ying	29 MAY 1990
UZB - Uzbekistan	217	BAYMETOVA Renata	9 AUG 1998







Women's Team Pursuit





Entry List By Event

As of MON 27 AUG 2018

NOC	Race Number	Name	Date of Birth
CHN - China	14	CHEN Qiaolin	2 SEP 1996
	16	JIN Chenhong	18 APR 1995
	17	LIU Jiali	6 APR 1994
	18	MA Menglu	24 SEP 1997
	19	WANG Hong	27 JAN 1997
	20	WANG Xiaofei	31 AUG 1992
HKG - Hong Kong, China	42	DIAO Xiaojuan	15 MAR 1986
	43	LEUNG Bo Yee	21 NOV 1993
	37	LEUNG Wing Yee	29 OCT 1996
	36	PANG Yao	27 MAY 1995
	35	YANG Qianyu	7 MAR 1993
IND - India	73	CHANU Sonali	11 MAR 1997
	74	DEVI Monorama	1 APR 1996
	76	ELANGBAM Chaoba Devi	4 MAR 1994
	77	GUGAD Megha Shivaning	6 JUL 1999
	75	PRIYADARSINI Nayana Rajesh	28 JUL 1998
JPN - Japan	106	HASHIMOTO Yuya	16 JUN 1997
	100	KAJIHARA Yumi	10 APR 1997
	102	NAKAMURA Kisato	7 JAN 1993
	104	SUZUKI Nao	9 FEB 1997
	105	YOSHIKAWA Miho	15 JAN 1993
KOR - Republic of Korea	142	AN Seonjin	1 MAR 1993
	143	JANG Suji	13 MAR 1997
	139	KIM Hyunji	4 MAY 1993
	136	KIM Youri	21 NOV 1987
	137	LEE Jumi	24 APR 1989
	138	NA Ahreum	24 MAR 1990













Entry List By Event

As of MON 27 AUG 2018

NOC	Race Number	Name	Date of Birth
CHN - China	15	GUO Yufang	15 MAR 1999
	22	LIN Junhong	9 DEC 1990
	21	ZHONG Tianshi	2 FEB 1991
HKG - Hong Kong, China	38	LEE Wai Sze	12 MAY 1987
	40	LI Yin Yin	5 JUN 1998
	41	MA Wing Yu	15 AUG 1997
INA - Indonesia	57	NOVANDA Elga Kharisma	14 NOV 1993
	58	PUTRI Crismonita Dwi	23 APR 1998
IND - India	73	CHANU Sonali	11 MAR 1997
	71	DEBORAH Deborah	18 FEB 1995
JPN - Japan	101	MAEDA Kayono	13 JAN 1991
	103	OHTA Riyu	17 AUG 1994
KOR - Republic of Korea	141	CHO Sunyoung	22 APR 1993
	134	KIM Wongyeong	27 JAN 1990
	135	LEE Hyejin	23 JAN 1992
MAS - Malaysia	164	MOHD ADNAN Farina Shawati	17 JUL 1996
	163	ROSIDI Anis Amira	20 JAN 1998
THA - Thailand	199	LUEKAJORN Watinee	21 JUL 1987
	201	NONTASIN Chanpeng	9 OCT 1984
	200	RASEE Pannaray	21 AUG 1996





Women's Madison





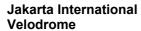
Entry List By Event

As of THU 30 AUG 2018

NOC	Race Number	Name	Date of Birth
CHN - China	17	LIU Jiali	6 APR 1994
	20	WANG Xiaofei	31 AUG 1992
HKG - Hong Kong, China	36	PANG Yao	27 MAY 1995
	35	YANG Qianyu	7 MAR 1993
INA - Indonesia	59	PRIATNA Ayustina Delia	12 DEC 1997
	60	SETIAWAN Liontin Evangelina	13 JUL 1999
JPN - Japan	106	HASHIMOTO Yuya	16 JUN 1997
	100	KAJIHARA Yumi	10 APR 1997
KOR - Republic of Korea	142	AN Seonjin	1 MAR 1993
	136	KIM Youri	21 NOV 1987
THA - Thailand	198	MANEEPHAN Jutatip	8 JUL 1988
	202	NUNTANA Supuksorn	8 DEC 1989















Medallists

Medal	Name	NOC
GOLD	ANGSUTHASAWIT Jai	THA - Thailand
SILVER	NITTA Yudai	JPN - Japan
BRONZE	AWANG Mohd Azizulhasni	MAS - Malaysia











Results

Race distance: 6 laps


	Rank	Race Number	Name	NOC	Time Behind
leat 1				200m Time: Average Speed km/h:	10.409 69.171
	1	99	WAKIMOTO Yuta	JPN	
	2	121	IM Chaebin	KOR	+0.049
	3	194	ANGSUTHASAWIT Jai	THA	+0.226
	4	85	KHADEMI Ehsan	IRI	+0.294
	5	52	ADMADI Puguh	INA	+0.392
	6	112	PONOMARYOV Sergey	KAZ	+0.444
	7	63	SINGH Ranjit	IND	+0.702
Heat 2				200m Time: Average Speed km/h:	10.379 69.371
	1	9	XU Chao	CHN	
	2	157	SAHROM Muhammad Shah Firdaus	MAS	+0.106
	3	124	OH Jeseok	KOR	+0.110
	4	68	ESOW Esow	IND	+0.259
	5	55	KUSUMA Terry Yudha	INA	+0.523
	6	28	LAW Tsz Chun	HKG	+2.786
Heat 3				200m Time: Average Speed km/h:	10.250 70.244
	1	95	NITTA Yudai	JPN	
	2	159	AWANG Mohd Azizulhasni	MAS	+0.036
	3	189	TAPIMAY Pongthep	THA	+0.139
	4	3	BI Wenjun	CHN	+0.315
	5	110	VORZHEV Pavel	KAZ	+0.249
	6	86	DANESHVAR KHORRAM Mohammad	IRI	+1.036

Qualification Rule:

The first two riders in each heat qualify to the Second round, all other riders advance to the First round repechages.











First Round Repechages





Results

Race distance: 6 laps

	Rank	Race Number	Name	NOC	Time Behind
				200m Time:	10.432
leat 1				Average Speed km/h:	69.018
	1	194	ANGSUTHASAWIT Jai	THA	
	2	3	Bl Wenjun	CHN	+0.456
	3	112	PONOMARYOV Sergey	KAZ	+0.534
	4	86	DANESHVAR KHORRAM Mohammad	IRI	+0.606
	5	55	KUSUMA Terry Yudha	INA	+0.863
	6	68	ESOW Esow	IND	+1.122
leat 2				200m Time: Average Speed km/h:	10.715 67.196
ical Z	1	110	VORZHEV Pavel	KAZ	07.190
	2	52	ADMADI Puguh	INA	+0.072
	3	124	OH Jeseok	KOR	+0.095
	4	85	KHADEMI Ehsan	IRI	+0.303
	5	63	SINGH Ranjit	IND	+0.805
	6	28	LAW Tsz Chun	HKG	+0.813
	7	189	TAPIMAY Pongthep	THA	REL

The first three riders in each heat qualify to the Second round.

No 189 TAPIMAY P (THA)

Relegation for entering the sprinter's lane when the opponent was already there


Legend:

Relegated REL

TISSOT











Results

Race distance: 6 laps

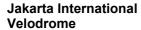
	Rank	Race Number	Name	NOC	Time Behind
				200m Time:	10.135
Heat 1				Average Speed km/h:	71.041
	1	194	ANGSUTHASAWIT Jai	THA	
	2	95	NITTA Yudai	JPN	+0.069
	3	159	AWANG Mohd Azizulhasni	MAS	+0.087
	4	124	OH Jeseok	KOR	+0.446
	5	110	VORZHEV Pavel	KAZ	+0.535
	6	3	BI Wenjun	CHN	+0.762
				200m Time:	10.489
Heat 2				Average Speed km/h:	68.643
	1	99	WAKIMOTO Yuta	JPN	
	2	121	IM Chaebin	KOR	+0.040
	3	9	XU Chao	CHN	+0.070
	4	112	PONOMARYOV Sergey	KAZ	+0.183
	5	157	SAHROM Muhammad Shah Firdaus	MAS	+0.569
	6	52	ADMADI Puguh	INA	+0.619

Qualification Rule:

The first three riders in each heat qualify to final 1-6, all other riders advance to final 7-12.









FRI 31 AUG 2018

Cycling Track

Men's Keirin





Results and Final Classification

Race distance: 6 laps

Results

			•
Rank	Race Number	Name	

Rank	Race Number	Name	NOC	Time Behind
Final 1-6			200m Time: Average Speed km/h:	10.029 71.792
1	194	ANGSUTHASAWIT Jai	THA	
2	95	NITTA Yudai	JPN	+0.003
3	159	AWANG Mohd Azizulhasni	MAS	+0.062
4	121	IM Chaebin	KOR	+0.174
5	99	WAKIMOTO Yuta	JPN	+0.255
6	9	XU Chao	CHN	+0.380
Final 7-12			200m Time: Average Speed km/h:	10.559 68.188
7	157	SAHROM Muhammad Shah Firdaus	MAS	
8	3	BI Wenjun	CHN	+0.102
9	124	OH Jeseok	KOR	+0.153
10	52	ADMADI Puguh	INA	+0.218
11	110	VORZHEV Pavel	KAZ	+0.330
12	112	PONOMARYOV Sergey	KAZ	+0.764
Did not qualify	from First r	ound		
13	85	KHADEMI Ehsan	IRI	
13	86	DANESHVAR KHORRAM Mohammad	IRI	
15	55	KUSUMA Terry Yudha	INA	
15	63	SINGH Ranjit	IND	
17	28	LAW Tsz Chun	HKG	
17	68	ESOW Esow	IND	

19

189 TAPIMAY Pongthep



Page 1/1

THA









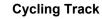


Medallists

Medal	Name	NOC
GOLD	HASHIMOTO Eiya	JPN - Japan
SILVER	LEUNG Chun Wing	HKG - Hong Kong, China
BRONZE	ZAKHAROV Artyom	KAZ - Kazakhstan













Final Classification

					_		Sub				P	oints	Race	4/4 (100 L	aps -	25 Kn	n)			
Rank	Race No.	Name	NOC	Scratch Race 1\4			Total				S	print	Point	s				Lap F	oints	Finish	Total Points
	140.			Nace 114	INACC ZIA	Nace of	Points	1	2	3	4	5	6	7	8	9	10	+	-	Order	1 011113
1	94	HASHIMOTO Eiya	JPN	26 (8)	38 (2)	40 (1)	104 (1)		1	2	2		5	5						5	119
2	29	LEUNG Chun Wing	HKG	28 (7)	40 (1)	32 (5)	100 (2)			5	5			1		1	2			4	114
3	119	ZAKHAROV Artyom	KAZ	30 (6)	34 (4)	36 (3)	100 (3)	1		3	3	3	2							13	112
4	82	GANJKHANLOU Mohammad	IRI	40 (1)	24 (9)	34 (4)	98 (4)										10			1	108
5	13	JIANG Zhihui	CHN	22 (10)	36 (3)	28 (7)	86 (6)		2	1	1		1			5	6			2	102
6	127	SHIN Dongin	KOR	24 (9)	32 (5)	38 (2)	94 (5)						3							7	97
7	147	LAO Long San	MAC	38 (2)	22 (10)	20 (11)	80 (7)	2						2						12	84
8	216	KHALMURATOV Muradjan	UZB	32 (5)	30 (6)	18 (12)	80 (8)							3						6	83
9	170	SAINBAYAR Jambaljamts	MGL	36 (3)	28 (7)	10 (16)	74 (9)					5								10	79
10	209	ALHAMMADI Yousif	UAE	18 (12)	26 (8)	22 (10)	66 (11)								5	3				14	74
11	155	ROSLI Muhammad Nur Aiman	MAS	20 (11)	16 (13)	24 (9)	60 (12)								3	2				8	65
12	197	PHONARJTHAN Patompob	THA	16 (13)	18 (12)	12 (15)	46 (15)	5	5			1			2		4			3	63
13	205	LI Wen Chao	TPE	34 (4)	14 (14)	26 (8)	74 (10)					2							20	15	56
14	51	WAHYUDI Nandra Eko	INA	8 (17)	12 (15)	30 (6)	50 (13)		3						1					9	54
15	178	SIM Calvin Teck Kwang	SGP	14 (14)	20 (11)	16 (13)	50 (14)													11	50
16	182	AL MOAKEE Tarek	SYR	12 (15)	8 (17)	8 (17)	28 (16)	3											20		-40
	1	KHALIFA Yahiaaldien	BRN	6 (18)	6 (18)	14 (14)	26 (17)												20	DNF	DNF
	64	SINGH Manjeet	IND	10 (16)	10 (16)	6 (18)	26 (18)												20	DNF	DNF
									•	Elap	sed T	ime: 2	29:23	- Ave	rage	Speed	d: 51.	046km	/h		

No 209 ALHAMMADI Y (UAE)

Warning for deliberately riding on the blue band during the race

NOTES

Points scale for the first three phases: 1st: 40 points, 2nd: 38 points, 3rd: 36 points, etc.

Legend:


- Points lost + Points gained DNF Did Not Finish nn (x) Points (Rank)
No. Number OK Rk Rank

Timing and Results provided by Tissot

Report Created THU 30 AUG 2018 18:25







Results

Race distance: 40 laps (10km)

Elapsed time: 11:43 Average Speed: 51.147km/h

Rank	Race Number	Name	NOC	Laps Down
1	82	GANJKHANLOU Mohammad	IRI	
2	147	LAO Long San	MAC	
3	170	SAINBAYAR Jambaljamts	MGL	
4	205	LI Wen Chao	TPE	
5	216	KHALMURATOV Muradjan	UZB	
6	119	ZAKHAROV Artyom	KAZ	-1
7	29	LEUNG Chun Wing	HKG	-1
8	94	HASHIMOTO Eiya	JPN	-1
9	127	SHIN Dongin	KOR	-1
10	13	JIANG Zhihui	CHN	-1
11	155	ROSLI Muhammad Nur Aiman	MAS	-1
12	209	ALHAMMADI Yousif	UAE	-1
13	197	PHONARJTHAN Patompob	THA	-1
14	178	SIM Calvin Teck Kwang	SGP	-1
15	182	AL MOAKEE Tarek	SYR	-1
16	64	SINGH Manjeet	IND	-1
17	51	WAHYUDI Nandra Eko	INA	-1
18	1	KHALIFA Yahiaaldien	BRN	-1















Results

REVISED 30 AUG 16:08

Race distance: 40 laps (10km)

Elapsed time: 11:50 Average Speed: 50.656km/h

Rank	Race	Name	NOC	Sprints Wan	Finish		Lap P	oints	Total
Kank	No.	Name	NOC	Sprints Won	Order	+	-	Balance	Points
1	29	LEUNG Chun Wing	HKG	7, 8, 9, 11, 13, 15, 20	16	20		20	27
2	94	HASHIMOTO Eiya	JPN	1, 2, 4, 6, 21, 24	14	20		20	26
3	13	JIANG Zhihui	CHN	16, 17, 18, 22	3	20		20	24
4	119	ZAKHAROV Artyom	KAZ	10, 12, 14, 23	6	20		20	24
5	127	SHIN Dongin	KOR	19	15	20		20	21
6	216	KHALMURATOV Muradjan	UZB		5	20		20	20
7	170	SAINBAYAR Jambaljamts	MGL	28, 30, 32, 34, 36	1				5
8	209	ALHAMMADI Yousif	UAE	29, 31, 33, 35	2				4
9	82	GANJKHANLOU Mohammad	IRI	3, 5, 27	17				3
10	147	LAO Long San	MAC	26	7				1
11	178	SIM Calvin Teck Kwang	SGP	25	12				1
12	197	PHONARJTHAN Patompob	THA		4				0
13	155	ROSLI Muhammad Nur Aiman	MAS		8				0
14	205	LI Wen Chao	TPE		10				0
15	51	WAHYUDI Nandra Eko	INA		11				0
16	64	SINGH Manjeet	IND		13				0
17	182	AL MOAKEE Tarek	SYR		9		20	-20	-20
18	1	KHALIFA Yahiaaldien	BRN		18		20	-20	-20


Leger	nd:						
-	Points lost	+	Points gained	No.	Number		

Correction from Sprints 18 to 25

Timing and Results provided by Tissot







Results

Thu 30 Aug 2018

Elapsed time: 12:01 Average Speed: 47.432km/h

Rank	Race Number	Name	NOC
1	94	HASHIMOTO Eiya	JPN
2	127	SHIN Dongin	KOR
3	119	ZAKHAROV Artyom	KAZ
4	82	GANJKHANLOU Mohammad	IRI
5	29	LEUNG Chun Wing	HKG
6	51	WAHYUDI Nandra Eko	INA
7	13	JIANG Zhihui	CHN
8	205	LI Wen Chao	TPE
9	155	ROSLI Muhammad Nur Aiman	MAS
10	209	ALHAMMADI Yousif	UAE
11	147	LAO Long San	MAC
12	216	KHALMURATOV Muradjan	UZB
13	178	SIM Calvin Teck Kwang	SGP
14	1	KHALIFA Yahiaaldien	BRN
15	197	PHONARJTHAN Patompob	THA
16	170	SAINBAYAR Jambaljamts	MGL
17	182	AL MOAKEE Tarek	SYR
18	64	SINGH Manjeet	IND





Jakarta International Velodrome



THU 30 AUG 2018



Results

Race distance: 100 laps (25km) with 10 sprints

Elapsed time: 29:23 Average Speed: 51.046km/h


Rank	Race	Name	NOC				Spri	int I	Nun	nbe	r			Finish	ı	Lap P	oints	Total
Rank	No.	Name	NOC	1	2	3	4	5	6	7	8	9	10	Order	+		Balance	Points
1	197	PHONARJTHAN Patompob	THA	5	5			1			2		4	3				17
2	13	JIANG Zhihui	CHN		2	1	1		1			5	6	2				16
3	94	HASHIMOTO Eiya	JPN		1	2	2		5	5				5				15
4	29	LEUNG Chun Wing	HKG			5	5			1		1	2	4				14
5	119	ZAKHAROV Artyom	KAZ	1		3	3	3	2					13				12
6	82	GANJKHANLOU Mohammad	IRI										10	1				10
7	209	ALHAMMADI Yousif	UAE								5	3		14				8
8	155	ROSLI Muhammad Nur Aiman	MAS								3	2		8				5
9	170	SAINBAYAR Jambaljamts	MGL					5						10				5
10	51	WAHYUDI Nandra Eko	INA		3						1			9				4
11	147	LAO Long San	MAC	2						2				12				4
12	216	KHALMURATOV Muradjan	UZB							3				6				3
13	127	SHIN Dongin	KOR						3					7				3
14	178	SIM Calvin Teck Kwang	SGP											11				0
15	205	LI Wen Chao	TPE					2						15		20	-20	-18
16	182	AL MOAKEE Tarek	SYR	3												20	-20	-40
	1	KHALIFA Yahiaaldien	BRN													20	-20	DNF
	64	SINGH Manjeet	IND													20	-20	DNF

No 209 ALHAMMADI Y (UAE)
Warning for deliberately riding on the blue band during the race

Legend:						
- Points lost	+	Points gained	DNF	Did Not Finish	No.	Number









Cycling Track







Medallists

Medal	Name	NOC
GOLD	PARK Sanghoon	KOR - Republic of Korea
SILVER	CHIKATANI Ryo	JPN - Japan
BRONZE	ZAKHAROV Artyom	KAZ - Kazakhstan









Cycling Track

Qualifying

Men's 4000m Individual Pursuit





Results

Race distance: 4000m

World Record	4:10.534 BOBRIDGE Jack	AUS	Sydney, NSW (AUS)	2 FEB 2011
Asian Record	4:19.939 ZAKHAROV Artyom	KAZ	Aguascalientes (MEX)	5 DEC 2013
Games Record	4:26.089 JANG Sun-Jae	KOR	Guangzhou (CHN)	14 NOV 2010

Rank	Race Number	Name	NOC	1000m	2000m 1000-2000	3000m 2000-3000	Time 3000-4000	Average Speed km/h	
1	126	PARK Sanghoon	KOR	1:09.101 (3)	2:12.689 (1)	3:15.821 (1)	4:19.672	55.455	AR
					1:03.588 (1)	1:03.132 (1)	1:03.851 (1)		
2	92	CHIKATANI Ryo	JPN	1:09.759 (7)	2:13.875 (3)	3:19.435 (2)	4:26.503	54.033	
					1:04.116 (3)	1:05.560 (2)	1:07.068 (2)		
3	119	ZAKHAROV Artyom	KAZ	1:09.151 (4)	2:13.191 (2)	3:19.818 (3)	4:29.919	53.349	
					1:04.040 (2)	1:06.627 (3)	1:10.101 (6)		
4	27	KO Siu Wai	HKG	1:11.271 (9)	2:16.959 (7)	3:24.469 (5)	4:33.863	52.581	
					1:05.688 (5)	1:07.510 (4)	1:09.394 (4)		
5	196	MANO Yuttana	THA	1:11.502 (10)	2:18.756 (10)	3:26.814 (8)	4:34.805	52.401	
					1:07.254 (9)	1:08.058 (5)	1:07.991 (3)		
6	205	LI Wen Chao	TPE	1:07.882 (1)	2:14.867 (4)	3:25.007 (6)	4:34.914	52.380	
					1:06.985 (8)	1:10.140 (9)	1:09.907 (5)		
7	47	van AERT Bernard Benyamin	INA	1:09.397 (6)	2:15.008 (5)	3:24.329 (4)	4:35.871	52.198	
					1:05.611 (4)	1:09.321 (7)	1:11.542 (9)		
8	156	MOHD ZARIFF Mohamad Nur Aiman	MAS	1:09.048 (2)	2:15.770 (6)	3:25.252 (7)	4:36.723	52.038	
					1:06.722 (7)	1:09.482 (8)	1:11.471 (8)		
9	169	TUULKHANGAI Tuguldur	MGL	1:10.731 (8)	2:19.063 (11)	3:29.549 (9)	4:40.463	51.344	
					1:08.332 (10)	1:10.486 (10)	1:10.914 (7)		
10	215	IZMAYLOV Andrey	UZB	1:13.125 (13)	2:22.512 (12)	3:30.708 (11)	4:43.155	50.856	
					1:09.387 (12)	1:08.196 (6)	1:12.447 (11)		
11	12	SHEN Pingan	CHN	1:09.311 (5)	2:18.497 (9)	3:30.995 (12)	4:43.363	50.818	
					1:09.186 (11)	1:12.498 (12)	1:12.368 (10)		
12	64	SINGH Manjeet	IND	1:12.020 (11)	2:18.442 (8)	3:30.193 (10)	4:43.714	50.755	
					1:06.422 (6)	1:11.751 (11)	1:13.521 (12)		
13	1	KHALIFA Yahiaaldien	BRN	1:12.555 (12)	2:25.486 (13)	3:43.314 (13)	5:03.289	47.479	
					1:12.931 (13)	1:17.828 (13)	1:19.975 (14)		
14	182	AL MOAKEE Tarek	SYR	1:13.192 (14)	2:26.176 (14)	3:48.621 (14)	5:04.425	47.302	
					1:12.984 (14)	1:22.445 (14)	1:15.804 (13)		

Qualification Rule:

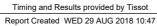
Fastest 2 riders race for Gold, and 3rd and 4th riders race for Bronze.

Legend:

Asian Record

SWISS WATCHES SINCE 1853







Cycling Track

Qualifying

Men's 4000m Individual Pursuit





Race Analysis

Heat 1

169 TU	ULKHANGAI	Tuguldur	· - MGL	182 AL MOAKEE Tarek - SYR				
Distance	Time	Rank	Lap Time	Distance	Time	Rank	Lap Time	
125m	13.933	9		125m	14.645	13		
250m	22.340	9	22.340	250m	23.374	13	23.374	
375m	30.415	9		375m	31.696	13		
500m	38.383	8	16.043	500m	39.882	13	16.508	
625m	46.356	8		625m	48.064	13		
750m	54.374	8	15.991	750m	56.299	14	16.417	
875m	1:02.525	8		875m	1:04.668	14		
1000m	1:10.731	8	16.357	1000m	1:13.192	14	16.893	
1125m	1:19.068	8		1125m	1:21.893	14		
1250m	1:27.447	8	16.716	1250m	1:30.719	14	17.527	
1375m	1:35.949	9		1375m	1:39.686	14		
1500m	1:44.568	9	17.121	1500m	1:48.785	14	18.066	
1625m	1:53.153	9		1625m	1:58.049	14		
1750m	2:01.744	10	17.176	1750m	2:07.354	14	18.569	
1875m	2:10.407	11		1875m	2:16.723	14		
2000m	2:19.063	11	17.319	2000m	2:26.176	14	18.822	
2125m	2:27.739	11		2125m	2:35.679	14		
2250m	2:36.404	11	17.341	2250m	2:45.330	14	19.154	
2375m	2:45.167	10		2375m	2:58.934	14		
2500m	2:53.899	10	17.495	2500m	3:09.870	14	24.540	
2625m	3:02.733	10		2625m	3:19.866	14		
2750m	3:11.659	9	17.760	2750m	3:29.504	14	19.634	
2875m	3:20.605	9		2875m	3:39.046	14		
3000m	3:29.549	9	17.890	3000m	3:48.621	14	19.117	
3125m	3:38.477	9		3125m	3:58.309	14		
3250m	3:47.343	9	17.794	3250m	4:08.054	14	19.433	
3375m	3:56.159	9		3375m	4:17.550	14		
3500m	4:05.019	9	17.676	3500m	4:26.913	14	18.859	
3625m	4:13.915	9		3625m	4:36.258	14		
3750m	4:22.840	9	17.821	3750m	4:45.675	14	18.762	
3875m	4:31.724	9		3875m	4:55.020	14		
4000m	4:40.463	9	17.623	4000m	5:04.425	14	18.750	







Cycling Track

Men's 4000m Individual Pursuit





Race Analysis

Heat 2

Tical 2	196 MANO Yu	ttana - TH	Α	1 K	HALIFA Yahia	aaldien - E	BRN
Distance	Time	Rank	Lap Time	Distance	Time	Rank	Lap Time
125m	14.070	12		125m	15.464	14	
250m	22.675	12	22.675	250m	24.253	14	24.253
375m	30.805	11		375m	32.368	14	
500m	38.809	10	16.134	500m	40.284	14	16.031
625m	46.858	9		625m	48.139	14	
750m	54.998	9	16.189	750m	56.127	13	15.843
875m	1:03.217	10		875m	1:04.249	12	
1000m	1:11.502	10	16.504	1000m	1:12.555	12	16.428
1125m	1:19.808	10		1125m	1:21.108	12	
1250m	1:28.165	10	16.663	1250m	1:29.804	12	17.249
1375m	1:36.573	10		1375m	1:38.695	12	
1500m	1:45.012	10	16.847	1500m	1:47.727	12	17.923
1625m	1:53.427	11		1625m	1:56.966	13	
1750m	2:01.872	11	16.860	1750m	2:06.332	13	18.605
1875m	2:10.296	10		1875m	2:15.864	13	
2000m	2:18.756	10	16.884	2000m	2:25.486	13	19.154
2125m	2:27.173	9		2125m	2:35.214	13	
2250m	2:35.565	8	16.809	2250m	2:44.958	13	19.472
2375m	2:43.985	8		2375m	2:54.594	13	
2500m	2:52.414	8	16.849	2500m	3:04.268	13	19.310
2625m	3:00.986	8		2625m	3:13.928	13	
2750m	3:09.595	8	17.181	2750m	3:23.678	13	19.410
2875m	3:18.207	8		2875m	3:33.460	13	
3000m	3:26.814	8	17.219	3000m	3:43.314	13	19.636
3125m	3:35.375	8		3125m	3:53.211	13	
3250m	3:43.899	8	17.085	3250m	4:03.209	13	19.895
3375m	3:52.387	8		3375m	4:13.277	13	
3500m	4:00.894	7	16.995	3500m	4:23.319	13	20.110
3625m	4:09.386	7		3625m	4:33.346	13	
3750m	4:17.889	7	16.995	3750m	4:43.433	13	20.114
3875m	4:26.322	6		3875m	4:53.399	13	
4000m	4:34.805	5	16.916	4000m	5:03.289	13	19.856





Cycling Track

Qualifying

Men's 4000m Individual Pursuit





Race Analysis

Heat 3

47 van <i>l</i>	AERT Bernar	d Benyam	in - INA		12 SHEN Ping	gan - CHN	
Distance	Time	Rank	Lap Time	Distance	Time	Rank	Lap Time
125m	13.207	3		125m	13.590	5	
250m	21.323	3	21.323	250m	21.728	4	21.728
375m	29.193	3		375m	29.454	4	
500m	37.083	2	15.760	500m	37.238	4	15.510
625m	45.062	2		625m	45.138	4	
750m	53.114	4	16.031	750m	53.076	3	15.838
875m	1:01.236	6		875m	1:01.126	3	
1000m	1:09.397	6	16.283	1000m	1:09.311	5	16.235
1125m	1:17.510	5		1125m	1:17.638	6	
1250m	1:25.612	5	16.215	1250m	1:26.091	7	16.780
1375m	1:33.747	6		1375m	1:34.620	7	
1500m	1:41.889	6	16.277	1500m	1:43.257	7	17.166
1625m	1:50.106	5		1625m	1:51.993	7	
1750m	1:58.356	5	16.467	1750m	2:00.803	8	17.546
1875m	2:06.667	5		1875m	2:09.614	8	
2000m	2:15.008	5	16.652	2000m	2:18.497	9	17.694
2125m	2:23.471	4		2125m	2:27.387	10	
2250m	2:32.015	4	17.007	2250m	2:36.348	10	17.851
2375m	2:40.600	4		2375m	2:45.360	11	
2500m	2:49.265	4	17.250	2500m	2:54.405	11	18.057
2625m	2:57.975	4		2625m	3:03.512	11	
2750m	3:06.742	4	17.477	2750m	3:12.613	11	18.208
2875m	3:15.516	4		2875m	3:21.774	11	
3000m	3:24.329	4	17.587	3000m	3:30.995	12	18.382
3125m	3:33.214	5		3125m	3:40.078	12	
3250m	3:42.066	5	17.737	3250m	3:48.996	12	18.001
3375m	3:51.009	5		3375m	3:57.922	11	
3500m	3:59.933	6	17.867	3500m	4:06.897	11	17.901
3625m	4:08.836	6		3625m	4:15.937	11	
3750m	4:17.787	6	17.854	3750m	4:24.996	11	18.099
3875m	4:26.787	7		3875m	4:34.117	11	
4000m	4:35.871	7	18.084	4000m	4:43.363	11	18.367





Page 3/7



Cycling Track

Qualifying

Men's 4000m Individual Pursuit





Race Analysis

Heat 4

neal 4	27 KO Siu V	Vai - HKG			64 SINGH Ma	njeet - IND	
Distance	Time	Rank	Lap Time	Distance	Time	Rank	Lap Time
125m	13.999	11		125m	13.915	8	
250m	22.543	11	22.543	250m	22.450	10	22.450
375m	30.800	10		375m	30.826	12	
500m	39.009	11	16.466	500m	39.124	12	16.674
625m	47.066	10		625m	47.377	12	
750m	55.131	10	16.122	750m	55.700	11	16.576
875m	1:03.178	9		875m	1:03.888	11	
1000m	1:11.271	9	16.140	1000m	1:12.020	11	16.320
1125m	1:19.405	9		1125m	1:20.232	11	
1250m	1:27.596	9	16.325	1250m	1:28.456	11	16.436
1375m	1:35.764	8		1375m	1:36.763	11	
1500m	1:43.969	8	16.373	1500m	1:45.058	11	16.602
1625m	1:52.184	8		1625m	1:53.352	10	
1750m	2:00.439	7	16.470	1750m	2:01.690	9	16.632
1875m	2:08.677	7		1875m	2:10.046	9	
2000m	2:16.959	7	16.520	2000m	2:18.442	8	16.752
2125m	2:25.262	7		2125m	2:26.958	8	
2250m	2:33.591	7	16.632	2250m	2:35.622	9	17.180
2375m	2:41.938	7		2375m	2:44.485	9	
2500m	2:50.331	7	16.740	2500m	2:53.464	9	17.842
2625m	2:58.750	6		2625m	3:02.538	9	
2750m	3:07.213	5	16.882	2750m	3:11.691	10	18.227
2875m	3:15.790	5		2875m	3:20.897	10	
3000m	3:24.469	5	17.256	3000m	3:30.193	10	18.502
3125m	3:33.186	4		3125m	3:39.433	10	
3250m	3:41.911	4	17.442	3250m	3:48.690	11	18.497
3375m	3:50.671	4		3375m	3:57.937	12	
3500m	3:59.444	4	17.533	3500m	4:07.234	12	18.544
3625m	4:08.140	4		3625m	4:16.566	12	
3750m	4:16.744	4	17.300	3750m	4:25.834	12	18.600
3875m	4:25.303	4		3875m	4:34.672	12	
4000m	4:33.863	4	17.119	4000m	4:43.714	12	17.880







Cycling Track

Qualifying

Men's 4000m Individual Pursuit





Race Analysis

Heat 5

Heat 5	6 PARK Sang	whoon 1/1	AD.		205 LI Wen C	has TDE	
Distance	o PARK Sanç Time	Rank	Lap Time	Distance	Time	Rank	Lap Time
125m	13.013	2	Lup IIIIe	125m	12.832	1	Lup IIIIe
250m	21.084	2	21.084	250m	20.871	1	20.871
375m	29.128	2		375m	28.514	1	_0.0
500m	37.200	3	16.116	500m	36.114	1	15.243
625m	45.265	5	10.110	625m	43.801	1	10.210
750m	53.295	6	16.095	750m	51.659	1	15.545
875m	1:01.213	4	. 0.000	875m	59.687	1	.0.0.0
1000m	1:09.101	3	15.806	1000m	1:07.882	1	16.223
1125m	1:17.031	2	10.000	1125m	1:16.106	1	10.220
1250m	1:24.948	2	15.847	1250m	1:24.433	1	16.551
1375m	1:32.927	2	10.017	1375m	1:32.726	1	10.001
1500m	1:40.905	2	15.957	1500m	1:41.075	3	16.642
1625m	1:48.869	1		1625m	1:49.434	3	
1750m	1:56.812	1	15.907	1750m	1:57.810	4	16.735
1875m	2:04.744	1		1875m	2:06.268	4	
2000m	2:12.689	1	15.877	2000m	2:14.867	4	17.057
2125m	2:20.621	1		2125m	2:23.476	5	
2250m	2:28.523	1	15.834	2250m	2:32.142	5	17.275
2375m	2:36.444	1		2375m	2:40.719	5	
2500m	2:44.328	1	15.805	2500m	2:49.436	5	17.294
2625m	2:52.192	1		2625m	2:58.464	5	
2750m	3:00.041	1	15.713	2750m	3:07.323	6	17.887
2875m	3:07.878	1		2875m	3:16.247	6	
3000m	3:15.821	1	15.780	3000m	3:25.007	6	17.684
3125m	3:23.665	1		3125m	3:33.640	6	
3250m	3:31.526	1	15.705	3250m	3:42.344	6	17.337
3375m	3:39.455	1		3375m	3:51.056	6	
3500m	3:47.436	1	15.910	3500m	3:59.834	5	17.490
3625m	3:55.425	1		3625m	4:08.678	5	
3750m	4:03.441	1	16.005	3750m	4:17.512	5	17.678
3875m	4:11.532	1		3875m	4:26.171	5	
4000m	4:19.672	1	16.231	4000m	4:34.914	6	17.402







Cycling Track

Men's 4000m Individual Pursuit





Race Analysis

Heat 6

119	ZAKHAROV	Artyom -	KAZ	156 MOHD ZARIFF Mohamad Nur Aiman - MAS				
Distance	Time	R ank	Lap Time	Distance	Time	Rank	Lap Time	
125m	13.601	6		125m	13.830	7		
250m	21.908	6	21.908	250m	22.067	7	22.067	
375m	29.766	5		375m	29.786	6		
500m	37.536	6	15.628	500m	37.411	5	15.344	
625m	45.380	6		625m	45.086	3		
750m	53.282	5	15.746	750m	52.961	2	15.550	
875m	1:01.235	5		875m	1:00.967	2		
1000m	1:09.151	4	15.869	1000m	1:09.048	2	16.087	
1125m	1:17.059	3		1125m	1:17.172	4		
1250m	1:24.991	3	15.840	1250m	1:25.364	4	16.316	
1375m	1:32.927	2		1375m	1:33.592	4		
1500m	1:40.897	1	15.906	1500m	1:41.885	5	16.521	
1625m	1:48.902	2		1625m	1:50.274	6		
1750m	1:56.971	2	16.074	1750m	1:58.757	6	16.872	
1875m	2:05.050	2		1875m	2:07.250	6		
2000m	2:13.191	2	16.220	2000m	2:15.770	6	17.013	
2125m	2:21.377	2		2125m	2:24.329	6		
2250m	2:29.592	2	16.401	2250m	2:32.910	6	17.140	
2375m	2:37.829	2		2375m	2:41.525	6		
2500m	2:46.121	2	16.529	2500m	2:50.193	6	17.283	
2625m	2:54.460	2		2625m	2:58.907	7		
2750m	3:02.864	2	16.743	2750m	3:07.632	7	17.439	
2875m	3:11.282	3		2875m	3:16.404	7		
3000m	3:19.818	3	16.954	3000m	3:25.252	7	17.620	
3125m	3:28.395	3		3125m	3:34.122	7		
3250m	3:37.065	3	17.247	3250m	3:43.056	7	17.804	
3375m	3:45.786	3		3375m	3:52.001	7		
3500m	3:54.567	3	17.502	3500m	4:00.954	8	17.898	
3625m	4:03.329	3		3625m	4:09.896	8		
3750m	4:12.165	3	17.598	3750m	4:18.849	8	17.895	
3875m	4:20.996	3		3875m	4:27.801	8		
4000m	4:29.919	3	17.754	4000m	4:36.723	8	17.874	





Page 6/7



Cycling Track

Men's 4000m Individual Pursuit





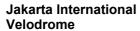
Race Analysis

Heat 7

Tieat 7	92 CHIKATAN	I Ryo - JP	N	215	5 IZMAYLOV	Andrey - L	JZB
Distance	Time	<u> Ŕank</u>	Lap Time	Distance	Time	Rank	Lap Time
125m	13.955	10		125m	13.283	4	
250m	22.290	8	22.290	250m	21.773	5	21.773
375m	30.264	8		375m	30.132	7	
500m	38.159	7	15.869	500m	38.614	9	16.841
625m	46.094	7		625m	47.211	11	
750m	53.959	7	15.800	750m	55.843	12	17.229
875m	1:01.855	7		875m	1:04.470	13	
1000m	1:09.759	7	15.800	1000m	1:13.125	13	17.282
1125m	1:17.694	7		1125m	1:21.777	13	
1250m	1:25.631	6	15.872	1250m	1:30.401	13	17.276
1375m	1:33.604	5		1375m	1:39.061	13	
1500m	1:41.591	4	15.960	1500m	1:47.769	13	17.368
1625m	1:49.595	4		1625m	1:56.525	12	
1750m	1:57.620	3	16.029	1750m	2:05.328	12	17.559
1875m	2:05.654	3		1875m	2:14.153	12	
2000m	2:13.875	3	16.255	2000m	2:22.512	12	17.184
2125m	2:22.016	3		2125m	2:30.767	12	
2250m	2:30.127	3	16.252	2250m	2:39.136	12	16.624
2375m	2:38.286	3		2375m	2:47.630	12	
2500m	2:46.451	3	16.324	2500m	2:56.105	12	16.969
2625m	2:54.661	3		2625m	3:04.652	12	
2750m	3:02.907	3	16.456	2750m	3:13.298	12	17.193
2875m	3:11.153	2		2875m	3:21.993	12	
3000m	3:19.435	2	16.528	3000m	3:30.708	11	17.410
3125m	3:27.684	2		3125m	3:39.451	11	
3250m	3:35.909	2	16.474	3250m	3:48.258	10	17.550
3375m	3:44.177	2		3375m	3:57.138	10	
3500m	3:52.510	2	16.601	3500m	4:06.122	10	17.864
3625m	4:00.919	2		3625m	4:15.225	10	
3750m	4:09.419	2	16.909	3750m	4:24.472	10	18.350
3875m	4:17.904	2		3875m	4:33.801	10	
4000m	4:26.503	2	17.084	4000m	4:43.155	10	18.683









Cycling Track

Men's 4000m Individual Pursuit

Results and Final Classification





Results and Final Classification

Race distance: 4000m

World Record	4:10.534 BOBRIDGE Jack	AUS Sydney, NSW (AUS)	2 FEB 2011
Asian Record	4:19.672 PARK Sanghoon	KOR Jakarta (INA)	29 AUG 2018
Games Record	4:19.672 PARK Sanghoon	KOR Jakarta (INA)	29 AUG 2018

	Rank	Race Number	Name	NOC	1000m	2000m 1000-2000	3000m 2000-3000	Time 3000-4000	Average Speed km/h
GOLD	1	126	PARK Sanghoon	KOR	1:07.228 (1)	2:09.445 (1)	3:12.544 (1)		
						1:02.217 (1)	1:03.099 (1)		
SILVER	2	92	CHIKATANI Ryo	JPN	1:08.448 (2)	2:13.234 (2)	3:21.183 (2)	OVL	
						1:04.786 (2)	1:07.949 (2)		
BRONZE	3	119	ZAKHAROV Artyom	KAZ	1:09.480 (1)	2:13.125 (1)	3:18.867 (1)		
						1:03.645 (1)	1:05.742 (1)		
	4	27	KO Siu Wai	HKG	1:09.948 (2)	2:15.898 (2)	3:27.451 (2)	OVL	
						1:05.950 (2)	1:11.553 (2)		
	5	196	MANO Yuttana	THA					
	6	205	LI Wen Chao	TPE					
	7	47	van AERT Bernard Benyamin	INA					
	8	156	MOHD ZARIFF Mohamad Nur Aiman	MAS					
	9	169	TUULKHANGAI Tuguldur	MGL					
-	10	215	IZMAYLOV Andrey	UZB					
	11	12	SHEN Pingan	CHN					
	12	64	SINGH Manjeet	IND					
	13	1	KHALIFA Yahiaaldien	BRN					
	14	182	AL MOAKEE Tarek	SYR					

Legend:

OVL Overlapped







Cycling Track

Finals

Men's 4000m Individual Pursuit





Race Analysis

GOLD

GOLD 12	6 PARK Sang	nhoon - K	OR	92 CHIKATANI Ryo - JPN				
Distance	Time	Rank	Lap Time	Distance	Time	Rank	Lap Time	
125m	12.815	1	•	125m	OVL	2	•	
250m	20.735	1	20.735	250m	OVL	2	21.580	
375m	28.575	1		375m	OVL	2		
500m	36.386	1	15.651	500m	OVL	2	15.518	
625m	44.172	1		625m	OVL	2		
750m	51.878	1	15.492	750m	OVL	2	15.618	
875m	59.537	1		875m	OVL	2		
1000m	1:07.228	1	15.350	1000m	OVL	2	15.732	
1125m	1:14.948	1		1125m	OVL	2		
1250m	1:22.693	1	15.465	1250m	OVL	2	15.816	
1375m	1:30.450	1		1375m	OVL	2		
1500m	1:38.207	1	15.514	1500m	OVL	2	16.113	
1625m	1:45.983	1		1625m	OVL	2		
1750m	1:53.776	1	15.569	1750m	OVL	2	16.311	
1875m	2:01.604	1		1875m	OVL	2		
2000m	2:09.445	1	15.669	2000m	OVL	2	16.546	
2125m	2:17.271	1		2125m	OVL	2		
2250m	2:25.115	1	15.670	2250m	OVL	2	16.778	
2375m	2:32.966	1		2375m	OVL	2		
2500m	2:40.806	1	15.691	2500m	OVL	2	16.821	
2625m	2:48.678	1		2625m	OVL	2		
2750m	2:56.616	1	15.810	2750m	OVL	2	16.931	
2875m	3:04.579	1		2875m	OVL	2		
3000m	3:12.544	1	15.928	3000m	OVL	2	17.419	
3125m	3:21.212	1		3125m	OVL			
3250m	3:33.503	1	20.959	3250m	OVL			
3375m				3375m	OVL			
3500m				3500m	OVL			
3625m				3625m	OVL			
3750m				3750m	OVL			
3875m				3875m	OVL			
4000m				4000m	OVL			





Cycling Track

Finals

Men's 4000m Individual Pursuit





Race Analysis

BRONZE


119	ZAKHAROV	Artyom -	KAZ	27 KO Siu Wai - HKG				
Distance	Time	Rank	Lap Time	Distance	Time	Rank	Lap Time	
125m	13.225	1		125m	OVL	2		
250m	21.484	1	21.484	250m	OVL	2	22.081	
375m	29.438	1		375m	OVL	2		
500m	37.429	1	15.945	500m	OVL	2	16.025	
625m	45.449	1		625m	OVL	2		
750m	53.476	1	16.047	750m	OVL	2	15.963	
875m	1:01.482	1		875m	OVL	2		
1000m	1:09.480	1	16.004	1000m	OVL	2	15.879	
1125m	1:17.407	1		1125m	OVL	2		
1250m	1:25.349	1	15.869	1250m	OVL	2	15.996	
1375m	1:33.281	1		1375m	OVL	2		
1500m	1:41.222	1	15.873	1500m	OVL	2	16.338	
1625m	1:49.160	1		1625m	OVL	2		
1750m	1:57.130	1	15.908	1750m	OVL	2	16.667	
1875m	2:05.119	1		1875m	OVL	2		
2000m	2:13.125	1	15.995	2000m	OVL	2	16.949	
2125m	2:21.203	1		2125m	OVL	2		
2250m	2:29.318	1	16.193	2250m	OVL	2	17.448	
2375m	2:37.455	1		2375m	OVL	2		
2500m	2:45.654	1	16.336	2500m	OVL	2	17.772	
2625m	2:53.872	1		2625m	OVL	2		
2750m	3:02.186	1	16.532	2750m	OVL	2	17.967	
2875m	3:10.518	1		2875m	OVL	2		
3000m	3:18.867	1	16.681	3000m	OVL	2	18.366	
3125m	3:27.410	1		3125m	OVL			
3250m				3250m	OVL			
3375m				3375m	OVL			
3500m				3500m	OVL			
3625m				3625m	OVL			
3750m				3750m	OVL			
3875m				3875m	OVL			
4000m				4000m	OVL			

Legend:

OVL Overlapped















Medallists

Medal	Name	NOC
GOLD	AWANG Mohd Azizulhasni	MAS - Malaysia
SILVER	FUKAYA Tomohiro	JPN - Japan
BRONZE	IM Chaebin	KOR - Republic of Korea







CTRMSPRINT-----

THU 30 AUG 2018



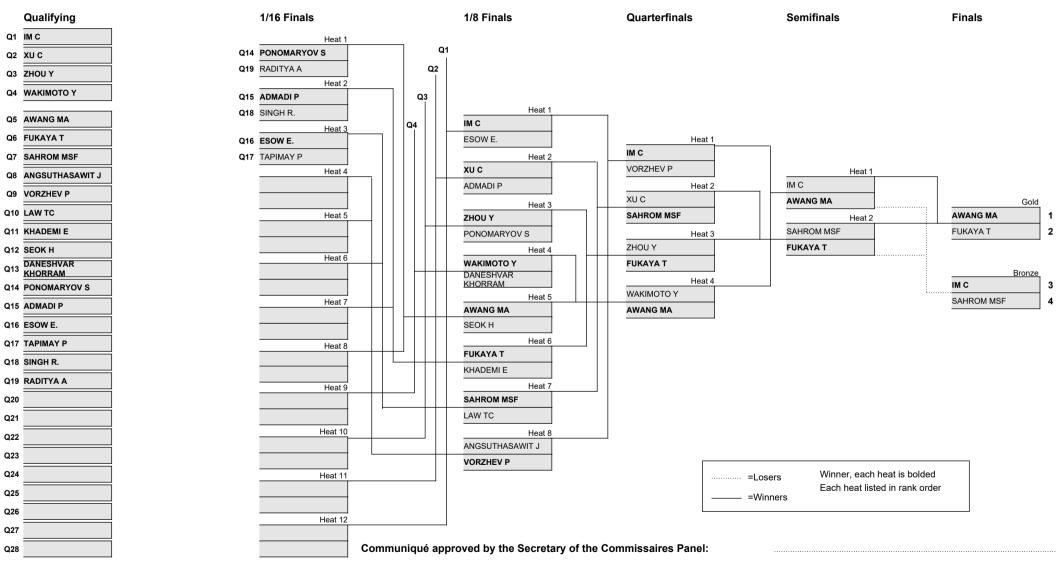
Men's Sprint

Semifinals



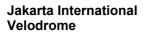


Results Bracket





----- 75E 1.0











Results

Race distance: 200m flying start (3.5 laps)

World Record	9.347 PERVIS Francois	FRA	Aguascalientes (MEX)	6 DEC 2013
Asian Record	9.702 NAKAGAWA Seiichiro	JPN	Aguascalientes (MEX)	19 JAN 2013
Games Record	9.942 NAKAGAWA Seiichiro	JPN	Incheon (KOR)	22 SEP 2014

1 121 IM Chaebin KOR 4.878 (1) 8.885 72.985 GR	Rank	Race Number	Name	NOC	100m	Time 100-200	Average Speed km/h	
3 11 ZHOU Yu	1	121	IM Chaebin	KOR	4.878 (1)		72.985 G	SR
Solid (4) Solid (5) Solid (6) Solid (7) Soli	2	9	XU Chao	CHN	4.909 (3)		72.786	
Solition Solition	3	11	ZHOU Yu	CHN	4.901 (2)		72.427	
S.108 (8) S.10	4	99	WAKIMOTO Yuta	JPN	4.946 (5)		72.267	
S.098 (5) T. 157 SAHROM Muhammad Shah Firdaus MAS	5	159	AWANG Mohd Azizulhasni	MAS	4.938 (4)		71.670	
S.106 (6) S.106 (6) S.106 (6) S.106 (6) S.106 (6) S.107 (7) S.100 (8) S.100 (8) S.100 (10) S.100	6	93	FUKAYA Tomohiro	JPN	4.954 (7)		71.628	
S.107 (7) S.107 (9) S.108 (9) S.108 (9) S.108 (9) S.108 (9) S.108 (9) S.200 (10) S.20	7	157	SAHROM Muhammad Shah Firdaus	MAS	4.947 (6)		71.620	
Substitute	8	194	ANGSUTHASAWIT Jai	THA	5.071 (11)		70.741	
S.200 (10) 11 85 KHADEMI Ehsan IRI 10.251 70.237 12 131 SEOK Hyeyun KOR 5.055 (10) 10.297 69.923 5.242 (13)	9	110	VORZHEV Pavel	KAZ	5.020 (8)		70.727	
11 85 KHADEMI Ehsan IRI 10.251 70.237 12 131 SEOK Hyeyun KOR 5.055 (10) 10.297 69.923 5.242 (13) 5.242 (13) 5.242 (13) 13 86 DANESHVAR KHORRAM Mohammad IRI 5.081 (12) 10.306 69.862 5.225 (12) 14 112 PONOMARYOV Sergey KAZ 5.116 (14) 10.335 69.666 5.219 (11) 15 52 ADMADI Puguh INA 5.084 (13) 10.338 69.646 5.254 (14) 16 68 ESOW Esow IND 5.141 (15) 10.438 68.979 5.297 (15) 17 189 TAPIMAY Pongthep THA 5.158 (16) 10.490 68.637 5.332 (16) 18 63 SINGH Ranjit IND 5.254 (17) 10.639 67.676 5.385 (17) 19 48 RADITYA Ahmad INA 5.397 (18) 10.977 65.592	10	28	LAW Tsz Chun	HKG	5.048 (9)		70.258	
13 86 DANESHVAR KHORRAM Mohammad IRI	11	85	KHADEMI Ehsan	IRI			70.237	
13 86 DANESHVAR KHORRAM Mohammad IRI 5.081 (12) 10.306 5.225 (12) 69.862 5.225 (12) 14 112 PONOMARYOV Sergey KAZ 5.116 (14) 10.335 69.666 5.219 (11) 15 52 ADMADI Puguh INA 5.084 (13) 10.338 69.646 5.254 (14) 16 68 ESOW Esow IND 5.141 (15) 10.438 68.979 5.297 (15) 17 189 TAPIMAY Pongthep THA 5.158 (16) 10.490 68.637 5.332 (16) 18 63 SINGH Ranjit IND 5.254 (17) 10.639 67.676 5.385 (17) 19 48 RADITYA Ahmad INA 5.397 (18) 10.977 65.592	12	131	SEOK Hyeyun	KOR	5.055 (10)		69.923	
15 52 ADMADI Puguh INA 5.084 (13) 10.338 69.646 16 68 ESOW Esow IND 5.141 (15) 10.438 68.979 17 189 TAPIMAY Pongthep THA 5.158 (16) 10.490 68.637 18 63 SINGH Ranjit IND 5.254 (17) 10.639 67.676 5.385 (17) 19 48 RADITYA Ahmad INA 5.397 (18) 10.977 65.592	13	86	DANESHVAR KHORRAM Mohammad	IRI	5.081 (12)	10.306	69.862	
5.254 (14) 16 68 ESOW Esow IND 5.141 (15) 10.438 (68.979) 17 189 TAPIMAY Pongthep THA 5.158 (16) 10.490 (68.637) 18 63 SINGH Ranjit IND 5.254 (17) 10.639 (67.676) 19 48 RADITYA Ahmad INA 5.397 (18) 10.977 (65.592)	14	112	PONOMARYOV Sergey	KAZ	5.116 (14)		69.666	
5.297 (15) 17 189 TAPIMAY Pongthep THA 5.158 (16) 10.490 68.637 18 63 SINGH Ranjit IND 5.254 (17) 10.639 67.676 19 48 RADITYA Ahmad INA 5.397 (18) 10.977 65.592	15	52	ADMADI Puguh	INA	5.084 (13)		69.646	
17 189 TAPIMAY Pongthep THA 5.158 (16) 10.490 5.332 (16) 18 63 SINGH Ranjit IND 5.254 (17) 10.639 5.385 (17) 19 48 RADITYA Ahmad INA 5.397 (18) 10.977 65.592	16	68	ESOW Esow	IND	5.141 (15)	10.438	68.979	
18 63 SINGH Ranjit IND 5.254 (17) 10.639 (67.676 5.385 (17) 19 48 RADITYA Ahmad INA 5.397 (18) 10.977 (65.592)	17	189	TAPIMAY Pongthep	THA	5.158 (16)	10.490	68.637	
19 48 RADITYA Ahmad INA 5.397 (18) 10.977 65.592	18	63	SINGH Ranjit	IND	5.254 (17)	10.639	67.676	
	19	48	RADITYA Ahmad	INA	5.397 (18)		65.592	

Qualification Rule:

Top 13 riders qualify for 1/8 Finals. 14th to 19th places qualify for 1/16 Finals.

Legend:

GR Games Record

Timing and Results provided by Tissot











Results

Race distance: 3 laps

	Rank	Race Number	Name	NOC	
				200m Time:	11.077
leat 1				Average Speed km/h:	65.000
	1	112	PONOMARYOV Sergey	KAZ	Winner
	2	48	RADITYA Ahmad	INA	+0.794
				200m Time:	10.981
leat 2				Average Speed km/h:	65.568
	1	52	ADMADI Puguh	INA	Winner
	2	63	SINGH Ranjit	IND	+0.008
				200m Time:	10.627
Heat 3				Average Speed km/h:	67.752
	1	68	ESOW Esow	IND	Winner
	2	189	TAPIMAY Pongthep	THA	+0.144

Qualification Rule:

The winner of each heat qualifies to the 1/8 Finals.

Note:

The average speed is taken over the last 200m.











Results

Race distance: 3 laps

	Rank	Race Number	Name	NOC	
				200m Time:	11.212
Heat 1				Average Speed km/h:	64.217
	1	121	IM Chaebin	KOR	Winner
	2	68	ESOW Esow	IND	+0.434
				200m Time:	10.350
Heat 2				Average Speed km/h:	69.565
	1		XU Chao	CHN	Winner
	2	52	ADMADI Puguh	INA	+0.081
				200m Time:	10.470
Heat 3				Average Speed km/h:	68.768
	1	11	ZHOU Yu	CHN	Winner
	2	112	PONOMARYOV Sergey	KAZ	+0.043
				200m Time:	10.531
Heat 4				Average Speed km/h:	68.370
	1	99	WAKIMOTO Yuta	JPN	Winner
	2	86	DANESHVAR KHORRAM Mohammad	IRI	+0.272
				200m Time:	10.253
Heat 5				Average Speed km/h:	70.223
	1	159		MAS	Winner
	2	131	SEOK Hyeyun	KOR	+0.458
				200m Time:	10.250
Heat 6				Average Speed km/h:	70.244
	1	93	FUKAYA Tomohiro	JPN	Winner
	2	85	KHADEMI Ehsan	IRI	+0.225
				200m Time:	10.536
Heat 7				Average Speed km/h:	68.337
	1	157	SAHROM Muhammad Shah Firdaus	MAS	Winner
	2	28	LAW Tsz Chun	HKG	+0.362
U4 0				200m Time:	10.638
Heat 8				Average Speed km/h:	67.682
	1	110	VORZHEV Pavel	KAZ	Winner
	2	194	ANGSUTHASAWIT Jai	THA	+0.015

The winner of each heat qualifies to the Quarterfinals.

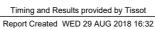
Note:

The average speed is taken over the last 200m.





Page 1/1



IIIITISSOT

SWISS WATCHES SINCE 1853











Results

Race distance: 3 laps

	Rank	Race Number	Name	NOC	1st Race	2nd Race	Decider
Heat 1				200m Time: Average Speed km/h:	10.317 69.788	10.336 69.659	
пеас і				Average Speed kill/II.	09.700	09.009	
	1	121	IM Chaebin	KOR	Winner	Winner	
	2	110	VORZHEV Pavel	KAZ	+0.160	+0.084	
				200m Time:	10.269	10.617	10.432
Heat 2				Average Speed km/h:	70.114	67.816	69.018
	1	157	SAHROM Muhammad Shah Firdaus	MAS	+0.009	Winner	Winner
	2	9	XU Chao	CHN	Winner	+0.004	+0.085
				200m Time:	10.524	10.337	
Heat 3				Average Speed km/h:	68.415	69.653	
	1	93	FUKAYA Tomohiro	JPN	Winner	Winner	
	2	11	ZHOU Yu	CHN	+0.039	+0.061	
				200m Time:	10.237	10.515	
Heat 4				Average Speed km/h:	70.333	68.474	
	1	159	AWANG Mohd Azizulhasni	MAS	Winner	Winner	
	2	99	WAKIMOTO Yuta	JPN	+0.018	+0.358	

Qualification Rule:

The winner of each heat qualifies to the Semifinals.

No 159 AWANG MA (MAS) Warning for incorrect behaviour







Jakarta International Velodrome

THU 30 AUG 2018





Results

Race distance: 3 laps

	Rank	Race Number	Name	NOC	1st Race	2nd Race	Decider
				200m Time:	10.200	10.277	
Heat 1				Average Speed km/h:	70.588	70.059	
	1	159	AWANG Mohd Azizulhasni	MAS	Winner	Winner	
	2	121	IM Chaebin	KOR	+0.041	+0.086	
				200m Time:	10.326	10.096	
Heat 2				Average Speed km/h:	69.727	71.315	
	1	93	FUKAYA Tomohiro	JPN	Winner	Winner	
	2	157	SAHROM Muhammad Shah Firdaus	MAS	+0.029	+0.022	

Qualification Rule:

The winners race for the gold and silver medals. The losers race for the bronze medal.

No 93 FUKAYA T (JPN)
Warning for not holding his/her line during the final sprint







Cycling Track

Men's Sprint





Results and Final Classification

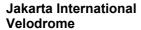
Race distance: 3 laps

Results and Final Classification

	Rank Race Name Number		NOC	1st Race	2nd Race	Decider	
				200m Time:	40.404	40.004	
Final For Gold				Average Speed km/h:	10.401 69.224	10.204 70.561	
GOLD	1	159	AWANG Mohd Azizulhasni	MAS	Winner	Winner	
SILVER	2	93	FUKAYA Tomohiro	JPN	+0.186	+0.090	
				200m Time:	10.408	10.265	10.559
Final For Bronze				Average Speed km/h:	69.178	70.141	68.188
BRONZE	3	121	IM Chaebin	KOR	Winner	+0.127	Winner
	4 157 SAHROM Muhammad Shah Firdaus		SAHROM Muhammad Shah Firdaus	MAS	+0.291	Winner	+0.017
Did not qualify for	r semifina	Is		200m Time: Average Speed km/h:			
	5	9	XU Chao	CHN			
	6	11	ZHOU Yu	CHN			
	7	99	WAKIMOTO Yuta	JPN			
	8	110	VORZHEV Pavel	KAZ			
				200m Time:			
Did not qualify for	r 1/4 finals	S		Average Speed km/h:			
	9	194	ANGSUTHASAWIT Jai	THA			
	10	28	LAW Tsz Chun	HKG			
	11	85	KHADEMI Ehsan	IRI			
	12	131	SEOK Hyeyun	KOR			
	13	86	DANESHVAR KHORRAM Mohammad	IRI			
	14	112	PONOMARYOV Sergey	KAZ			
	15	52	ADMADI Puguh	INA			
	16	68	ESOW Esow	IND			
Did not qualify for	r 1/8 finals	:		200m Time: Average Speed km/h:			
	17	189	TAPIMAY Pongthep	THA			
	17	63	SINGH Ranjit	IND			
	19	48	RADITYA Ahmad	INA			
	19	40	NADITTA Allillau	IINA			









FRI 31 AUG 2018









Medallists

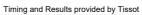
Medal	NOC	Name
GOLD	HKG - Hong Kong, China	CHEUNG King Lok LEUNG Chun Wing
SILVER	KOR - Republic of Korea	PARK Sanghoon KIM Okcheol
BRONZE	JPN - Japan	HASHIMOTO Eiya IMAMURA Shunsuke

Note:

All riders who competed for a team in any phase are listed.











FRI 31 AUG 2018





Results

Race distance: 160 laps (40km) with 16 sprints

Elapsed time: 44:15 Average Speed: 54.229km/h

	Race	N	Sprint Number													L	ар Р	oints	Finish	D.:			
Rank	Number	Name	1	2	3	4	5	6	7		9	10		12	13	14	15	16	+	Ė	Balance	Order	Points
1	2	HKG - Hong Kong, China	2			1	2	5			3	3	1	5	1	5	5	6	20		20	2	59
	Black	CHEUNG King Lok																					
	Red	LEUNG Chun Wing																					
2	7	KOR - Republic of Korea	1	2	3	5	1	3			2	5	3	3	5				20		20	8	53
	Black	PARK Sanghoon																					
	Red	KIM Okcheol																					
3	5	JPN - Japan			5		5	1				2	2				3	10	20	20	0	1	28
	Black	HASHIMOTO Eiya																					
	Red	IMAMURA Shunsuke																					
4	6	KAZ - Kazakhstan		1		3	3	2	5	5	5					3	2	4		20	-20	3	13
	Black	TURAR Assylkhan																					
	Red	MIRALIYEV Sultanmurat																					
5	12	UZB - Uzbekistan							3	1			5		3					20	-20	5	-8
	Black	IZMAYLOV Andrey																					
	Red	KHALMURATOV Muradjan																					
6	1	CHN - China	5						1			1			2			2		20	-20	4	-9
	Black	GUO Liang																					
	Red	QIN Chenlu																					
7	3	INA - Indonesia		3	1						1					2	1			20	-20	7	-12
	Black	WASESO Projo																					
	Red	van AERT Bernard Benyamin																					
8	4	IRI - Islamic Rep. of Iran	3	5	2				2	3				2		1				40	-40	6	-22
	Black	SOHRABI Mehdi																					
	Red	RAJABLOU Mohammad																					
9	11	UAE - Utd Arab Emirates				2				2				1						40	-40		-35
	Black	ALHAMMADI Yousif																					
	Red	ALMANSOORI Ahmed																					
	8	MAC - Macau, China																		40	-40		DNF
	Black	LAO Long San																					
	Red	KOK Mun Wa																					
	9	MAS - Malaysia																		40	-40		DNF
	Black	EDY SUHAIDEE Muhammad D. H.																					
	Red	LAKASEK Irwandie																					
	10	THA - Thailand																		40	-40		DNF
	Black	BOONRATANATHANAKORN T.																					
	Red	SIRIRONNACHAI Sarawut											1										

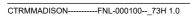
Legend:


DNF Did Not Finish

IIIITISSOT

SWISS WATCHES SINCE 1853









TUE 28 AUG 2018

Cycling Track







Medallists

Medal	NOC	Name
GOLD	CHN - China	GUO Liang QIN Chenlu XUE Chaohua SHEN Pingan
SILVER	HKG - Hong Kong, China	LEUNG Chun Wing LEUNG Ka Yu MOW Ching Yin CHEUNG King Lok
BRONZE	JPN - Japan	ICHIMARU Shogo IMAMURA Shunsuke CHIKATANI Ryo HASHIMOTO Eiya

Note:

All riders who competed for a team in any phase are listed.







Cycling Track

Qualifying

Men's Team Pursuit





Results

Race distance: 4000m

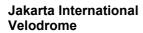
World Record	3:49.804 AUS - Australia	Gold Coast, QLD (AUS)	5 APR 2018
Asian Record	3:57.801 JPN - Japan	Nilai (MAS)	17 FEB 2018
Games Record	4:06.598 KOR - Republic of Korea	Guangzhou (CHN)	15 NOV 2010

Rank	NOC / Name			1000m	2000m 1000-2000	3000m 2000-3000	Time 3000-4000	Average Speed	
1	KOB Bon	while of Korea		1.02 022 (1)	2:01 594 (1)	2:50 160 (1)	3:56.247	60.953	^ D
'	125	oublic of Korea IM Jaeyeon		1:03.822 (1)	2:01.584 (1) 57.762 (1)	2:59.160 (1) 57.576 (1)	57.087 (1)	00.933	AIX
	127	SHIN Dongin			37.702 (1)	37.370 (1)	37.007 (1)		
	128	KIM Okcheol							
	129	MIN Kyeongho	(X)						
2	HKG - Hon	ng Kong, China		1:05.425 (4)	2:04.731 (4)	3:05.602 (4)	4:09.820	57.642	
	27	KO Siu Wai			59.306 (4)	1:00.871 (2)	1:04.218 (5)		
	29	LEUNG Chun Wing			00.000 (.)				
	30	LEUNG Ka Yu	(X)						
	31	MOW Ching Yin							
3	KAZ - Kaza	akhstan		1:06.064 (6)	2:06.530 (5)	3:08.382 (5)	4:10.384	57.512	
	115	PANASSENKO Nikita		(-,	1:00.466 (5)	1:01.852 (4)	1:02.002 (2)		
	116	TURAR Assylkhan	(X)		(=)		(-)		
	117	ZHUMAKAN Alisher							
	120	MIRALIYEV Sultanmurat							
4	CHN - Chir	na		1:04.527 (2)	2:03.297 (2)	3:04.321 (2)	4:10.729	57.433	
	4	GUO Liang		. ,	58.770 (2)	1:01.024 (3)	1:06.408 (7)		
	7	QIN Chenlu	(X)		,	(-)	,		
	10	XUE Chaohua							
	12	SHEN Pingan							
5	JPN - Japa	an		1:04.721 (3)	2:03.491 (3)	3:05.572 (3)	4:12.173	57.104	
	96	ICHIMARU Shogo	(X)		58.770 (2)	1:02.081 (5)	1:06.601 (9)		
	98	SAWADA Keitaro							
	97	IMAMURA Shunsuke							
	92	CHIKATANI Ryo							
6	MAS - Mala	aysia		1:05.999 (5)	2:06.668 (6)	3:09.109 (6)	4:14.039	56.684	
	153	OTHMAN Muhamad Afiq Huznie			1:00.669 (6)	1:02.441 (6)	1:04.930 (6)		
	158	LAKASEK Irwandie							
	156	MOHD ZARIFF Mohamad Nur Aiman							
	160	EDY SUHAIDEE Muhammad Danieal Haik.	(X)						
7	THA - Thai	iland		1:08.025 (8)	2:10.842 (8)	3:14.399 (7)	4:16.821	56.070	
	192	SIRIRONNACHAI Sarawut			1:02.817 (8)	1:03.557 (8)	1:02.422 (3)		
	196	MANO Yuttana							
	188	LIPHONGYU Navuti	(X)						
	197	PHONARJTHAN Patompob							
8	UAE - Utd	Arab Emirates		1:10.792 (10)	2:13.917 (10)	3:16.713 (9)	4:20.084	55.367	
	209	ALHAMMADI Yousif			1:03.125 (9)	1:02.796 (7)	1:03.371 (4)		
	210	ALMANSOORI Ahmed							
	212	ALMANSOURI Mohammed Yousef							
	211	ALBLOOSHI Mohammed	(X)						
9	INA - Indo			1:07.648 (7)	2:09.968 (7)	3:16.112 (8)	4:22.845	54.785	
	53	RIYADI Elan			1:02.320 (7)	1:06.144 (10)	1:06.733 (10)		
	47	van AERT Bernard Benyamin							
	51	WAHYUDI Nandra Eko	00						
	56	MANULLANG Robin	(X)						

Timing and Results provided by Tissot











Results

Race distance: 4000m

Rank	NOC / Name			1000m	2000m 1000-2000	3000m 2000-3000	Time 3000-4000	Average Speed km/h
10	IND - India			1:09.292 (9)	2:13.028 (9)	3:16.715 (10)	4:23.251	54.701
	64	SINGH Manjeet			1:03.736 (10)	1:03.687 (9)	1:06.536 (8)	
	65	BATI Raju	(X)					
	66	ATHOKPAM Bike Singh						
	70	DILAWAR Dilawar						

Qualification Rule:

The eight teams recording the best times in the qualifying round will be matched in the First round as follows:

The 6th fastest team against the 7th fastest team.

The 5th fastest team against the 8th fastest team.

The 2nd fastest team against the 3rd fastest team.

The fastest team against the 4th fastest team.

The winners of heats 3 and 4 in the First round ride the final for the gold and silver medals.

The remaining six teams will be ranked by their times in the First round and will be paired as follows:


The two fastest teams ride the final for the bronze medal.

Legend:

Rider pulled out before the finish AR Asian Record









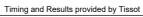


Race Analysis

Heat 1

	INA - Inde				
Distance	Time	Rank	Lap Time		
125m	13.816	6		125m	
250m	21.875	8	21.875	250m	
375m	29.713	8		375m	
500m	37.267	8	15.392	500m	
625m	44.924	8		625m	
750m	52.369	7	15.102	750m	
875m	59.915	7		875m	
1000m	1:07.648	7	15.279	1000m	
1125m	1:15.491	7		1125m	
1250m	1:23.100	7	15.452	1250m	
1375m	1:30.922	7		1375m	
1500m	1:38.803	7	15.703	1500m	
1625m	1:46.885	7		1625m	
1750m	1:54.605	7	15.802	1750m	
1875m	2:02.215	7		1875m	
2000m	2:09.968	7	15.363	2000m	
2125m	2:17.945	7		2125m	
2250m	2:26.019	7	16.051	2250m	
2375m	2:34.078	7		2375m	
2500m	2:42.348	7	16.329	2500m	
2625m	2:50.904	8		2625m	
2750m	2:59.416	8	17.068	2750m	
2875m	3:07.795	8		2875m	
3000m	3:16.112	8	16.696	3000m	
3125m	3:24.614	8		3125m	
3250m	3:33.194	9	17.082	3250m	
3375m	3:41.502	9		3375m	
3500m	3:49.828	9	16.634	3500m	
3625m	3:58.060	9		3625m	
3750m	4:06.335	9	16.507	3750m	
3875m	4:14.538	9		3875m	
4000m	4:22.845	9	16.510	4000m	











Race Analysis


Heat 2

Tieat 2	IND - Ir	ndia			
Distance	Time	Rank	Lap Time		
125m	14.429	9		125m	
250m	22.574	9	22.574	250m	
375m	30.649	9		375m	
500m	38.187	9	15.613	500m	
625m	46.110	9		625m	
750m	53.717	9	15.530	750m	
875m	1:01.620	9		875m	
1000m	1:09.292	9	15.575	1000m	
1125m	1:17.466	9		1125m	
1250m	1:25.244	9	15.952	1250m	
1375m	1:33.078	9		1375m	
1500m	1:40.863	9	15.619	1500m	
1625m	1:48.932	9		1625m	
1750m	1:56.933	9	16.070	1750m	
1875m	2:05.075	9		1875m	
2000m	2:13.028	9	16.095	2000m	
2125m	2:20.920	9		2125m	
2250m	2:28.787	9	15.759	2250m	
2375m	2:36.980	9		2375m	
2500m	2:44.733	9	15.946	2500m	
2625m	2:53.003	9		2625m	
2750m	3:00.793	9	16.060	2750m	
2875m	3:08.846	10		2875m	
3000m	3:16.715	10	15.922	3000m	
3125m	3:25.115	10		3125m	
3250m	3:33.376	10	16.661	3250m	
3375m	3:41.629	10		3375m	
3500m	3:50.176	10	16.800	3500m	
3625m	3:58.260	10		3625m	
3750m	4:06.416	10	16.240	3750m	
3875m	4:14.763	10		3875m	
4000m	4:23.251	10	16.835	4000m	





Page 2/10



TISSOT

SWISS WATCHES SINCE 1853








Race Analysis

Heat 3

Heat 3	UAE - Utd Ara	b Emirate:	s		
Distance	Time	Rank	Lap Time		
125m	15.340	10		125m	
250m	23.969	10	23.969	250m	
375m	32.157	10		375m	
500m	40.003	10	16.034	500m	
625m	47.850	10		625m	
750m	55.491	10	15.488	750m	
875m	1:03.227	10		875m	
1000m	1:10.792	10	15.301	1000m	
1125m	1:18.524	10		1125m	
1250m	1:26.164	10	15.372	1250m	
1375m	1:34.031	10		1375m	
1500m	1:41.887	10	15.723	1500m	
1625m	1:49.931	10		1625m	
1750m	1:57.884	10	15.997	1750m	
1875m	2:05.988	10		1875m	
2000m	2:13.917	10	16.033	2000m	
2125m	2:21.762	10		2125m	
2250m	2:29.641	10	15.724	2250m	
2375m	2:37.671	10		2375m	
2500m	2:45.445	10	15.804	2500m	
2625m	2:53.125	10		2625m	
2750m	3:00.808	10	15.363	2750m	
2875m	3:08.671	9		2875m	
3000m	3:16.713	9	15.905	3000m	
3125m	3:24.624	9		3125m	
3250m	3:32.485	8	15.772	3250m	
3375m	3:40.392	8		3375m	
3500m	3:48.474	8	15.989	3500m	
3625m	3:56.686	8		3625m	
3750m	4:04.583	8	16.109	3750m	
3875m	4:12.317	8		3875m	
4000m	4:20.084	8	15.501	4000m	












Race Analysis

Heat 4

1eat 4 F	IKG - Hong K	ong, Chin	a		
Distance	Time	Rank	Lap Time		
125m	13.834	7		125m	
250m	21.713	6	21.713	250m	
375m	29.308	5		375m	
500m	36.426	5	14.713	500m	
625m	43.640	4		625m	
750m	50.833	4	14.407	750m	
875m	58.193	4		875m	
1000m	1:05.425	4	14.592	1000m	
1125m	1:12.779	4		1125m	
1250m	1:20.011	4	14.586	1250m	
1375m	1:27.403	4		1375m	
1500m	1:34.649	4	14.638	1500m	
1625m	1:42.104	4		1625m	
1750m	1:49.584	4	14.935	1750m	
1875m	1:57.225	4		1875m	
2000m	2:04.731	4	15.147	2000m	
2125m	2:12.336	4		2125m	
2250m	2:19.931	4	15.200	2250m	
2375m	2:27.335	4		2375m	
2500m	2:34.693	4	14.762	2500m	
2625m	2:42.304	4		2625m	
2750m	2:50.138	4	15.445	2750m	
2875m	2:57.765	4		2875m	
3000m	3:05.602	4	15.464	3000m	
3125m	3:13.301	3		3125m	
3250m	3:20.954	3	15.352	3250m	
3375m	3:28.707	3		3375m	
3500m	3:36.751	3	15.797	3500m	
3625m	3:44.838	2		3625m	
3750m	3:52.933	2	16.182	3750m	
3875m	4:01.246	2		3875m	
4000m	4:09.820	2	16.887	4000m	












Race Analysis


Heat 5

Tieat 5	KAZ - Kaza	akhstan			
Distance	Time	Rank	Lap Time		
125m	13.850	8		125m	
250m	21.739	7	21.739	250m	
375m	29.351	7		375m	
500m	36.700	6	14.961	500m	
625m	44.086	6		625m	
750m	51.354	6	14.654	750m	
875m	58.775	6		875m	
1000m	1:06.064	6	14.710	1000m	
1125m	1:13.498	6		1125m	
1250m	1:20.932	6	14.868	1250m	
1375m	1:28.545	6		1375m	
1500m	1:36.033	6	15.101	1500m	
1625m	1:43.647	5		1625m	
1750m	1:51.140	5	15.107	1750m	
1875m	1:58.840	5		1875m	
2000m	2:06.530	5	15.390	2000m	
2125m	2:14.393	6		2125m	
2250m	2:22.087	6	15.557	2250m	
2375m	2:29.737	6		2375m	
2500m	2:37.551	6	15.464	2500m	
2625m	2:45.246	6		2625m	
2750m	2:52.940	5	15.389	2750m	
2875m	3:00.716	5		2875m	
3000m	3:08.382	5	15.442	3000m	
3125m	3:15.980	5		3125m	
3250m	3:23.747	5	15.365	3250m	
3375m	3:31.620	4		3375m	
3500m	3:39.310	4	15.563	3500m	
3625m	3:47.230	4		3625m	
3750m	3:55.032	4	15.722	3750m	
3875m	4:02.749	4		3875m	
4000m	4:10.384	3	15.352	4000m	














Race Analysis

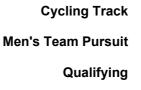
Heat 6

Tieat 0	THA - Th	ailand			
Distance	Time	Rank	Lap Time		
125m	13.584	3		125m	
250m	21.522	5	21.522	250m	
375m	29.330	6		375m	
500m	36.968	7	15.446	500m	
625m	44.792	7		625m	
750m	52.446	8	15.478	750m	
875m	1:00.281	8		875m	
1000m	1:08.025	8	15.579	1000m	
1125m	1:15.749	8		1125m	
1250m	1:23.618	8	15.593	1250m	
1375m	1:31.332	8		1375m	
1500m	1:39.217	8	15.599	1500m	
1625m	1:47.274	8		1625m	
1750m	1:55.133	8	15.916	1750m	
1875m	2:03.003	8		1875m	
2000m	2:10.842	8	15.709	2000m	
2125m	2:18.824	8		2125m	
2250m	2:26.777	8	15.935	2250m	
2375m	2:34.773	8		2375m	
2500m	2:42.900	8	16.123	2500m	
2625m	2:50.733	7		2625m	
2750m	2:58.648	7	15.748	2750m	
2875m	3:06.430	7		2875m	
3000m	3:14.399	7	15.751	3000m	
3125m	3:22.209	7		3125m	
3250m	3:30.003	7	15.604	3250m	
3375m	3:37.752	7		3375m	
3500m	3:45.710	7	15.707	3500m	
3625m	3:53.785	7		3625m	
3750m	4:01.461	7	15.751	3750m	
3875m	4:09.114	7		3875m	
4000m	4:16.821	7	15.360	4000m	





CTRMPURTEAM4------QUAL000100--_77B 1.0







Race Analysis


Heat 7


	MAS - Ma	laysia			
Distance	Time	Rank	Lap Time		
125m	13.668	5		125m	
250m	21.327	3	21.327	250m	
375m	28.732	4		375m	
500m	36.267	4	14.940	500m	
625m	43.655	5		625m	
750m	51.091	5	14.824	750m	
875m	58.444	5		875m	
1000m	1:05.999	5	14.908	1000m	
1125m	1:13.370	5		1125m	
1250m	1:20.745	5	14.746	1250m	
1375m	1:28.286	5		1375m	
1500m	1:35.891	5	15.146	1500m	
1625m	1:43.684	6		1625m	
1750m	1:51.341	6	15.450	1750m	
1875m	1:59.132	6		1875m	
2000m	2:06.668	6	15.327	2000m	
2125m	2:14.118	5		2125m	
2250m	2:21.695	5	15.027	2250m	
2375m	2:29.214	5		2375m	
2500m	2:37.016	5	15.321	2500m	
2625m	2:45.046	5		2625m	
2750m	2:53.019	6	16.003	2750m	
2875m	3:01.218	6		2875m	
3000m	3:09.109	6	16.090	3000m	
3125m	3:16.889	6		3125m	
3250m	3:24.820	6	15.711	3250m	
3375m	3:32.830	6		3375m	
3500m	3:41.122	6	16.302	3500m	
3625m	3:49.613	6		3625m	
3750m	3:57.799	6	16.677	3750m	
3875m	4:06.019	6		3875m	
4000m	4:14.039	6	16.240	4000m	





Page 7/10









Race Analysis


Heat 8

Tieat 0	KOR - Repub	lic of Kore	ea		
Distance		Rank	Lap Time		
125m	13.511	2		125m	
250m	21.200	2	21.200	250m	
375m	28.400	2		375m	
500m	35.569	2	14.369	500m	
625m	42.652	1		625m	
750m	49.754	1	14.185	750m	
875m	56.772	1		875m	
1000m	1:03.822	1	14.068	1000m	
1125m	1:11.118	1		1125m	
1250m	1:18.335	1	14.513	1250m	
1375m	1:25.517	1		1375m	
1500m	1:32.766	1	14.431	1500m	
1625m	1:40.097	1		1625m	
1750m	1:47.276	1	14.510	1750m	
1875m	1:54.417	1		1875m	
2000m	2:01.584	1	14.308	2000m	
2125m	2:08.612	1		2125m	
2250m	2:15.675	1	14.091	2250m	
2375m	2:22.932	1		2375m	
2500m	2:30.160	1	14.485	2500m	
2625m	2:37.390	1		2625m	
2750m	2:44.588	1	14.428	2750m	
2875m	2:51.924	1		2875m	
3000m	2:59.160	1	14.572	3000m	
3125m	3:06.378	1		3125m	
3250m	3:13.665	1	14.505	3250m	
3375m	3:20.756	1		3375m	
3500m		1	14.155	3500m	
3625m		1		3625m	
3750m		1	14.350	3750m	
3875m	3:49.155	1		3875m	
4000m	3:56.247	1	14.077	4000m	






Page 8/10



TISSOT

SWISS WATCHES SINCE 1853








Race Analysis

Heat 9

neat 9	CHN - C	hina			
Distance	Time	Rank	Lap Time		
125m	13.385	1		125m	
250m	20.963	1	20.963	250m	
375m	28.224	1		375m	
500m	35.552	1	14.589	500m	
625m	42.799	2		625m	
750m	50.097	2	14.545	750m	
875m	57.262	2		875m	
1000m	1:04.527	2	14.430	1000m	
1125m	1:11.923	3		1125m	
1250m	1:19.188	3	14.661	1250m	
1375m	1:26.469	3		1375m	
1500m	1:33.897	3	14.709	1500m	
1625m	1:41.181	3		1625m	
1750m	1:48.632	3	14.735	1750m	
1875m	1:55.964	2		1875m	
2000m	2:03.297	2	14.665	2000m	
2125m	2:10.745	2		2125m	
2250m	2:18.044	2	14.747	2250m	
2375m	2:25.413	2		2375m	
2500m	2:32.996	2	14.952	2500m	
2625m	2:40.584	2		2625m	
2750m	2:48.247	2	15.251	2750m	
2875m	2:56.257	2		2875m	
3000m	3:04.321	2	16.074	3000m	
3125m	3:12.624	2		3125m	
3250m	3:20.606	2	16.285	3250m	
3375m	3:28.559	2		3375m	
3500m	3:36.678	2	16.072	3500m	
3625m	3:45.044	3		3625m	
3750m	3:53.618	3	16.940	3750m	
3875m	4:02.162	3		3875m	
4000m	4:10.729	4	17.111	4000m	












Race Analysis

Heat 10

neat 10	JPN - Ja	apan			
Distance	Time	Rank	Lap Time		
125m	13.653	4		125m	
250m	21.387	4	21.387	250m	
375m	28.612	3		375m	
500m	35.789	3	14.402	500m	
625m	42.915	3		625m	
750m	50.183	3	14.394	750m	
875m	57.405	3		875m	
1000m	1:04.721	3	14.538	1000m	
1125m	1:11.895	2		1125m	
1250m	1:19.070	2	14.349	1250m	
1375m	1:26.428	2		1375m	
1500m	1:33.703	2	14.633	1500m	
1625m	1:41.122	2		1625m	
1750m	1:48.534	2	14.831	1750m	
1875m	1:56.052	3		1875m	
2000m	2:03.491	3	14.957	2000m	
2125m	2:10.994	3		2125m	
2250m	2:18.556	3	15.065	2250m	
2375m	2:25.913	3		2375m	
2500m	2:33.363	3	14.807	2500m	
2625m	2:41.006	3		2625m	
2750m	2:48.697	3	15.334	2750m	
2875m	2:57.158	3		2875m	
3000m	3:05.572	3	16.875	3000m	
3125m	3:14.327	4		3125m	
3250m	3:23.287	4	17.715	3250m	
3375m	3:32.236	5		3375m	
3500m	3:40.865	5	17.578	3500m	
3625m	3:48.853	5		3625m	
3750m	3:56.585	5	15.720	3750m	
3875m	4:04.229	5		3875m	
4000m	4:12.173	5	15.588	4000m	











First Round

Men's Team Pursuit





Results

Race distance: 4000m

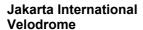
World Record	3:49.804 AUS - Australia	Gold Coast, QLD (AUS)	5 APR 2018
Asian Record	3:56.247 KOR - Republic of Korea	Jakarta (INA)	27 AUG 2018
Games Record	3:56.247 KOR - Republic of Korea	Jakarta (INA)	27 AUG 2018

Heat	Rank	NOC / Name		1000m	2000m 1000-2000	3000m 2000-3000	Time 3000-4000	Average Speed km/h	
1	1	THA - Thailand		1:07.260 (2)	2:09.387 (2)	3:12.358 (2)	4:14.789	56.517	
		192 SIRIRONNACHAI Sarawut			1:02.127 (2)	1:02.971 (2)	1:02.431 (1)		
		196 MANO Yuttana							
		188 LIPHONGYU Navuti							
		197 PHONARJTHAN Patompob	(X)						
	2	MAS - Malaysia		1:07.196 (1)	2:08.161 (1)	3:10.279 (1)	4:15.768	56.301	
		153 OTHMAN Muhamad Afiq Huznie			1:00.965 (1)	1:02.118 (1)	1:05.489 (2)		
		158 LAKASEK Irwandie							
		156 MOHD ZARIFF Mohamad Nur Aiman	(V)						
		155 ROSLI Muhammad Nur Aiman	(X)						
2	1	JPN - Japan		1:05.380 (1)	2:04.549 (1)	3:04.475 (1)	4:04.222	58.963	QB
		96 ICHIMARU Shogo	(X)		59.169 (1)	59.926 (1)	59.747 (1)		
		97 IMAMURA Shunsuke							
		92 CHIKATANI Ryo							
		94 HASHIMOTO Eiya							
	2	UAE - Utd Arab Emirates		1:09.619 (2)	2:12.653 (2)	3:12.985 (2)	4:15.687	56.319	
		209 ALHAMMADI Yousif			1:03.034 (2)	1:00.332 (2)	1:02.702 (2)		
		210 ALMANSOURI Ahmed							
		212 ALMANSOURI Mohammed Yousef 211 ALBLOOSHI Mohammed	(X)						
		211 AEBEOOTH Worldmined	(71)						
3	1	HKG - Hong Kong, China		1:05.447 (1)	2:04.180 (1)	3:04.104 (1)	4:06.085	58.516	QG
		27 KO Siu Wai			58.733 (1)	59.924 (1)	1:01.981 (1)		
		29 LEUNG Chun Wing							
		30 LEUNG Ka Yu	(X)						
		31 MOW Ching Yin		4 00 000 (0)	0.00.000 (0)	0.07.000 (0)			0.5
	2	KAZ - Kazakhstan		1:06.239 (2)	2:06.099 (2)	3:07.362 (2)	4:10.991	57.373	QB
		115 PANASSENKO Nikita			59.860 (2)	1:01.263 (2)	1:03.629 (2)		
		117 ZHUMAKAN Alisher 120 MIRALIYEV Sultanmurat							
		118 GAINEYEV Robert	(X)						
			()						
4	1	CHN - China		1:05.251 (2)	2:04.494 (2)	3:05.088 (2)	4:07.118	58.272	QG
		4 GUO Liang			59.243 (2)	1:00.594 (2)	1:02.030 (1)		
		7 QIN Chenlu							
		10 XUE Chaohua	(X)						
		12 SHEN Pingan							
		KOR - Republic of Korea		1:04.128 (1)	2:01.150 (1)	2:59.243 (1)	DNF		
		125 IM Jaeyeon			57.022 (1)	58.093 (1)			
		127 SHIN Dongin							
		128 KIM Okcheol	(Y)						
		129 MIN Kyeongho	(X)						

Timing and Results provided by Tissot











Results

Race distance: 4000m

Heat Rank NOC / 1000m	2000m 1000-2000	3000m 2000-3000	Time 3000-4000	Average Speed km/h	
-----------------------	--------------------	--------------------	-------------------	--------------------------	--

Qualification Rule:

The winners of heats 3 and 4 in the First round ride the final for the gold and silver medals.

The remaining six teams will be ranked by their times in the First round and will be paired as follows:

The two fastest teams ride the final for the bronze medal.

Legend:
(X) Rider pulled out before the finish DNF Did Not Finish QB Qualified for Bronze QG Qualified for G





Page 2/2








Race Analysis

Heat 1

Пеаст	THA - Th	ailand			MAS - Ma	laysia	
Distance	Time	Rank	Lap Time	Distance	Time	Rank	Lap Time
125m	13.429	1		125m	13.873	2	
250m	21.336	1	21.336	250m	21.989	2	21.989
375m	29.052	1		375m	29.696	2	
500m	36.540	1	15.204	500m	37.365	2	15.376
625m	44.212	1		625m	44.829	2	
750m	51.810	1	15.270	750m	52.356	2	14.991
875m	59.570	1		875m	59.705	2	
1000m	1:07.260	2	15.450	1000m	1:07.196	1	14.840
1125m	1:15.110	2		1125m	1:14.481	1	
1250m	1:22.672	2	15.412	1250m	1:21.887	1	14.691
1375m	1:30.433	2		1375m	1:29.238	1	
1500m	1:38.100	2	15.428	1500m	1:36.918	1	15.031
1625m	1:46.008	2		1625m	1:44.711	1	
1750m	1:53.743	2	15.643	1750m	1:52.663	1	15.745
1875m	2:01.508	2		1875m	2:00.347	1	
2000m	2:09.387	2	15.644	2000m	2:08.161	1	15.498
2125m	2:17.242	2		2125m	2:15.712	1	
2250m	2:25.198	2	15.811	2250m	2:23.326	1	15.165
2375m	2:33.023	2		2375m	2:30.918	1	
2500m	2:41.011	2	15.813	2500m	2:38.778	1	15.452
2625m	2:48.867	2		2625m	2:46.749	1	
2750m	2:56.699	2	15.688	2750m	2:54.580	1	15.802
2875m	3:04.456	2		2875m	3:02.568	1	
3000m	3:12.358	2	15.659	3000m	3:10.279	1	15.699
3125m	3:20.054	2		3125m	3:18.281	1	
3250m	3:27.734	2	15.376	3250m	3:26.744	1	16.465
3375m	3:35.652	2		3375m	3:34.947	1	
3500m	3:43.442	2	15.708	3500m	3:43.212	1	16.468
3625m	3:51.526	1		3625m	3:51.645	2	
3750m	3:59.552	1	16.110	3750m	3:59.924	2	16.712
3875m	4:07.164	1		3875m	4:07.757	2	
4000m	4:14.789	1	15.237	4000m	4:15.768	2	15.844













Race Analysis

Heat 2

Tieat 2	JPN - Ja	apan			UAE - Utd Ara	b Emirates	 S
Distance	Time	Rank	Lap Time	Distance	Time	Rank	Lap Time
125m	13.686	1		125m	14.994	2	
250m	21.611	1	21.611	250m	23.424	2	23.424
375m	28.951	1		375m	31.432	2	
500m	36.276	1	14.665	500m	39.151	2	15.727
625m	43.589	1		625m	46.838	2	
750m	50.989	1	14.713	750m	54.356	2	15.205
875m	58.175	1		875m	1:01.996	2	
1000m	1:05.380	1	14.391	1000m	1:09.619	2	15.263
1125m	1:12.768	1		1125m	1:17.387	2	
1250m	1:20.080	1	14.700	1250m	1:25.066	2	15.447
1375m	1:27.414	1		1375m	1:32.923	2	
1500m	1:34.837	1	14.757	1500m	1:40.641	2	15.575
1625m	1:42.110	1		1625m	1:48.523	2	
1750m	1:49.555	1	14.718	1750m	1:56.374	2	15.733
1875m	1:56.869	1		1875m	2:04.468	2	
2000m	2:04.549	1	14.994	2000m	2:12.653	2	16.279
2125m	2:11.978	1		2125m	2:20.433	2	
2250m	2:19.348	1	14.799	2250m	2:27.881	2	15.228
2375m	2:26.852	1		2375m	2:35.467	2	
2500m	2:34.291	1	14.943	2500m	2:42.864	2	14.983
2625m	2:41.799	1		2625m	2:50.286	2	
2750m	2:49.409	1	15.118	2750m	2:57.707	2	14.843
2875m	2:56.870	1		2875m	3:05.374	2	
3000m	3:04.475	1	15.066	3000m	3:12.985	2	15.278
3125m	3:12.018	1		3125m	3:20.674	2	
3250m	3:19.681	1	15.206	3250m	3:28.581	2	15.596
3375m	3:27.122	1		3375m	3:36.293	2	
3500m	3:34.535	1	14.854	3500m	3:43.983	2	15.402
3625m	3:41.923	1		3625m	3:51.711	2	
3750m	3:49.453	1	14.918	3750m	3:59.538	2	15.555
3875m	3:56.786	1		3875m	4:07.589	2	
4000m	4:04.222	1	14.769	4000m	4:15.687	2	16.149





Page 2/4



First Round





Race Analysis

Heat 3

Tieat 3	HKG - Hong K	ong, Chin	а		KAZ - Kaza	khstan	
Distance	Time	Rank	Lap Time	Distance	Time	Rank	Lap Time
125m	13.830	1		125m	13.953	2	
250m	21.729	1	21.729	250m	21.984	2	21.984
375m	29.288	1		375m	29.713	2	
500m	36.472	1	14.743	500m	37.022	2	15.038
625m	43.767	1		625m	44.351	2	
750m	50.962	1	14.490	750m	51.567	2	14.545
875m	58.250	1		875m	58.940	2	
1000m	1:05.447	1	14.485	1000m	1:06.239	2	14.672
1125m	1:12.776	1		1125m	1:13.691	2	
1250m	1:19.992	1	14.545	1250m	1:21.256	2	15.017
1375m	1:27.341	1		1375m	1:28.649	2	
1500m	1:34.538	1	14.546	1500m	1:36.173	2	14.917
1625m	1:41.946	1		1625m	1:43.585	2	
1750m	1:49.281	1	14.743	1750m	1:51.210	2	15.037
1875m	1:56.767	1		1875m	1:58.666	2	
2000m	2:04.180	1	14.899	2000m	2:06.099	2	14.889
2125m	2:11.658	1		2125m	2:13.700	2	
2250m	2:19.112	1	14.932	2250m	2:21.459	2	15.360
2375m	2:26.374	1		2375m	2:29.095	2	
2500m	2:33.706	1	14.594	2500m	2:36.875	2	15.416
2625m	2:41.273	1		2625m	2:44.424	2	
2750m	2:48.936	1	15.230	2750m	2:52.162	2	15.287
2875m	2:56.569	1		2875m	2:59.757	2	
3000m	3:04.104	1	15.168	3000m	3:07.362	2	15.200
3125m	3:11.797	1		3125m	3:15.210	2	
3250m	3:19.603	1	15.499	3250m	3:23.163	2	15.801
3375m	3:27.084	1		3375m	3:30.862	2	
3500m	3:34.752	1	15.149	3500m	3:38.754	2	15.591
3625m	3:42.576	1		3625m	3:46.716	2	
3750m	3:50.449	1	15.697	3750m	3:54.949	2	16.195
3875m	3:58.197	1		3875m	4:02.991	2	
4000m	4:06.085	1	15.636	4000m	4:10.991	2	16.042











Race Analysis

Heat 4

Heat 4	CHN - C	hina		KOR - Republic of Korea			
Distance	Time	Rank	Lap Time	Distance	Time	Rank	Lap Time
125m	13.479	1		125m	13.784	2	
250m	21.119	1	21.119	250m	21.615	2	21.615
375m	28.470	1		375m	28.871	2	
500m	35.846	1	14.727	500m	36.090	2	14.475
625m	43.164	2		625m	43.115	1	
750m	50.571	2	14.725	750m	50.198	1	14.108
875m	57.841	2		875m	57.163	1	
1000m	1:05.251	2	14.680	1000m	1:04.128	1	13.930
1125m	1:12.544	2		1125m	1:11.293	1	
1250m	1:19.860	2	14.609	1250m	1:18.382	1	14.254
1375m	1:27.389	2		1375m	1:25.453	1	
1500m	1:34.721	2	14.861	1500m	1:32.611	1	14.229
1625m	1:42.182	2		1625m	1:39.803	1	
1750m	1:49.619	2	14.898	1750m	1:46.901	1	14.290
1875m	1:57.060	2		1875m	1:53.985	1	
2000m	2:04.494	2	14.875	2000m	2:01.150	1	14.249
2125m	2:12.023	2		2125m	2:08.195	1	
2250m	2:19.396	2	14.902	2250m	2:15.299	1	14.149
2375m	2:26.821	2		2375m	2:22.603	1	
2500m	2:34.428	2	15.032	2500m	2:29.864	1	14.565
2625m	2:41.967	2		2625m	2:37.130	1	
2750m	2:49.651	2	15.223	2750m	2:44.461	1	14.597
2875m	2:57.481	2		2875m	2:51.817	1	
3000m	3:05.088	2	15.437	3000m	2:59.243	1	14.782
3125m	3:12.856	2		3125m	3:06.726	1	
3250m	3:20.443	2	15.355	3250m	3:14.583	1	15.340
3375m	3:28.094	1		3375m	DNF		
3500m	3:35.846	1	15.403	3500m			
3625m	3:43.468	1		3625m			
3750m	3:51.207	1	15.361	3750m			
3875m	3:59.081	1		3875m			
4000m	4:07.118	1	15.911	4000m			

Legend:

DNF Did Not Finish









Cycling Track

Men's Team Pursuit





Results and Final Classification

Results and Final Classification

Race distance: 4000m

World Record	3:49.804 AUS - Australia	Gold Coast, QLD (AUS)	5 APR 2018
Asian Record	3:56.247 KOR - Republic of Korea	Jakarta (INA)	27 AUG 2018
Games Record	3:56.247 KOR - Republic of Korea	Jakarta (INA)	27 AUG 2018

Ran	k NOC / Name		1000m	2000m 1000-2000	3000m 2000-3000	Time 3000-4000	Average Speed km/h
inal for Gold	,						
GOLD	1 CHN - China		1:04.304 (1)	2:02.486 (1)	3:02.472 (1)	4:03.790	59.067
	4 GUO Liang			58.182 (1)	59.986 (1)	1:01.318 (1)	
	7 QIN Chenlu						
	10 XUE Chaohua	(X)					
	12 SHEN Pingan						
SILVER	2 HKG - Hong Kong, China		1:05.559 (2)	2:04.036 (2)	3:04.520 (2)	4:10.368	57.515
	29 LEUNG Chun Wing			58.477 (2)	1:00.484 (2)	1:05.848 (2)	
	30 LEUNG Ka Yu	(X)					
	31 MOW Ching Yin						
	26 CHEUNG King Lok						
inal for Bron	ze						
BRONZE	3 JPN - Japan		1:04.688 (2)	2:03.339 (1)	3:02.256 (1)		
	96 ICHIMARU Shogo			58.651 (1)	58.917 (1)		
	97 IMAMURA Shunsuke						
	92 CHIKATANI Ryo						
	94 HASHIMOTO Eiya						
	4 KAZ - Kazakhstan		1:04.601 (1)	2:06.562 (2)	3:11.798 (2)	OVL	
	115 PANASSENKO Nikita			1:01.961 (2)	1:05.236 (2)		
	117 ZHUMAKAN Alisher						
	120 MIRALIYEV Sultanmurat						
	116 TURAR Assylkhan	(X)					

Did not qualify for the finals

5 THA - Thailand

- 192 SIRIRONNACHAI Sarawut
- 196 MANO Yuttana
- 188 LIPHONGYU Navuti
- 197 PHONARJTHAN Patompob

6 UAE - Utd Arab Emirates

- 209 ALHAMMADI Yousif
- 210 ALMANSOORI Ahmed
- 212 ALMANSOURI Mohammed Yousef
- 211 ALBLOOSHI Mohammed

7 MAS - Malaysia

- 153 OTHMAN Muhamad Afiq Huznie
- 158 LAKASEK Irwandie
- 156 MOHD ZARIFF Mohamad Nur Aiman
- 155 ROSLI Muhammad Nur Aiman

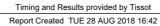
8 KOR - Republic of Korea

- 125 IM Jaeyeon
- 127 SHIN Dongin
- 128 KIM Okcheol
- 129 MIN Kyeongho











Cycling Track

Men's Team Pursuit





Results and Final Classification

Race distance: 4000m

Results and Final Classification

Rank NOC / Name	1000m 2000m 3000m Time 1000-2000 2000-3000 3000-4000 S	age eed m/h
Name	1000 2000 2000 0000 0000 4000	kr

Did not qualify for 1st round

- 9 INA Indonesia
 - 53 RIYADI Elan
 - 47 van AERT Bernard Benyamin
 - 51 WAHYUDI Nandra Eko 56 MANULLANG Robin
- 10 IND India
 - 64 SINGH Manjeet
 - 65 BATI Raju
 - 66 ATHOKPAM Bike Singh
 - 70 DILAWAR Dilawar

Legend:

Rider pulled out before the finish Overlapped





TISSOT

SWISS WATCHES SINCE 1853







Race Analysis

GOLD

GOLD	CHN - C	hina		ŀ	HKG - Hong K	ong, China	3
Distance	Time	Rank	Lap Time	Distance	Time	Rank	Lap Time
125m	13.464	1		125m	13.855	2	
250m	21.006	1	21.006	250m	21.774	2	21.774
375m	28.229	1		375m	29.346	2	
500m	35.459	1	14.453	500m	36.513	2	14.739
625m	42.683	1		625m	43.743	2	
750m	49.989	1	14.530	750m	50.949	2	14.436
875m	57.082	1		875m	58.315	2	
1000m	1:04.304	1	14.315	1000m	1:05.559	2	14.610
1125m	1:11.372	1		1125m	1:12.863	2	
1250m	1:18.442	1	14.138	1250m	1:20.088	2	14.529
1375m	1:25.743	1		1375m	1:27.438	2	
1500m	1:32.955	1	14.513	1500m	1:34.661	2	14.573
1625m	1:40.405	1		1625m	1:41.992	2	
1750m	1:47.750	1	14.795	1750m	1:49.276	2	14.615
1875m	1:55.092	1		1875m	1:56.699	2	
2000m	2:02.486	1	14.736	2000m	2:04.036	2	14.760
2125m	2:09.705	1		2125m	2:11.463	2	
2250m	2:16.937	1	14.451	2250m	2:18.976	2	14.940
2375m	2:24.351	1		2375m	2:26.338	2	
2500m	2:31.793	1	14.856	2500m	2:33.709	2	14.733
2625m	2:39.448	1		2625m	2:41.235	2	
2750m	2:47.021	1	15.228	2750m	2:48.800	2	15.091
2875m	2:54.859	1		2875m	2:56.588	2	
3000m	3:02.472	1	15.451	3000m	3:04.520	2	15.720
3125m	3:10.033	1		3125m	3:12.128	2	
3250m	3:17.600	1	15.128	3250m	3:19.967	2	15.447
3375m	3:25.324	1		3375m	3:28.102	2	
3500m	3:32.769	1	15.169	3500m	3:36.590	2	16.623
3625m	3:40.271	1		3625m	3:44.712	2	
3750m	3:48.011	1	15.242	3750m	3:52.949	2	16.359
3875m	3:55.959	1		3875m	4:01.595	2	
4000m	4:03.790	1	15.779	4000m	4:10.368	2	17.419







Finals





Race Analysis

BRONZE

BRUNZE	JPN - Ja	apan			KAZ - Kaza	khstan	
Distance	Time	Rank	Lap Time	Distance	Time	Rank	Lap Time
125m	13.570	2		125m	13.559	1	
250m	21.282	2	21.282	250m	21.171	1	21.171
375m	28.429	1		375m	28.556	2	
500m	35.606	1	14.324	500m	35.697	2	14.526
625m	42.784	1		625m	42.925	2	
750m	50.157	2	14.551	750m	50.088	1	14.391
875m	57.435	2		875m	57.424	1	
1000m	1:04.688	2	14.531	1000m	1:04.601	1	14.513
1125m	1:12.103	2		1125m	1:11.966	1	
1250m	1:19.331	1	14.643	1250m	1:19.418	2	14.817
1375m	1:26.543	1		1375m	1:27.027	2	
1500m	1:33.893	1	14.562	1500m	1:34.592	2	15.174
1625m	1:41.131	1		1625m	1:42.588	2	
1750m	1:48.505	1	14.612	1750m	1:50.668	2	16.076
1875m	1:55.850	1		1875m	1:58.512	2	
2000m	2:03.339	1	14.834	2000m	2:06.562	2	15.894
2125m	2:10.707	1		2125m	2:14.492	2	
2250m	2:18.063	1	14.724	2250m	2:22.334	2	15.772
2375m	2:25.567	1		2375m	2:30.428	2	
2500m	2:32.854	1	14.791	2500m	2:38.360	2	16.026
2625m	2:40.155	1		2625m	2:46.359	2	
2750m	2:47.510	1	14.656	2750m	2:54.056	2	15.696
2875m	2:54.653	1		2875m	3:02.092	2	
3000m	3:02.256	1	14.746	3000m	3:11.798	2	17.742
3125m	3:12.889	1		3125m	OVL		
3250m				3250m			
3375m				3375m			
3500m				3500m			
3625m				3625m			
3750m				3750m			
3875m				3875m			
4000m				4000m			


Legend:

OVL Overlapped











Cycling Track







Medallists

Medal	NOC	Name
GOLD	CHN - China	LI Jianxin XU Chao ZHOU Yu
SILVER	MAS - Malaysia	AWANG Mohd Azizulhasni MOHD ZONIS Muhammad Fadhil SAHROM Muhammad Shah Firdaus
BRONZE	JPN - Japan	AMAGAI Kazuki FUKAYA Tomohiro NITTA Yudai

Note:

All riders who competed for a team in any phase are listed.











Results

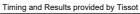
Race distance: 3 laps

World Record	41.871 GER - Germany	Aguascalientes (MEX)	5 DEC 2013
Asian Record	43.092 JPN - Japan	Aguascalientes (MEX)	5 DEC 2013
Games Record	44.406 CHN - China	Guangzhou (CHN)	13 NOV 2010

Rank	NOC / Name		Lap 1	Lap 2 Lap 1-2	Time Lap 2-3	Average Speed km/h	
1	MAS - Mal	aysia	17.726 (3)	30.622 (2)	43.934 (1)	61.456	GR QG
	159	AWANG Mohd Azizulhasni	, ,	12.896 (2)	13.312 (3)		
	157	SAHROM Muhammad Shah Firdaus		. ,	. ,		
	162	MOHD ZONIS Muhammad Fadhil					
2	CHN - Chi	na	17.514 (1)	30.350 (1)	43.996 (2)	61.369	QG
	6	LI Jianxin		12.836 (1)	13.646 (6)		
	9	XU Chao					
	11	ZHOU Yu					
3	KOR - Rep	public of Korea	17.620 (2)	30.950 (3)	44.224 (3)	61.053	QB
	122	SON Jeyong		13.330 (6)	13.274 (2)		
	131	SEOK Hyeyun					
	121	IM Chaebin					
4	JPN - Japa	an	18.382 (8)	31.294 (5)	44.489 (4)	60.689	QB
	91	AMAGAI Kazuki		12.912 (3)	13.195 (1)		
	95	NITTA Yudai					
	93	FUKAYA Tomohiro					
5	INA - Indo	nesia	18.122 (6)	31.311 (6)	44.859 (5)	60.189	
	49	AKBAR Rio		13.189 (5)	13.548 (5)		
	52	ADMADI Puguh					
	55	KUSUMA Terry Yudha					
6	KAZ - Kaz	akhstan	18.050 (4)	31.145 (4)	44.889 (6)	60.148	
	111	NALYOTOV Maxim		13.095 (4)	13.744 (8)		
	112	PONOMARYOV Sergey					
	110	VORZHEV Pavel					
7	IRI - Islami	ic Rep. of Iran	18.191 (7)	31.550 (7)	45.324 (7)	59.571	
	84	ALI ASKARI Ali		13.359 (7)	13.774 (9)		
	85	KHADEMI Ehsan					
	86	DANESHVAR KHORRAM Mohammad					
8	THA - Thai	iland	18.087 (5)	32.373 (8)	45.920 (8)	58.798	
	193	NIWANTI Jaturong		14.286 (9)	13.547 (4)		
	191	SIANGLAM Satjakul					
	194	ANGSUTHASAWIT Jai					
9	IND - India		18.656 (9)	32.396 (9)	46.862 (9)	57.616	
	69	APPOLONIOUS Appolonious		13.740 (8)	14.466 (10)		
	68	ESOW Esow					
	63	SINGH Ranjit					
10	HKG - Hor	ng Kong, China	20.218 (10)	35.163 (10)	48.830 (10)	55.294	
	34	LAU Wan Hei Victor		14.945 (10)	13.667 (7)		
	32	HO Burr					
	28	LAW Tsz Chun					

Qualification Rule:

The fastest two winning teams race for the gold and silver medals, and the other two winning teams race for the bronze medal. Others teams will be classified by their times in the Qualifying.







Jakarta International Velodrome



MON 27 AUG 2018



Results

Race distance: 3 laps

Rank	NOC / Name	Lap 1	Lap 2 Lap 1-2	Time Lap 2-3	Average Speed km/h	
------	---------------	-------	------------------	-----------------	--------------------------	--

Legend:

GR Games Record QB Qualified for Bronze QG Qualified for Gold













Race Analysis

Heat 1

INA - Indonesia				H	KG - Hong K	ong, Chin	а
Distance	Time	Rank	Lap Time	Distance	Time	Rank	Lap Time
125m	11.104	4		125m	12.467	10	
250m	18.122	6	18.122	250m	20.218	10	20.218
375m	24.675	5		375m	27.715	10	
500m	31.311	6	13.189	500m	35.163	10	14.945
625m	37.971	6		625m	42.126	10	
750m	44.859	5	13.548	750m	48.830	10	13.667

Heat 2

I TOUL E							
MAS - Malaysia				IF	RI - Islamic R	ep. of Irar	1
Distance	Time	Rank	Lap Time	Distance	Time	Rank	Lap Time
125m	11.043	3		125m	11.128	6	·
250m	17.726	3	17.726	250m	18.191	7	18.191
375m	24.132	2		375m	24.788	6	
500m	30.622	2	12.896	500m	31.550	7	13.359
625m	37.195	2		625m	38.342	7	
750m	43.934	1	13.312	750m	45.324	7	13.774

Heat 3

Ticut o	THA - Th	ailand		IND - India			
Distance	Time	Rank	Lap Time	Distance	Time	Rank	Lap Time
125m	11.113	5		125m	11.294	8	
250m	18.087	5	18.087	250m	18.656	9	18.656
375m	25.442	8		375m	25.475	9	
500m	32.373	8	14.286	500m	32.396	9	13.740
625m	39.129	8		625m	39.527	9	
750m	45.920	8	13.547	750m	46.862	9	14.466

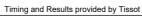
Heat 4

neal 4								
	CHN - C	hina		KAZ - Kazakhstan				
Distance	Time	Rank	Lap Time	Distance	Time	Rank	Lap Time	
125m	10.642	1		125m	11.192	7		
250m	17.514	1	17.514	250m	18.050	4	18.050	
375m	23.863	1		375m	24.554	4		
500m	30.350	1	12.836	500m	31.145	4	13.095	
625m	37.084	1		625m	37.870	5		
750m	43.996	2	13.646	750m	44.889	6	13.744	

Heat 5

	KOR - Repub	lic of Kore	ea		JPN - Ja	apan	
Distance	Time	Rank	Lap Time	Distance	Time	Rank	Lap Time
125m	10.787	2		125m	11.516	9	-
250m	17.620	2	17.620	250m	18.382	8	18.382
375m	24.254	3		375m	24.833	7	
500m	30.950	3	13.330	500m	31.294	5	12.912
625m	37.537	3		625m	37.799	4	
750m	44.224	3	13.274	750m	44.489	4	13.195





SWISS WATCHES SINCE 1853



Cycling Track

Men's Team Sprint





Results and Final Classification

Results and Final Classification

Race distance: 3 laps

World Record	41.871 GER - Germany	Aguascalientes (MEX)	5 DEC 2013
Asian Record	43.092 JPN - Japan	Aguascalientes (MEX)	5 DEC 2013
Games Record	43.934 MAS - Malaysia	Jakarta (INA)	27 AUG 2018

F	Rank	NOC / Name	Lap 1	Lap 2 Lap 1-2	Time Lap 2-3	Average Speed km/h
Final For G	old					
GOLD	1	CHN - China	17.579	30.453	44.160	61.141
		6 LI Jianxin		12.874	13.707	
		9 XU Chao				
		11 ZHOU Yu				
SILVER	2	MAS - Malaysia	17.799	30.944	44.598	60.541
		159 AWANG Mohd Azizulhasni		13.145	13.654	
		157 SAHROM Muhammad Shah Firdaus				
		162 MOHD ZONIS Muhammad Fadhil				
Final For B	Bronz	e				
BRONZE	3	JPN - Japan	17.789	30.665	43.899	61.505
		91 AMAGAI Kazuki		12.876	13.234	
		95 NITTA Yudai				
		93 FUKAYA Tomohiro				
	4	KOR - Republic of Korea	17.518	30.650	43.976	61.397
		122 SON Jeyong		13.132	13.326	
		131 SEOK Hyeyun				
		121 IM Chaebin				

Did not qualify for Final

5 INA - Indonesia

- 49 AKBAR Rio
- 52 ADMADI Puguh
- 55 KUSUMA Terry Yudha

6 KAZ - Kazakhstan

- 111 NALYOTOV Maxim
- 112 PONOMARYOV Sergey
- 110 VORZHEV Pavel

7 IRI - Islamic Rep. of Iran

- 84 ALI ASKARI Ali
- 85 KHADEMI Ehsan
- 86 DANESHVAR KHORRAM Mohammad

8 THA - Thailand

- 193 NIWANTI Jaturong
- 191 SIANGLAM Satjakul
- 194 ANGSUTHASAWIT Jai


9 IND - India

- 69 APPOLONIOUS Appolonious
- 68 ESOW Esow
- 63 SINGH Ranjit

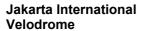
10 HKG - Hong Kong, China

- 34 LAU Wan Hei Victor
- 32 HO Burr
- 28 LAW Tsz Chun











Cycling Track

Men's Team Sprint





Results and Final Classification

Race distance: 3 laps

Results and Final Classification

Rank NOC / Name	Lap 1	Lap 2 Lap 1-2	Time Lap 2-3	Average Speed	
				km/h	

Note:

Riders are presented in their starting order













Race Analysis

GOLD

	CHN - C	hina			MAS - Ma	laysia	
Distance	Time	Rank	Lap Time	Distance	Time	Rank	Lap Time
125m	10.704	1		125m	11.070	2	
250m	17.579	1	17.579	250m	17.799	2	17.799
375m	23.920	1		375m	24.266	2	
500m	30.453	1	12.874	500m	30.944	2	13.145
625m	37.177	1		625m	37.611	2	
750m	44.160	1	13.707	750m	44.598	2	13.654

BRONZE

DRUNZE							
	JPN - Ja	apan		K	OR - Republ	ic of Kore	а
Distance	Time	Rank	Lap Time	Distance	Time	Rank	Lap Time
125m	10.970	2		125m	10.680	1	
250m	17.789	2	17.789	250m	17.518	1	17.518
375m	24.250	2		375m	24.013	1	
500m	30.665	2	12.876	500m	30.650	1	13.132
625m	37.174	1		625m	37.211	2	
750m	43.899	3	13.234	750m	43.976	4	13.326















Medallists

Medal	Name	NOC
GOLD	LEE Wai Sze	HKG - Hong Kong, China
SILVER	LEE Hyejin	KOR - Republic of Korea
BRONZE	CHO Sunyoung	KOR - Republic of Korea









Qualifying
Q1 LEE WS
Q2 LEE H
Q3 ZHONG T
Q4 CHO S

Q5 LEE HYJ Q6 LIN J Q7 PUTRI CD MAEDA K Q9 OHTA R Q10 MOHD ADNAN FS Q11 CHANG Y Q12 DEBORAH D. Q13 ROSIDI AA Q14 LUEKAJORN W Q15 RASEE P Q16 REJI A Q17 Q18 Q19 Q20 Q21 Q22 Q23 Q24 Q25 Q26 Q27

FRI 31 AUG 2018





Results Bracket

RASEE P Heat 3 ZHONG T LUEKAJORN W Heat 4 CHO S ROSIDI AA Heat 5 LEE HYJ DEBORAH D. Heat 6 LIN J CHANG Y Heat 7	Heat 2 H RI CD Heat 3	LEE WS CHO S Heat LEE H ZHONG T	LEE WS
LEE WS REJI A Heat 2 LEE H RASEE P Heat 3 ZHONG T LUEKAJORN W Heat 4 CHO S ROSIDI AA Heat 5 LEE HYJ DEBORAH D. Heat 6 LIN J CHANG Y Heat 7	WS AR Heat 2 H RI CD Heat 3	CHO S Heat LEE H	LEE WS
REJI A Heat 2 LEE Heat 3 ZHONG T LUEKAJORN W Heat 4 CHO S ROSIDI AA Heat 5 LEE CHOS LEE LIN . CHOS LEE LIN . CHOS LEE LIN . CHOS LEE CHOS LEE CHOS CH	WS AR Heat 2 H RI CD Heat 3	CHO S Heat LEE H	LEE WS
REJI A Heat 2 LEE H RASEE P Heat 3 ZHONG T LUEKAJORN W Heat 4 CHO S ROSIDI AA Heat 5 LEE HYJ DEBORAH D. Heat 6 LIN J CHANG Y Heat 7	WS AR Heat 2 H RI CD Heat 3	CHO S Heat LEE H	LEE WS
REJI A Heat 2 LEE H RASEE P Heat 3 ZHONG T LUEKAJORN W Heat 4 CHO S ROSIDI AA Heat 5 LEE HYJ DEBORAH D. Heat 6 LIN J CHANG Y Heat 7	WS AR Heat 2 H RI CD Heat 3	CHO S Heat LEE H	LEE WS
Heat 2 LEE H RASEE P Heat 3 ZHONG T LUEKAJORN W Heat 4 CHO S ROSIDI AA Heat 5 LEE HYJ DEBORAH D. Heat 6 LIN J CHANG Y Heat 7	WS AR Heat 2 H RI CD Heat 3	CHO S Heat LEE H	LEE WS
Heat 3 ZHONG T LUEKAJORN W Heat 4 CHO S ROSIDI AA Heat 5 LEE HYJ DEBORAH D. Heat 6 LIN J CHANG Y Heat 7	WS AR Heat 2 H RI CD Heat 3	CHO S Heat LEE H	LEE WS
LEE H RASEE P Heat 3 ZHONG T LUEKAJORN W Heat 4 CHO S ROSIDI AA Heat 5 LEE HYJ DEBORAH D. Heat 6 LIN J CHANG Y Heat 7	Heat 2 H RI CD Heat 3	CHO S Heat LEE H	LEE WS
Heat 3 ZHONG T LUEKAJORN W Heat 4 CHO S ROSIDI AA Heat 5 LEE HYJ DEBORAH D. Heat 6 LIN J CHANG Y Heat 7	H RI CD Heat 3	CHO S Heat LEE H	LEE WS
Heat 3 ZHONG T LUEKAJORN W Heat 4 CHO S ROSIDI AA Heat 5 LEE HYJ DEBORAH D. Heat 6 LIN J CHANG Y Heat 7	H RI CD Heat 3	Heat	LEE H
ZHONG T LUEKAJORN W Heat 4 CHO S ROSIDI AA Heat 5 LEE HYJ DEBORAH D. Heat 6 LIN J CHANG Y Heat 7	Heat 3	LEE H	LEE H
LUEKAJORN W Heat 4 CHO S ROSIDI AA Heat 5 LEE HYJ DEBORAH D. Heat 6 LIN J CHANG Y Heat 7	NG T	LEE H	LEEH
Heat 4 CHO S ROSIDI AA Heat 5 LEE HYJ DEBORAH D. Heat 6 LIN J CHANG Y Heat 7	NG T	ZHONG T	_
CHO S ROSIDI AA Heat 5 LEE HYJ DEBORAH D. Heat 6 LIN J CHANG Y Heat 7			
Heat 5 LEE HYJ DEBORAH D. Heat 6 LIN J CHANG Y Heat 7		1	
LEE HYJ DEBORAH D. Heat 6 LIN J CHANG Y Heat 7	Heat 4		0110.0
LEE HYJ DEBORAH D. Heat 6 LIN J CHANG Y Heat 7			CHO S
Heat 6 LIN J CHANG Y Heat 7	HYJ		ZHONG T
LIN J CHANG Y Heat 7			
CHANG Y Heat 7			
Heat 7			
PUTRI CD			
MOHD ADNAN FS			
Heat 8			
MAEDA K			
OHTA R			
		140	ch heat is bolded listed in rank order

Communiqué approved by the Secretary of the Commissaires Panel:

TISSOT



Q28





THU 30 AUG 2018







Results

Race distance: 200m flying start (3.5 laps)

World Record	10.384 VOGEL Kristina	GER Aguascalientes (MEX)	7 DEC 2013
Asian Record	10.573 ZHONG Tianshi	CHN Aguascalientes (MEX)	18 JAN 2013
Games Record	10.780 ZHONG Tianshi	CHN Incheon (KOR)	23 SEP 2014

Rank	Race Number	Name	NOC	100m	Time 100-200	Average Speed km/h	
1	38	LEE Wai Sze	НКС	5.190 (1)	10.583 5.393 (1)	68.034	GR
2	135	LEE Hyejin	KOR	5.328 (2)	10.815 5.487 (3)	66.574	
3	21	ZHONG Tianshi	CHN	5.361 (3)	10.840 5.479 (2)	66.421	
4	141	CHO Sunyoung	KOR	5.416 (4)	10.957 5.541 (4)	65.711	
5	39	LEE Hoi Yan Jessica	HKG	5.427 (5)	11.027 5.600 (5)	65.294	
6	22	LIN Junhong	CHN	5.475 (6)	11.103 5.628 (7)	64.847	
7	58	PUTRI Crismonita Dwi	INA	5.518 (7)	11.139 5.621 (6)	64.638	
8	101	MAEDA Kayono	JPN	5.547 (8)	11.305 5.758 (8)	63.689	
9	103	OHTA Riyu	JPN	5.585 (9)	11.360 5.775 (9)	63.380	
10	164	MOHD ADNAN Farina Shawati	MAS	5.714 (10)	11.623 5.909 (10)	61.946	
11	207	CHANG Yao	TPE	5.724 (11)	11.659 5.935 (11)	61.755	
12	71	DEBORAH Deborah	IND	5.789 (12)	11.775 5.986 (12)	61.146	
13	163	ROSIDI Anis Amira	MAS	5.804 (13)	11.858 6.054 (13)	60.719	
14	199	LUEKAJORN Watinee	THA	5.873 (14)	11.962 6.089 (14)	60.191	
15	200	RASEE Pannaray	THA	5.911 (15)	12.117 6.206 (15)	59.421	
16	72	REJI Aleena	IND	6.013 (16)	12.339 6.326 (16)	58.352	

Qualification Rule:

Top 16 riders qualify for 1/8 Finals.

Legend:

GR Games Record

SWISS WATCHES SINCE 1853











THU 30 AUG 2018



Results

Race distance: 3 laps

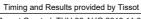
	Rank	Race Number	Name	NOC	
				200m Time:	11.895
Heat 1				Average Speed km/h:	60.530
	1	38	LEE Wai Sze	HKG	Winner
	2		REJI Aleena	IND	+0.852
Heat 2				200m Time:	12.878
neal Z				Average Speed km/h:	55.909
	1		LEE Hyejin	KOR	Winner
	2	200	RASEE Pannaray	THA	+0.867
				200m Time:	11.920
Heat 3				Average Speed km/h:	60.403
	1	21	ZHONG Tianshi	CHN	Winner
	2	199	LUEKAJORN Watinee	THA	+0.334
				200m Time:	11.491
Heat 4				Average Speed km/h:	62.658
	1	141	CHO Sunyoung	KOR	Winner
	2	163	ROSIDI Anis Amira	MAS	+0.351
				200m Time:	11.467
Heat 5				Average Speed km/h:	62.789
	1	39	LEE Hoi Yan Jessica	HKG	Winner
	2	71	DEBORAH Deborah	IND	+0.703
				200m Time:	11.596
Heat 6				Average Speed km/h:	62.090
	1	22	LIN Junhong	CHN	Winner
	2	207	CHANG Yao	TPE	+0.102
				200m Time:	11.606
Heat 7				Average Speed km/h:	62.037
	1	58	PUTRI Crismonita Dwi	INA	Winner
	2	164	MOHD ADNAN Farina Shawati	MAS	+0.204
				200m Time:	11.464
Heat 8				Average Speed km/h:	62.805
	1	103	OHTA Riyu	JPN	Winner
	2	101	MAEDA Kayono	JPN	+0.246

Qualification Rule:

The winner of each heat qualifies to the Quarterfinals.

Note:

The average speed is taken over the last 200m.

















Results


Race distance: 3 laps

Rank	Race Number	Name	NOC	1st Race	2nd Race	Decider
			Average Speed km/h:	63.436	62.932	
1	38	LEE Wai Sze	HKG	Winner	Winner	
2	103	OHTA Riyu	JPN	+0.183	+0.175	
			200m Time:	11.524	11.136	
			Average Speed km/h:	62.478	64.655	
1	135	LEE Hyejin	KOR	Winner	Winner	
2	58	PUTRI Crismonita Dwi	INA	+0.084	+0.084	
			200m Time:	11.776	11.887	
			Average Speed km/h:	61.141	60.570	
1	21	ZHONG Tianshi	CHN	Winner	Winner	
2	22	LIN Junhong	CHN	+0.092	+0.118	
			200m Time:	11.529	11.499	11.653
			Average Speed km/h:	62.451	62.614	61.787
1	141	CHO Sunyoung	KOR	Winner	+0.037	Winner
2	39	LEE Hoi Yan Jessica	HKG	+0.123	Winner	+0.042
	1 2 1 2 1 2 1	1 38 2 103 1 135 2 58 1 2 22 1 1 1 141	1 38 LEE Wai Sze 2 103 OHTA Riyu 1 135 LEE Hyejin 2 58 PUTRI Crismonita Dwi 1 21 ZHONG Tianshi 2 22 LIN Junhong	Number Name Number Number Number	Number N	Number Number Number Number Number Number Race Race

Qualification Rule:

The winner of each heat qualifies to the Semifinals.











Results

Race distance: 3 laps

	Rank	Race Number	Name	NOC	1st Race	2nd Race	Decider
				200m Time:	11.679	11.295	
Heat 1				Average Speed km/h:	61.649	63.745	
	1	38	LEE Wai Sze	HKG	Winner	Winner	
	2	141	CHO Sunyoung	KOR	+0.623	+0.522	
				200m Time:	11.634	11.466	11.760
Heat 2				Average Speed km/h:	61.888	62.794	61.224
	1	135	LEE Hyejin	KOR	+0.000	Winner	Winner
	2	21	ZHONG Tianshi	CHN	Winner	+0.004	+0.077

Qualification Rule:

The winners race for the gold and silver medals. The losers race for the bronze medal.







Cycling Track

Women's Sprint





Results and Final Classification

Race distance: 3 laps

Results and Final Classification

	Rank	Race Number	Name	NOC	1st Race	2nd Race	Decider
				200m Time:	11.487	11.157	
Final For Gold				Average Speed km/h:	62.680	64.533	
GOLD	1	38	LEE Wai Sze	HKG	Winner	Winner	
SILVER	2	135	LEE Hyejin	KOR	+0.473	+0.351	
				200m Time:	11.256	11.634	11.393
Final For Bronze				Average Speed km/h:	63.966	61.888	63.197
BRONZE	3	141	CHO Sunyoung	KOR	+0.080	Winner	Winner
	4	21	ZHONG Tianshi	CHN	Winner	+0.024	+0.011
				200m Time:			
Did not qualify for	r semifina	ıls		Average Speed km/h:			
	5	39	LEE Hoi Yan Jessica	HKG			
	6	22	LIN Junhong	CHN			
	7	58	PUTRI Crismonita Dwi	INA			
	8	103	OHTA Riyu	JPN			
				200m Time:			
Did not qualify for	r 1/4 finals	S		Average Speed km/h:			
	9	101	MAEDA Kayono	JPN			
	10	164	MOHD ADNAN Farina Shawati	MAS			
	11	207	CHANG Yao	TPE			
	12	71	DEBORAH Deborah	IND			
	13	163	ROSIDI Anis Amira	MAS			
	14	199	LUEKAJORN Watinee	THA			
	15	200	RASEE Pannaray	THA			
	16	72	REJI Aleena	IND			
















Medallists

Medal	Name	NOC
GOLD	LEE Wai Sze	HKG - Hong Kong, China
SILVER	LEE Hyejin	KOR - Republic of Korea
BRONZE	ZHONG Tianshi	CHN - China









Results

Race distance: 6 laps

Rani	Race Number	Name	NOC	Time Behind
leat 1			200m Time: Average Speed km/h:	11.004 65.431
	1 00	LEE Well One		05.431
	1 38	LEE Wai Sze	HKG	.0.404
	2 141	CHO Sunyoung	KOR	+0.131
	3 163	ROSIDI Anis Amira	MAS	+1.588
	4 71	DEBORAH Deborah	IND	+1.796
;	5 207	CHANG Yao	TPE	+1.944
			200m Time:	11.958
leat 2			Average Speed km/h:	60.211
	1 135	LEE Hyejin	KOR	
:	2 21	ZHONG Tianshi	CHN	+0.027
;	39	LEE Hoi Yan Jessica	HKG	+0.075
4	103	OHTA Riyu	JPN	+0.252
	5 57	NOVANDA Elga Kharisma	INA	+0.464
(5 199	LUEKAJORN Watinee	THA	+0.727
			200m Time:	12.015
leat 3			Average Speed km/h:	59.925
•	1 58	PUTRI Crismonita Dwi	INA	
:	2 22	LIN Junhong	CHN	+0.061
;	3 164	MOHD ADNAN Farina Shawati	MAS	+0.112
4	4 200	RASEE Pannaray	THA	+0.117
;	5 73	CHANU Sonali	IND	+0.350
(3 101	MAEDA Kayono	JPN	+0.377

Qualification Rule:

The first two riders in each heat qualify to the Second round, all other riders advance to the First round repechages.

No 200 RASEE P (THA)
Warning for deliberately riding on the blue band during the race










Cycling Track

Women's Keirin





Results

Race distance: 6 laps

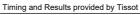
Rank	Race Number	Name	NOC	Time Behind
			200m Time:	11.865
leat 1			Average Speed km/h:	60.683
1	103	OHTA Riyu	JPN	
2	57	NOVANDA Elga Kharisma	INA	+0.994
3	163	ROSIDI Anis Amira	MAS	+1.207
4	73	CHANU Sonali	IND	+1.286
5	200	RASEE Pannaray	THA	+7.448
			200m Time:	11.899
leat 2			Average Speed km/h:	60.509
1	39	LEE Hoi Yan Jessica	HKG	
2	207	CHANG Yao	TPE	+0.107
3	164	MOHD ADNAN Farina Shawati	MAS	+0.209
4	101	MAEDA Kayono	JPN	+0.769
5	71	DEBORAH Deborah	IND	+1.112
6	199	LUEKAJORN Watinee	THA	+1.953

The first three riders in each heat qualify to the Second round.

No 57 NOVANDA EK (INA)

Warning for entering the sprinter's lane when the opponent was already there







Palembang

TUE 28 AUG 2018





Results

Race distance: 6 laps

Ra	ank N	Race umber	Name	NOC	Time Behind
				200m Time:	11.496
leat 1				Average Speed km/h:	62.630
	1	38	LEE Wai Sze	HKG	
	2	21	ZHONG Tianshi	CHN	+0.068
	3	141	CHO Sunyoung	KOR	+0.383
	4	103	OHTA Riyu	JPN	+0.468
	5	57	NOVANDA Elga Kharisma	INA	+1.213
	6	164	MOHD ADNAN Farina Shawati	MAS	REL
				200m Time:	11.497
leat 2				Average Speed km/h:	62.625
	1	135	LEE Hyejin	KOR	
	2	39	LEE Hoi Yan Jessica	HKG	+0.201
	3	22	LIN Junhong	CHN	+0.284
	4	58	PUTRI Crismonita Dwi	INA	+0.285
	5	163	ROSIDI Anis Amira	MAS	+0.340
	6	207	CHANG Yao	TPE	+0.550

Qualification Rule:

The first three riders in each heat qualify to final 1-6, all other riders advance to final 7-12.

No 141 CHO S (KOR)
Warning for not holding his/her line during the final sprint

No 164 MOHD ADNAN FS (MAS)

Relegation for entering the sprinter's lane when the opponent was already there

Legend:

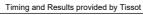
REL Relegated

TISSOT

SWISS WATCHES SINCE 1853









Jakarta

Palembang

TUE 28 AUG 2018

Cycling Track

Women's Keirin





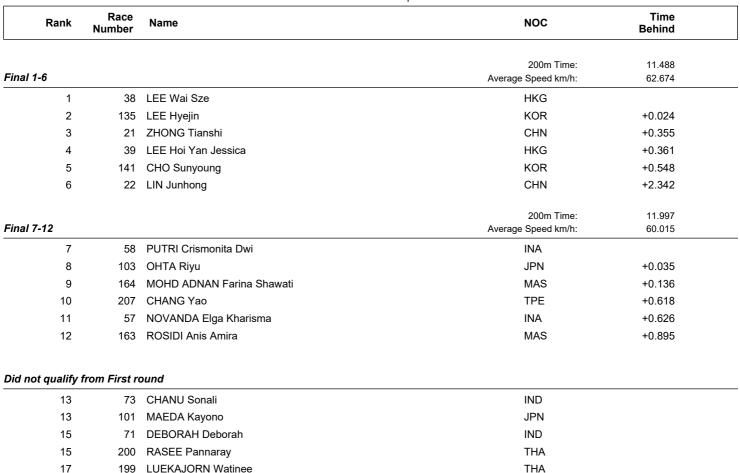
REVISED

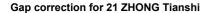
29 AUG 8:56

Results and Final Classification

Results


Race distance: 6 laps













WED 29 AUG 2018







Medallists

Medal	Name	NOC
GOLD	KAJIHARA Yumi	JPN - Japan
SILVER	HUANG Ting Ying	TPE - Chinese Taipei
BRONZE	KIM Youri	KOR - Republic of Korea



WED 29 AUG 2018

Cycling Track

Women's Omnium





REVISED Final Classification 30 AUG 8:27

	_				_		Sub	Points Race 4/4 (80 Laps - 20 Km)											
Rank	Race No.	Name	NOC	Scratch Race 1\4		Elimination Race 3\4	Total	Sprint Points						Lap Po	Lap Points		Total Points		
	140.			Nuoc 114	INDEE ZIT	Nace 514	Points	1	2	3	4	5	6	7	8	+	-	Order	1 Onits
1	100	KAJIHARA Yumi	JPN	36 (3)	40 (1)	40 (1)	116 (1)		5	1	5	3	3	3	2			4	138
2	206	HUANG Ting Ying	TPE	38 (2)	38 (2)	38 (2)	114 (2)		2	2	3	2	1	2				7	126
3	136	KIM Youri	KOR	34 (4)	36 (3)	36 (3)	106 (3)	5	3	3		1	2	1				5	121
4	165	SOM NET Ju Pha	MAS	32 (5)	32 (5)	32 (5)	96 (4)				2					20		6	118
5	20	WANG Xiaofei	CHN	28 (7)	30 (6)	34 (4)	92 (5)	2		5	1	5	5		6			2	116
6	59	PRIATNA Ayustina Delia	INA	22 (10)	24 (9)	26 (8)	72 (10)	3	1						10	20		1	106
7	217	BAYMETOVA Renata	UZB	40 (1)	22 (10)	22 (10)	84 (8)									20		9	104
8	198	MANEEPHAN Jutatip	THA	30 (6)	26 (8)	30 (6)	86 (7)							5		20	20	10	91
9	179	LUO Yiwei	SGP	20 (11)	28 (7)	24 (9)	72 (9)	1							4		20	3	57
10	149	AU Hoi lan	MAC	18 (12)	18 (12)	20 (11)	56 (12)										20	8	36
11	74	DEVI Monorama	IND	24 (9)	20 (11)	18 (12)	62 (11)										40		22
	42	DIAO Xiaojuan	HKG	26 (8)	34 (4)	28 (7)	88 (6)											DNF	DNF
								Elapsed Time: 27:29 - Average Speed: 43.652km/h											

NOTES

Points scale for the first three phases: 1st: 40 points, 2nd: 38 points, 3rd: 36 points, etc.

Legend:

CTRWOMNIUM-----

Did Not Finish Points lost Points gained DNF nn (x) Points (Rank) No. Number OK Rank

Ranking correction for 74 DEVI Monorama


Timing and Results provided by Tissot

Report Created THU 30 AUG 2018 8:27





WED 29 AUG 2018



Results

Race distance: 30 laps (7.5km)

Elapsed time: 10:58 Average Speed: 40.995km/h

Rank	Race Number	Name	NOC	Laps Down
1	217	BAYMETOVA Renata	UZB	
2	206	HUANG Ting Ying	TPE	-1
3	100	KAJIHARA Yumi	JPN	-1
4	136	KIM Youri	KOR	-1
5	165	SOM NET Ju Pha	MAS	-1
6	198	MANEEPHAN Jutatip	THA	-1
7	20	WANG Xiaofei	CHN	-1
8	42	DIAO Xiaojuan	HKG	-1
9	74	DEVI Monorama	IND	-1
10	59	PRIATNA Ayustina Delia	INA	-1
11	179	LUO Yiwei	SGP	-1
12	149	AU Hoi lan	MAC	-1





Jakarta International Velodrome



WED 29 AUG 2018





Results

Race distance: 30 laps (7.5km)

Elapsed time: 9:18 Average Speed: 48.382km/h

Rank	Race	Name	NOC	On sints West	Finish		Lap P	oints	Total
Rank	No.	Name	NOC	Sprints Won	Order	+	-	Balance	Points
1	100	KAJIHARA Yumi	JPN	13, 14, 15, 16, 17, 18, 19, 20, 21, 22, 23, 24, 26	1				13
2	206	HUANG Ting Ying	TPE	1, 2, 3, 4, 5, 6, 8, 10, 12	11				9
3	136	KIM Youri	KOR	7, 9, 11	12				3
4	42	DIAO Xiaojuan	HKG		2				0
5	165	SOM NET Ju Pha	MAS		3				0
6	20	WANG Xiaofei	CHN		4				0
7	179	LUO Yiwei	SGP		5				0
8	198	MANEEPHAN Jutatip	THA		6				0
9	59	PRIATNA Ayustina Delia	INA		7				0
10	217	BAYMETOVA Renata	UZB		10		20	-20	-20
11	74	DEVI Monorama	IND		8		40	-40	-40
12	149	AU Hoi lan	MAC		9		40	-40	-40

Lege	nd:					
_	Points lost	+	Points gained	No.	Number	










WED 29 AUG 2018



Results

Wed 29 Aug 2018

Elapsed time: 8:43 Average Speed: 44.741km/h

Rank	Race Number	Name	NOC
1	100	KAJIHARA Yumi	JPN
2	206	HUANG Ting Ying	TPE
3	136	KIM Youri	KOR
4	20	WANG Xiaofei	CHN
5	165	SOM NET Ju Pha	MAS
6	198	MANEEPHAN Jutatip	THA
7	42	DIAO Xiaojuan	HKG
8	59	PRIATNA Ayustina Delia	INA
9	179	LUO Yiwei	SGP
10	217	BAYMETOVA Renata	UZB
11	149	AU Hoi lan	MAC
12	74	DEVI Monorama	IND





Jakarta International Velodrome



WED 29 AUG 2018







Results

REVISED 30 AUG 8:29

Race distance: 80 laps (20km) with 8 sprints

Elapsed time: 27:29 Average Speed: 43.652km/h

David	Race	Name	NOO			Spr	int I	Nun	nbe	r		Finish	ı	Lap P	oints	Total
Rank	No.	Name	NOC	1	2	3	4	5	6	7	8	Order	+	-	Balance	Points
1	59	PRIATNA Ayustina Delia	INA	3	1						10	1	20		20	34
2	20	WANG Xiaofei	CHN	2		5	1	5	5		6	2				24
3	100	KAJIHARA Yumi	JPN		5	1	5	3	3	3	2	4				22
4	165	SOM NET Ju Pha	MAS				2					6	20		20	22
5	217	BAYMETOVA Renata	UZB									9	20		20	20
6	136	KIM Youri	KOR	5	3	3		1	2	1		5				15
7	206	HUANG Ting Ying	TPE		2	2	3	2	1	2		7				12
8	198	MANEEPHAN Jutatip	THA							5		10	20	20	0	5
9	179	LUO Yiwei	SGP	1							4	3		20	-20	-15
10	149	AU Hoi lan	MAC									8		20	-20	-20
11	74	DEVI Monorama	IND											40	-40	-40
	42	DIAO Xiaojuan	HKG													DNF


Legend:										
-	Points lost	+	Points gained	DNF	Did Not Finish	No.	Number			

Ranking correction for 74 DEVI Monorama

Timing and Results provided by Tissot









Cycling Track

Women's 3000m Individual Pursuit





Medallists

Medal	Name	NOC
GOLD	LEE Jumi	KOR - Republic of Korea
SILVER	WANG Hong	CHN - China
BRONZE	HUANG Ting Ying	TPE - Chinese Taipei









Jakarta

Palembang 2018

Cycling Track

Qualifying

Women's 3000m Individual Pursuit





Results

Race distance: 3000m

World Record	3:20.060 DYGERT Chloe	USA	Apeldoorn (NED)	3 MAR 2018
Asian Record	3:34.198 LEE Jumi	KOR	Nilai (MAS)	18 FEB 2018
Games Record	3:37.105 JIANG Fan	CHN	Guangzhou (CHN)	14 NOV 2010

Rank	Race Number	Name	NOC	1000m	2000m 1000-2000	Time 2000-3000	Average Speed km/h	
1	137	LEE Jumi	KOR	1:13.706 (1)	2:23.057 (1)	3:33.048	50.693	AR
					1:09.351 (1)	1:09.991 (1)		
2	19	WANG Hong	CHN	1:16.062 (4)	2:27.133 (2)	3:40.967	48.876	
					1:11.071 (2)	1:13.834 (2)		
3	59	PRIATNA Ayustina Delia	INA	1:15.552 (3)	2:29.379 (4)	3:43.387	48.347	
					1:13.827 (5)	1:14.008 (3)		
4	206	HUANG Ting Ying	TPE	1:14.331 (2)	2:27.227 (3)	3:43.917	48.232	
					1:12.896 (3)	1:16.690 (4)		
5	43	LEUNG Bo Yee	HKG	1:17.278 (6)	2:30.827 (5)	3:47.570	47.458	
					1:13.549 (4)	1:16.743 (5)		
6	102	NAKAMURA Kisato	JPN	1:16.442 (5)	2:31.475 (6)	3:50.604	46.834	
					1:15.033 (7)	1:19.129 (8)		
7	179	LUO Yiwei	SGP	1:18.187 (7)	2:32.823 (7)	3:51.700	46.612	
					1:14.636 (6)	1:18.877 (7)		
8	202	NUNTANA Supuksorn	THA	1:19.421 (8)	2:35.757 (8)	3:52.834	46.385	
					1:16.336 (8)	1:17.077 (6)		
9	217	BAYMETOVA Renata	UZB	1:23.140 (10)	2:41.028 (10)	4:02.416	44.552	
					1:17.888 (9)	1:21.388 (9)		
10	76	ELANGBAM Chaoba Devi	IND	1:20.013 (9)	2:41.007 (9)	4:05.298	44.028	
					1:20.994 (10)	1:24.291 (10)		

Qualification Rule:

Fastest 2 riders race for Gold, and 3rd and 4th riders race for Bronze.

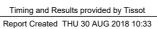
No 179 LUO Y (SGP) Warning for being late at the start-line

Legend:

Asian Record

SWISS WATCHES SINCE 1853

SsangYong Information & Communications Corp.





Cycling Track

Women's 3000m Individual Pursuit





Race Analysis

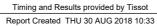
Heat 1

Heat 1							
	43 LEUNG Bo	Yee - HKG	i	76 EL	ANGBAM Ch	aoba Devi	- IND
Distance	Time	Rank	Lap Time	Distance	Time	Rank	Lap Time
125m	14.730	7		125m	15.105	8	
250m	23.873	7	23.873	250m	24.563	10	24.563
375m	32.718	6		375m	33.676	10	
500m	41.575	6	17.702	500m	42.755	9	18.192
625m	50.457	6		625m	51.951	9	
750m	59.353	6	17.778	750m	1:01.235	9	18.480
875m	1:08.293	6		875m	1:10.573	9	
1000m	1:17.278	6	17.925	1000m	1:20.013	9	18.778
1125m	1:26.322	6		1125m	1:29.569	9	
1250m	1:35.408	6	18.130	1250m	1:39.303	9	19.290
1375m	1:44.540	6		1375m	1:49.246	9	
1500m	1:53.724	6	18.316	1500m	1:59.350	9	20.047
1625m	2:02.974	6		1625m	2:09.635	9	
1750m	2:12.243	6	18.519	1750m	2:20.039	9	20.689
1875m	2:21.525	5		1875m	2:30.519	9	
2000m	2:30.827	5	18.584	2000m	2:41.007	9	20.968
2125m	2:40.299	5		2125m	2:51.350	10	
2250m	2:49.708	5	18.881	2250m	3:01.744	10	20.737
2375m	2:59.188	5		2375m	3:12.198	10	
2500m	3:08.745	5	19.037	2500m	3:22.775	10	21.031
2625m	3:18.355	5		2625m	3:33.382	10	
2750m	3:28.054	5	19.309	2750m	3:44.001	10	21.226
2875m	3:37.785	5		2875m	3:54.626	10	
3000m	3:47.570	5	19.516	3000m	4:05.298	10	21.297

Heat 2

neal 2	179 LUO Yiv	vei - SGP		202 N	NUNTANA Su	puksorn -	THA
Distance	Time	Rank	Lap Time	Distance	Time	Rank	Lap Time
125m	15.438	10		125m	15.219	9	
250m	24.432	8	24.432	250m	24.506	9	24.506
375m	33.212	7		375m	33.452	9	
500m	42.035	7	17.603	500m	42.382	8	17.876
625m	50.972	7		625m	51.449	8	
750m	1:00.008	7	17.973	750m	1:00.667	8	18.285
875m	1:09.101	7		875m	1:10.026	8	
1000m	1:18.187	7	18.179	1000m	1:19.421	8	18.754
1125m	1:27.332	7		1125m	1:28.923	8	
1250m	1:36.566	7	18.379	1250m	1:38.468	8	19.047
1375m	1:45.809	7		1375m	1:47.973	8	
1500m	1:55.142	7	18.576	1500m	1:57.543	8	19.075
1625m	2:04.553	7		1625m	2:07.120	8	
1750m	2:13.939	7	18.797	1750m	2:16.679	8	19.136
1875m	2:23.364	7		1875m	2:26.229	8	
2000m	2:32.823	7	18.884	2000m	2:35.757	8	19.078
2125m	2:42.390	7		2125m	2:45.304	8	
2250m	2:52.045	7	19.222	2250m	2:54.881	8	19.124
2375m	3:01.851	7		2375m	3:04.478	8	
2500m	3:11.705	7	19.660	2500m	3:14.190	8	19.309
2625m	3:21.618	7		2625m	3:23.870	8	
2750m	3:31.625	7	19.920	2750m	3:33.491	8	19.301
2875m	3:41.624	7		2875m	3:43.131	8	
3000m	3:51.700	7	20.075	3000m	3:52.834	8	19.343





Cycling Track

Women's 3000m Individual Pursuit





Race Analysis

Heat 3

Heat 3							
	6 HUANG Tin				NAKAMURA		
Distance	Time	Rank	Lap Time	Distance	Time	Rank	Lap Time
125m	14.098	1		125m	14.215	3	
250m	23.200	3	23.200	250m	23.169	2	23.169
375m	31.785	3		375m	31.891	4	
500m	40.199	2	16.999	500m	40.605	4	17.436
625m	48.552	2		625m	49.439	4	
750m	57.066	2	16.867	750m	58.388	4	17.783
875m	1:05.660	2		875m	1:07.360	5	
1000m	1:14.331	2	17.265	1000m	1:16.442	5	18.054
1125m	1:23.134	2		1125m	1:25.540	5	
1250m	1:32.005	2	17.674	1250m	1:34.706	5	18.264
1375m	1:40.968	2		1375m	1:43.926	5	
1500m	1:50.057	2	18.052	1500m	1:53.232	5	18.526
1625m	1:59.207	2		1625m	2:02.649	5	
1750m	2:08.439	2	18.382	1750m	2:12.129	5	18.897
1875m	2:17.821	2		1875m	2:21.747	6	
2000m	2:27.227	3	18.788	2000m	2:31.475	6	19.346
2125m	2:36.706	3		2125m	2:41.233	6	
2250m	2:46.306	3	19.079	2250m	2:51.046	6	19.571
2375m	2:55.870	3		2375m	3:00.940	6	
2500m	3:05.440	3	19.134	2500m	3:10.825	6	19.779
2625m	3:15.014	3		2625m	3:20.744	6	
2750m	3:24.618	3	19.178	2750m	3:30.723	6	19.898
2875m	3:34.241	4		2875m	3:40.670	6	
3000m	3:43.917	4	19.299	3000m	3:50.604	6	19.881

Heat 4

	19 WANG Ho	ng - CHN		217	BAYMETOVA	Renata -	UZB
Distance	Time	Rank	Lap Time	Distance	Time	Rank	Lap Time
125m	14.331	4		125m	14.569	5	
250m	23.500	5	23.500	250m	23.866	6	23.866
375m	32.366	5		375m	33.325	8	
500m	41.159	5	17.659	500m	43.119	10	19.253
625m	49.915	5		625m	53.115	10	
750m	58.610	5	17.451	750m	1:03.166	10	20.047
875m	1:07.307	4		875m	1:13.183	10	
1000m	1:16.062	4	17.452	1000m	1:23.140	10	19.974
1125m	1:24.781	4		1125m	1:33.001	10	
1250m	1:33.528	3	17.466	1250m	1:42.783	10	19.643
1375m	1:42.540	3		1375m	1:52.355	10	
1500m	1:51.442	3	17.914	1500m	2:01.831	10	19.048
1625m	2:00.306	3		1625m	2:11.448	10	
1750m	2:09.168	3	17.726	1750m	2:21.218	10	19.387
1875m	2:18.112	3		1875m	2:31.099	10	
2000m	2:27.133	2	17.965	2000m	2:41.028	10	19.810
2125m	2:36.196	2		2125m	2:51.118	9	
2250m	2:45.324	2	18.191	2250m	3:01.307	9	20.279
2375m	2:54.525	2		2375m	3:11.564	9	
2500m	3:03.840	2	18.516	2500m	3:21.864	9	20.557
2625m	3:13.139	2		2625m	3:32.129	9	
2750m	3:22.453	2	18.613	2750m	3:42.314	9	20.450
2875m	3:31.733	2		2875m	3:52.408	9	
3000m	3:40.967	2	18.514	3000m	4:02.416	9	20.102





CTRWPURSUIT-----QUAL000100--_77A 1.0

Cycling Track

Qualifying

Women's 3000m Individual Pursuit





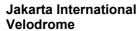
Race Analysis

Heat 5

Tieat 5	137 LEE Jui	mi - KOR		59 PF	RIATNA Ayus	tina Delia	- INA
Distance	Time	Rank	Lap Time	Distance	Time	Rank	Lap Time
125m	14.123	2		125m	14.707	6	
250m	22.918	1	22.918	250m	23.295	4	23.295
375m	31.478	1		375m	31.697	2	
500m	39.896	1	16.978	500m	40.200	3	16.905
625m	48.306	1		625m	48.849	3	
750m	56.730	1	16.834	750m	57.620	3	17.420
875m	1:05.190	1		875m	1:06.537	3	
1000m	1:13.706	1	16.976	1000m	1:15.552	3	17.932
1125m	1:22.274	1		1125m	1:24.631	3	
1250m	1:30.867	1	17.161	1250m	1:33.802	4	18.250
1375m	1:39.514	1		1375m	1:42.970	4	
1500m	1:48.216	1	17.349	1500m	1:52.167	4	18.365
1625m	1:56.925	1		1625m	2:01.439	4	
1750m	2:05.641	1	17.425	1750m	2:10.745	4	18.578
1875m	2:14.344	1		1875m	2:20.048	4	
2000m	2:23.057	1	17.416	2000m	2:29.379	4	18.634
2125m	2:31.753	1		2125m	2:38.712	4	
2250m	2:40.479	1	17.422	2250m	2:48.117	4	18.738
2375m	2:49.189	1		2375m	2:57.462	4	
2500m	2:57.856	1	17.377	2500m	3:06.789	4	18.672
2625m	3:06.637	1		2625m	3:16.052	4	
2750m	3:15.359	1	17.503	2750m	3:25.189	4	18.400
2875m	3:24.133	1		2875m	3:34.233	3	
3000m	3:33.048	1	17.689	3000m	3:43.387	3	18.198









Cycling Track

Women's 3000m Individual Pursuit

Results and Final Classification





Race distance: 3000m

Results and Final Classification

World Record	3:20.060 DYGERT Chloe	USA	Apeldoorn (NED)	3 MAR 2018
Asian Record	3:33.048 LEE Jumi	KOR	Jakarta (INA)	30 AUG 2018
Games Record	3:33.048 LEE Jumi	KOR	Jakarta (INA)	30 AUG 2018

	Rank	Race Number	Name	NOC	1000m	2000m 1000-2000	Time 2000-3000	Average Speed km/h
GOLD	1	137	LEE Jumi	KOR	1:13.967 (1)	2:23.078 (1)		
						1:09.111 (1)		
SILVER	2	19	WANG Hong	CHN	1:15.700 (2)	2:30.053 (2)	OVL	
						1:14.353 (2)		
BRONZE	∃ 3	206	HUANG Ting Ying	TPE	1:14.423 (1)	2:26.203 (1)	3:45.449	47.904
						1:11.780 (1)	1:19.246 (2)	
	4	59	PRIATNA Ayustina Delia	INA	1:16.203 (2)	2:31.541 (2)	3:49.960	46.965
						1:15.338 (2)	1:18.419 (1)	
	5	43	LEUNG Bo Yee	HKG				
	6	102	NAKAMURA Kisato	JPN				
	7	179	LUO Yiwei	SGP				
	8	202	NUNTANA Supuksorn	THA				
	9	217	BAYMETOVA Renata	UZB				
	10	76	ELANGBAM Chaoba Devi	IND				

Legend:

OVL Overlapped





Cycling Track

Finals

Women's 3000m Individual Pursuit





Race Analysis

COLD

GOLD	137 LEE Jui	mi - KOR			19 WANG Ho		
Distance	Time	Rank	Lap Time	Distance	Time	Rank	Lap Time
125m	14.060	2		125m	OVL	1	
250m	22.878	2	22.878	250m	OVL	1	22.712
375m	31.524	2		375m	OVL	1	
500m	40.002	1	17.124	500m	OVL	2	17.337
625m	48.413	1		625m	OVL	2	
750m	56.827	1	16.825	750m	OVL	2	17.677
875m	1:05.369	1		875m	OVL	2	
1000m	1:13.967	1	17.140	1000m	OVL	2	17.974
1125m	1:22.626	1		1125m	OVL	2	
1250m	1:31.234	1	17.267	1250m	OVL	2	18.237
1375m	1:39.784	1		1375m	OVL	2	
1500m	1:48.377	1	17.143	1500m	OVL	2	18.531
1625m	1:57.009	1		1625m	OVL	2	
1750m	2:05.712	1	17.335	1750m	OVL	2	19.013
1875m	2:14.387	1		1875m	OVL	2	
2000m	2:23.078	1	17.366	2000m	OVL	2	18.572
2125m	2:31.771	1		2125m	OVL	2	
2250m	2:40.501	1	17.423	2250m	OVL	2	18.213
2375m	2:49.198	1		2375m	OVL	2	
2500m	2:57.895	1	17.394	2500m	OVL	2	18.094
2625m	3:06.351	1		2625m	OVL	2	
2750m				2750m	OVL	1	19.718
2875m				2875m	OVL		
3000m				3000m	OVL		


BRONZE

20	6 HUANG Tin	g Ying - T	PE	59 PRIATNA Ayustina Delia - INA						
Distance	Time	Rank	Lap Time	Distance	Time	Rank	Lap Time			
125m	14.048	1		125m	15.180	2				
250m	23.181	1	23.181	250m	23.858	2	23.858			
375m	31.830	1		375m	32.195	2				
500m	40.341	1	17.160	500m	40.616	2	16.758			
625m	48.859	1		625m	49.288	2				
750m	57.371	1	17.030	750m	58.105	2	17.489			
875m	1:05.853	1		875m	1:07.074	2				
1000m	1:14.423	1	17.052	1000m	1:16.203	2	18.098			
1125m	1:23.038	1		1125m	1:25.466	2				
1250m	1:31.708	1	17.285	1250m	1:34.786	2	18.583			
1375m	1:40.438	1		1375m	1:44.124	2				
1500m	1:49.264	1	17.556	1500m	1:53.471	2	18.685			
1625m	1:58.187	1		1625m	2:02.879	2				
1750m	2:07.250	1	17.986	1750m	2:12.365	2	18.894			
1875m	2:16.473	1		1875m	2:21.942	2				
2000m	2:26.203	1	18.953	2000m	2:31.541	2	19.176			
2125m	2:35.870	1		2125m	2:41.159	2				
2250m	2:45.510	1	19.307	2250m	2:50.871	2	19.330			
2375m	2:55.186	1		2375m	3:00.667	2				
2500m	3:05.079	1	19.569	2500m	3:10.520	2	19.649			
2625m	3:15.008	1		2625m	3:20.392	2				
2750m	3:25.026	1	19.947	2750m	3:30.256	2	19.736			
2875m	3:35.123	1		2875m	3:40.043	2				
3000m	3:45.449	3	20.423	3000m	3:49.960	4	19.704			





Page 1/2



TISSOT





Cycling Track

Women's 3000m Individual Pursuit





Race Analysis

Legend:

OVL Overlapped

SsangYong Information & Communications Corp.







FRI 31 AUG 2018

Cycling Track







Medallists

Medal	NOC	Name
GOLD	KOR - Republic of Korea	KIM Youri NA Ahreum
SILVER	HKG - Hong Kong, China	YANG Qianyu PANG Yao
BRONZE	CHN - China	LIU Jiali WANG Xiaofei

Note:

All riders who competed for a team in any phase are listed.






Page 1/1



TISSOT





FRI 31 AUG 2018



Results


Race distance: 100 laps (25km) with 10 sprints

Elapsed time: 31:27 Average Speed: 47.686km/h

Rank	Race	Name				Spr	int l	Num	ber				L	ap P	oints	Finish	Points
Kalik	Number	, Indine		2	3	4	5	6	7	8	9	10	+	-	Balance	Order	Politis
1	5	KOR - Republic of Korea	1	5	5	5	3	5	2	5	5		40		40	6	76
	Black	KIM Youri														ı İ	
	Red	NA Ahreum															
2	2	HKG - Hong Kong, China	5	1	2	2	1	3	5	1	1		40		40	5	61
	Black	YANG Qianyu															
	Red	PANG Yao														ı İ	
3	1	CHN - China	3	3	3	3		2	1	3	3	10				1	31
	Black	LIU Jiali															
	Red	WANG Xiaofei														. 1	1
4	4	JPN - Japan				1	2		3	2		6				2	14
	Black	HASHIMOTO Yuya															
	Red	KAJIHARA Yumi														ı İ	
5	6	THA - Thailand		2	1		5	1			2	2				4	13
	Black	NUNTANA Supuksorn															
	Red	MANEEPHAN Jutatip														. 1	
6	3	INA - Indonesia	2									4		20	-20	3	-14
	Black	PRIATNA Ayustina Delia															
	Red	SETIAWAN Liontin Evangelina														ı İ	









Cycling Track







Medallists

Medal	NOC	Name
GOLD	KOR - Republic of Korea	KIM Youri
		NA Ahreum
		KIM Hyunji
		LEE Jumi
SILVER	CHN - China	LIU Jiali
		WANG Xiaofei
		WANG Hong
		CHEN Qiaolin
BRONZE	JPN - Japan	HASHIMOTO Yuya
		YOSHIKAWA Miho
		NAKAMURA Kisato
		KAJIHARA Yumi

Note:

All riders who competed for a team in any phase are listed.









Cycling Track

Qualifying







Results

Race distance: 4000m

World Record	4:10.236 GBR - Great Britain	Rio de Janeiro (BRA)	13 AUG 2016
Asian Record	4:22.138 JPN - Japan	Nilai (MAS)	17 FEB 2018
Games Record	4:28.469 CHN - China	Incheon (KOR)	22 SEP 2014

Rank	NOC / Name			1000m	2000m 1000-2000	3000m 2000-3000	Time 3000-4000	Average Speed km/h	
1	KOR - Rep	oublic of Korea		1:10.619 (1)	2:14.733 (1)	3:19.430 (1)	4:24.796	54.381	GR
	136	KIM Youri			1:04.114 (1)	1:04.697 (1)	1:05.366 (1)		
	138	NA Ahreum							
	139	KIM Hyunji	(X)						
	137	LEE Jumi							
2	CHN - Chir	na		1:11.332 (3)	2:17.636 (3)	3:24.320 (3)	4:30.951	53.146	
	17	LIU Jiali			1:06.304 (3)	1:06.684 (2)	1:06.631 (2)		
	18	MA Menglu							
	20	WANG Xiaofei	(X)						
	19	WANG Hong							
3	JPN - Japa	an		1:11.213 (2)	2:16.607 (2)	3:24.167 (2)	4:33.768	52.599	
	105	YOSHIKAWA Miho			1:05.394 (2)	1:07.560 (3)	1:09.601 (4)		
	100	KAJIHARA Yumi							
	102	NAKAMURA Kisato	(X)						
	106	HASHIMOTO Yuya							
4	HKG - Hon	ng Kong, China		1:13.297 (4)	2:22.115 (4)	3:31.540 (4)	4:40.246	51.383	
	35	YANG Qianyu			1:08.818 (4)	1:09.425 (4)	1:08.706 (3)		
	36	PANG Yao	(X)						
	42	DIAO Xiaojuan							
	43	LEUNG Bo Yee							
5	IND - India	ı		1:16.394 (5)	2:30.599 (5)	3:46.921 (5)	5:05.388	47.153	
	73	CHANU Sonali	(X)		1:14.205 (5)	1:16.322 (5)	1:18.467 (5)		
	75	PRIYADARSINI Nayana Rajesh			`,	. ,	. ,		
	76	ELANGBAM Chaoba Devi							
	77	GUGAD Megha Shivaning							

Qualification Rule:

The teams will be paired as follows:

The 5th team ride alone in heat No. 1

The 2nd fastest team against the 3rd fastest team.

The fastest team against the 4th fastest team.

The winners of heats 2 and 3 in the First round ride the final for the gold and silver medals.

The remaining 3 teams will be ranked by their times in the First round and will be paired as follows:

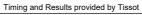
The two fastest teams ride the final for the bronze medal.

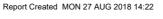
Legend:

(X) Rider pulled out before the finish

GR

Games Record

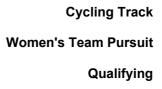






CTRWPURTEAM4-----QUAL000100--_73B1 1.0










Race Analysis

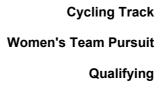
Heat 1

Heat 1	HKG - Hong K				
Distance	Time	Rank	Lap Time		
125m	14.930	5		125m	
250m	23.618	4	23.618	250m	
375m	32.016	4		375m	
500m	40.187	4	16.569	500m	
625m	48.464	4		625m	
750m	56.652	4	16.465	750m	
875m	1:05.026	4		875m	
1000m	1:13.297	4	16.645	1000m	
1125m	1:21.777	4		1125m	
1250m	1:30.160	4	16.863	1250m	
1375m	1:38.709	4		1375m	
1500m	1:47.351	4	17.191	1500m	
1625m	1:56.167	4		1625m	
1750m	2:04.759	4	17.408	1750m	
1875m	2:13.450	4		1875m	
2000m	2:22.115	4	17.356	2000m	
2125m	2:30.854	4		2125m	
2250m	2:39.433	4	17.318	2250m	
2375m	2:47.912	4		2375m	
2500m	2:56.625	4	17.192	2500m	
2625m	3:05.509	4		2625m	
2750m	3:14.159	4	17.534	2750m	
2875m	3:22.783	4		2875m	
3000m	3:31.540	4	17.381	3000m	
3125m	3:40.082	4		3125m	
3250m	3:48.732	4	17.192	3250m	
3375m	3:57.348	4		3375m	
3500m	4:05.970	4	17.238	3500m	
3625m	4:14.685	4		3625m	
3750m	4:23.220	4	17.250	3750m	
3875m	4:31.830	4		3875m	
4000m	4:40.246	4	17.026	4000m	














Race Analysis


Heat 2

neal 2	IND - Ir	ndia			
Distance	Time	Rank	Lap Time		
125m	14.814	4		125m	
250m	23.631	5	23.631	250m	
375m	32.152	5		375m	
500m	40.786	5	17.155	500m	
625m	49.760	5		625m	
750m	58.429	5	17.643	750m	
875m	1:07.306	5		875m	
1000m	1:16.394	5	17.965	1000m	
1125m	1:25.750	5		1125m	
1250m	1:34.591	5	18.197	1250m	
1375m	1:43.653	5		1375m	
1500m	1:52.675	5	18.084	1500m	
1625m	2:02.139	5		1625m	
1750m	2:11.375	5	18.700	1750m	
1875m	2:20.925	5		1875m	
2000m	2:30.599	5	19.224	2000m	
2125m	2:40.608	5		2125m	
2250m	2:49.992	5	19.393	2250m	
2375m	2:59.127	5		2375m	
2500m	3:08.305	5	18.313	2500m	
2625m	3:17.670	5		2625m	
2750m	3:27.423	5	19.118	2750m	
2875m	3:37.015	5		2875m	
3000m	3:46.921	5	19.498	3000m	
3125m	3:56.917	5		3125m	
3250m	4:07.227	5	20.306	3250m	
3375m	4:16.832	5		3375m	
3500m	4:26.304	5	19.077	3500m	
3625m	4:35.770	5		3625m	
3750m	4:45.308	5	19.004	3750m	
3875m	4:55.103	5		3875m	
4000m	5:05.388	5	20.080	4000m	













Race Analysis


Heat 3

	(OR - Republ				
Distance	Time	Rank	Lap Time		
125m	14.516	3		125m	
250m	22.829	3	22.829	250m	
375m	30.919	3		375m	
500m	38.737	2	15.908	500m	
625m	46.695	2		625m	
750m	54.555	1	15.818	750m	
875m	1:02.530	1		875m	
1000m	1:10.619	1	16.064	1000m	
1125m	1:18.631	1		1125m	
1250m	1:26.648	1	16.029	1250m	
1375m	1:34.759	1		1375m	
1500m	1:42.639	1	15.991	1500m	
1625m	1:50.658	1		1625m	
1750m	1:58.539	1	15.900	1750m	
1875m	2:06.630	1		1875m	
2000m	2:14.733	1	16.194	2000m	
2125m	2:22.880	1		2125m	
2250m	2:31.138	1	16.405	2250m	
2375m	2:39.168	1		2375m	
2500m	2:47.218	1	16.080	2500m	
2625m	2:55.245	1		2625m	
2750m	3:03.389	1	16.171	2750m	
2875m	3:11.375	1		2875m	
3000m	3:19.430	1	16.041	3000m	
3125m	3:27.614	1		3125m	
3250m	3:35.657	1	16.227	3250m	
3375m	3:43.698	1		3375m	
3500m	3:51.919	1	16.262	3500m	
3625m	4:00.318	1		3625m	
3750m	4:08.513	1	16.594	3750m	
3875m	4:16.648	1		3875m	
4000m	4:24.796	1	16.283	4000m	

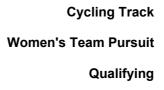




Page 3/5



CTRWPURTEAM4------QUAL000100--_77B 1.0







Race Analysis


Heat 4

Heat 4	CHN - C	hina			
Distance	Time	Rank	Lap Time		
125m	13.837	1		125m	
250m	22.145	1	22.145	250m	
375m	30.323	1		375m	
500m	38.491	1	16.346	500m	
625m	46.649	1		625m	
750m	54.827	2	16.336	750m	
875m	1:03.075	2		875m	
1000m	1:11.332	3	16.505	1000m	
1125m	1:19.659	3		1125m	
1250m	1:27.837	3	16.505	1250m	
1375m	1:36.074	3		1375m	
1500m	1:44.192	3	16.355	1500m	
1625m	1:52.469	3		1625m	
1750m	2:00.885	3	16.693	1750m	
1875m	2:09.171	3		1875m	
2000m	2:17.636	3	16.751	2000m	
2125m	2:26.070	3		2125m	
2250m	2:34.574	3	16.938	2250m	
2375m	2:42.821	3		2375m	
2500m	2:51.325	3	16.751	2500m	
2625m	2:59.556	3		2625m	
2750m	3:07.748	3	16.423	2750m	
2875m	3:16.064	3		2875m	
3000m	3:24.320	3	16.572	3000m	
3125m	3:32.506	3		3125m	
3250m	3:41.138	3	16.818	3250m	
3375m	3:49.602	3		3375m	
3500m	3:57.887	2	16.749	3500m	
3625m	4:05.965	2		3625m	
3750m	4:14.389	2	16.502	3750m	
3875m	4:22.556	2		3875m	
4000m	4:30.951	2	16.562	4000m	






Page 4/5



TISSOT







Race Analysis

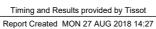
Heat 5

neat 5	JPN - Ja	apan			
Distance	Time	Rank	Lap Time		
125m	14.246	2		125m	
250m	22.659	2	22.659	250m	
375m	30.809	2		375m	
500m	39.035	3	16.376	500m	
625m	47.047	3		625m	
750m	55.060	3	16.025	750m	
875m	1:03.175	3		875m	
1000m	1:11.213	2	16.153	1000m	
1125m	1:19.370	2		1125m	
1250m	1:27.460	2	16.247	1250m	
1375m	1:35.549	2		1375m	
1500m	1:43.787	2	16.327	1500m	
1625m	1:52.099	2		1625m	
1750m	2:00.296	2	16.509	1750m	
1875m	2:08.366	2		1875m	
2000m	2:16.607	2	16.311	2000m	
2125m	2:24.868	2		2125m	
2250m	2:33.278	2	16.671	2250m	
2375m	2:41.851	2		2375m	
2500m	2:50.317	2	17.039	2500m	
2625m	2:58.775	2		2625m	
2750m	3:07.315	2	16.998	2750m	
2875m	3:15.884	2		2875m	
3000m	3:24.167	2	16.852	3000m	
3125m	3:32.387	2		3125m	
3250m	3:40.786	2	16.619	3250m	
3375m	3:49.438	2		3375m	
3500m	3:58.440	3	17.654	3500m	
3625m	4:07.578	3		3625m	
3750m	4:16.697	3	18.257	3750m	
3875m	4:25.295	3		3875m	
4000m	4:33.768	3	17.071	4000m	





Page 5/5





Cycling Track Women's Team Pursuit

First Round





Results

Race distance: 4000m

World Record	4:10.236 GBR - Great Britain	Rio de Janeiro (BRA)	13 AUG 2016
Asian Record	4:22.138 JPN - Japan	Nilai (MAS)	17 FEB 2018
Games Record	4:24.796 KOR - Republic of Korea	Jakarta (INA)	27 AUG 2018

Heat	Rank	NOC / Name			1000m	2000m 1000-2000	3000m 2000-3000	Time 3000-4000	Average Speed km/h	
1	1	IND - Inc	lia		1:19.584 (1)	2:34.282 (1)	3:49.962 (1)	5:07.863	46.774	
		75	PRIYADARSINI Nayana Rajesh			1:14.698 (1)	1:15.680 (1)	1:17.901 (1)		
		76	ELANGBAM Chaoba Devi							
		77	GUGAD Megha Shivaning							
		74	DEVI Monorama	(X)						
2	1	CHN - C	hina		1:09.828 (1)	2:16.027 (1)	3:23.348 (1)	4:31.317	53.074	QG
		17	LIU Jiali			1:06.199 (1)	1:07.321 (1)	1:07.969 (1)		
		20	WANG Xiaofei							
		19	WANG Hong							
		16	JIN Chenhong	(X)						
	2	JPN - Ja	pan		1:09.937 (2)	2:16.424 (2)	3:24.849 (2)	4:33.370	52.676	QB
		106	HASHIMOTO Yuya			1:06.487 (2)	1:08.425 (2)	1:08.521 (2)		
		105	YOSHIKAWA Miho							
		100	KAJIHARA Yumi							
		104	SUZUKI Nao	(X)						
3	1	KOR - R	epublic of Korea		1:10.812 (1)	2:18.865 (1)	3:29.949 (1)	4:43.245	50.839	QG
		136	KIM Youri			1:08.053 (1)	1:11.084 (1)	1:13.296 (1)		
		138	NA Ahreum							
		139	KIM Hyunji							
		137	LEE Jumi							
	2	HKG - H	ong Kong, China		1:15.437 (2)	2:25.389 (2)	3:37.701 (2)	4:52.552	49.222	QB
		35	YANG Qianyu			1:09.952 (2)	1:12.312 (2)	1:14.851 (2)		
		36	PANG Yao							
		43	LEUNG Bo Yee							
		37	LEUNG Wing Yee							

Qualification Rule:

The winners of heats 2 and 3 in the First round ride the final for the gold and silver medals.

The remaining 3 teams will be ranked by their times in the First round and will be paired as follows:

The two fastest teams ride the final for the bronze medal.

Legen	d:					
(X)	Rider pulled out before the finish	QB	Qualified for Bronze	QG	Qualified for Gold	





TISSOT








Race Analysis

Heat 1

	IND - Ir				
Distance	Time	Rank	Lap Time		
125m	14.814	1		125m	
250m	24.249	1	24.249	250m	
375m	33.617	1		375m	
500m	42.842	1	18.593	500m	
625m	52.183	1		625m	
750m	1:01.190	1	18.348	750m	
875m	1:10.354	1		875m	
1000m	1:19.584	1	18.394	1000m	
1125m	1:29.011	1		1125m	
1250m	1:38.278	1	18.694	1250m	
1375m	1:47.719	1		1375m	
1500m	1:56.997	1	18.719	1500m	
1625m	2:06.504	1		1625m	
1750m	2:15.611	1	18.614	1750m	
1875m	2:24.914	1		1875m	
2000m	2:34.282	1	18.671	2000m	
2125m	2:43.900	1		2125m	
2250m	2:53.197	1	18.915	2250m	
2375m	3:02.706	1		2375m	
2500m	3:12.040	1	18.843	2500m	
2625m	3:21.608	1		2625m	
2750m	3:30.922	1	18.882	2750m	
2875m	3:40.368	1		2875m	
3000m	3:49.962	1	19.040	3000m	
3125m	3:59.788	1		3125m	
3250m	4:09.299	1	19.337	3250m	
3375m	4:18.970	1		3375m	
3500m	4:28.722	1	19.423	3500m	
3625m	4:38.473	1		3625m	
3750m	4:48.548	1	19.826	3750m	
3875m	4:58.155	1		3875m	
4000m	5:07.863	1	19.315	4000m	









Cycling Track Women's Team Pursuit

First Round





Race Analysis

Heat 2

CHN - China					JPN - Japan			
	Distance	Time	Rank	Lap Time	Distance	Time	Rank	Lap Time
	125m	13.969	2		125m	13.951	1	
	250m	22.139	1	22.139	250m	22.170	2	22.170
	375m	30.177	2		375m	30.059	1	
	500m	37.920	1	15.781	500m	37.997	2	15.827
	625m	45.784	1		625m	45.834	2	
	750m	53.672	1	15.752	750m	53.732	2	15.735
	875m	1:01.782	1		875m	1:01.888	2	
	1000m	1:09.828	1	16.156	1000m	1:09.937	2	16.205
	1125m	1:18.083	2		1125m	1:18.051	1	
	1250m	1:26.303	1	16.475	1250m	1:26.368	2	16.431
	1375m	1:34.629	2		1375m	1:34.544	1	
	1500m	1:42.866	2	16.563	1500m	1:42.735	1	16.367
	1625m	1:51.174	2		1625m	1:51.141	1	
	1750m	1:59.366	1	16.500	1750m	1:59.691	2	16.956
	1875m	2:07.740	1		1875m	2:08.082	2	
	2000m	2:16.027	1	16.661	2000m	2:16.424	2	16.733
	2125m	2:24.358	1		2125m	2:24.716	2	
	2250m	2:32.886	1	16.859	2250m	2:33.229	2	16.805
	2375m	2:41.473	1		2375m	2:41.791	2	
	2500m	2:49.820	1	16.934	2500m	2:50.482	2	17.253
	2625m	2:58.209	1		2625m	2:58.928	2	
	2750m	3:06.421	1	16.601	2750m	3:07.667	2	17.185
	2875m	3:14.787	1		2875m	3:16.334	2	
	3000m	3:23.348	1	16.927	3000m	3:24.849	2	17.182
	3125m	3:31.922	1		3125m	3:33.313	2	
	3250m	3:40.373	1	17.025	3250m	3:41.725	2	16.876
	3375m	3:48.899	1		3375m	3:50.467	2	
	3500m	3:57.522	1	17.149	3500m	3:59.233	2	17.508
	3625m	4:06.230	1		3625m	4:07.751	2	
	3750m	4:14.617	1	17.095	3750m	4:16.297	2	17.064
	3875m	4:22.895	1		3875m	4:24.840	2	
	4000m	4:31.317	1	16.700	4000m	4:33.370	2	17.073











Race Analysis

Heat 3

KOR - Republic of Korea				HKG - Hong Kong, China			
Distance	Time	Rank	Lap Time	Distance	Time	Rank	Lap Time
125m	14.378	1		125m	15.404	2	
250m	22.561	1	22.561	250m	24.506	2	24.506
375m	30.527	1		375m	33.307	2	
500m	38.402	1	15.841	500m	41.704	2	17.198
625m	46.380	1		625m	50.081	2	
750m	54.394	1	15.992	750m	58.413	2	16.709
875m	1:02.522	1		875m	1:06.940	2	
1000m	1:10.812	1	16.418	1000m	1:15.437	2	17.024
1125m	1:19.032	1		1125m	1:24.103	2	
1250m	1:27.281	1	16.469	1250m	1:32.791	2	17.354
1375m	1:35.749	1		1375m	1:41.626	2	
1500m	1:44.223	1	16.942	1500m	1:50.251	2	17.460
1625m	1:52.872	1		1625m	1:59.029	2	
1750m	2:01.527	1	17.304	1750m	2:07.729	2	17.478
1875m	2:10.255	1		1875m	2:16.450	2	
2000m	2:18.865	1	17.338	2000m	2:25.389	2	17.660
2125m	2:27.470	1		2125m	2:34.197	2	
2250m	2:35.982	1	17.117	2250m	2:43.016	2	17.627
2375m	2:44.755	1		2375m	2:51.982	2	
2500m	2:53.525	1	17.543	2500m	3:00.883	2	17.867
2625m	3:02.636	1		2625m	3:09.911	2	
2750m	3:11.652	1	18.127	2750m	3:19.009	2	18.126
2875m	3:20.858	1		2875m	3:28.249	2	
3000m	3:29.949	1	18.297	3000m	3:37.701	2	18.692
3125m	3:39.217	1		3125m	3:47.188	2	
3250m	3:48.472	1	18.523	3250m	3:56.733	2	19.032
3375m	3:57.895	1		3375m	4:06.427	2	
3500m	4:07.231	1	18.759	3500m	4:16.222	2	19.489
3625m	4:16.523	1		3625m	4:26.090	2	
3750m	4:25.631	1	18.400	3750m	4:35.442	2	19.220
3875m	4:34.430	1		3875m	4:44.170	2	
4000m	4:43.245	1	17.614	4000m	4:52.552	2	17.110







Cycling Track

Women's Team Pursuit





Results and Final Classification

Results and Final Classification

Race distance: 4000m

World Record	4:10.236 GBR - Great Britain	Rio de Janeiro (BRA)	13 AUG 2016
Asian Record	4:22.138 JPN - Japan	Nilai (MAS)	17 FEB 2018
Games Record	4:24.796 KOR - Republic of Korea	Jakarta (INA)	27 AUG 2018

Rank	NOC / Name		1000m	2000m 1000-2000	3000m 2000-3000	Time 3000-4000	Average Speed km/h
Final for Gold							
GOLD 1	KOR - Republic of Korea		1:09.580 (1)	2:12.635 (1)	3:16.783 (1)	4:23.652	54.617 GR
	136 KIM Youri			1:03.055 (1)	1:04.148 (1)	1:06.869 (1)	
	138 NA Ahreum						
	139 KIM Hyunji						
	137 LEE Jumi	(X)					
SILVER 2	CHN - China		1:10.444 (2)	2:16.836 (2)		OVL	
	17 LIU Jiali			1:06.392 (2)			
	20 WANG Xiaofei	(X)		. ,			
	19 WANG Hong						
	14 CHEN Qiaolin						
Final for Bronz	re						
BRONZE 3	3 JPN - Japan		1:10.214 (1)	2:15.462 (1)	3:24.494 (1)		
	106 HASHIMOTO Yuya			1:05.248 (1)	1:09.032 (1)		
	105 YOSHIKAWA Miho						
	102 NAKAMURA Kisato	(X)					
	100 KAJIHARA Yumi						
4	HKG - Hong Kong, China		1:13.062 (2)	2:21.381 (2)		OVL	
	35 YANG Qianyu			1:08.319 (2)			
	43 LEUNG Bo Yee			` '			
	37 LEUNG Wing Yee						
	42 DIAO Xiaojuan	(X)					
Did not qualifie	ed for finals						

5 IND - India

75 PRIYADARSINI Nayana Rajesh

76 ELANGBAM Chaoba Devi


77 GUGAD Megha Shivaning

74 DEVI Monorama

Legen	d:					
(X)	Rider pulled out before the finish	GR	Games Record	OVL	Overlapped	







TISSOT

Cycling Track

Women's Team Pursuit






Race Analysis

GOLD


GOLD	KOR - Republ	ic of Korea	a		CHN - C	hina	
Distance	Time	Rank	Lap Time	Distance	Time	Rank	Lap Time
125m	14.091	2		125m	13.646	1	
250m	22.330	2	22.330	250m	21.836	1	21.836
375m	30.389	2		375m	29.844	1	
500m	38.140	2	15.810	500m	37.795	1	15.959
625m	45.991	2		625m	45.934	1	
750m	53.796	1	15.656	750m	54.078	2	16.283
875m	1:01.626	1		875m	1:02.327	2	
1000m	1:09.580	1	15.784	1000m	1:10.444	2	16.366
1125m	1:17.354	1		1125m	1:18.657	2	
1250m	1:25.100	1	15.520	1250m	1:26.774	2	16.330
1375m	1:32.940	1		1375m	1:35.074	2	
1500m	1:40.531	1	15.431	1500m	1:43.193	2	16.419
1625m	1:48.538	1		1625m	1:51.526	2	
1750m	1:56.383	1	15.852	1750m	1:59.885	2	16.692
1875m	2:04.443	1		1875m	2:08.413	2	
2000m	2:12.635	1	16.252	2000m	2:16.836	2	16.951
2125m	2:20.783	1		2125m	2:25.459	2	
2250m	2:28.901	1	16.266	2250m	2:33.947	2	17.111
2375m	2:36.825	1		2375m	2:42.589	2	
2500m	2:44.760	1	15.859	2500m	2:51.045	2	17.098
2625m	2:52.624	1		2625m	2:59.584	2	
2750m	3:00.728	1	15.968	2750m	3:08.218	2	17.173
2875m	3:08.571	1		2875m	3:17.193	2	
3000m	3:16.783	1	16.055	3000m	OVL		
3125m	3:24.932	1		3125m			
3250m	3:33.630	1	16.847	3250m			
3375m	3:42.086	1		3375m			
3500m	3:50.374	1	16.744	3500m			
3625m	3:58.761	1		3625m			
3750m	4:07.538	1	17.164	3750m			
3875m	4:15.715	1		3875m			
4000m	4:23.652	1	16.114	4000m			











Finals





Race Analysis

BRONZE

BRONZE	JPN - Ja	apan		HKG - Hong Kong, China				
Distance	Time	Rank	Lap Time	Distance	Time	Rank	Lap Time	
125m	14.048	1		125m	14.760	2		
250m	22.431	1	22.431	250m	23.467	2	23.467	
375m	30.412	1		375m	31.799	2		
500m	38.483	1	16.052	500m	39.975	2	16.508	
625m	46.411	1		625m	48.340	2		
750m	54.501	1	16.018	750m	56.531	2	16.556	
875m	1:02.327	1		875m	1:04.881	2		
1000m	1:10.214	1	15.713	1000m	1:13.062	2	16.531	
1125m	1:18.276	1		1125m	1:21.408	2		
1250m	1:26.252	1	16.038	1250m	1:29.733	2	16.671	
1375m	1:34.298	1		1375m	1:38.324	2		
1500m	1:42.507	1	16.255	1500m	1:46.961	2	17.228	
1625m	1:50.842	1		1625m	1:55.731	2		
1750m	1:58.946	1	16.439	1750m	2:04.214	2	17.253	
1875m	2:07.143	1		1875m	2:12.686	2		
2000m	2:15.462	1	16.516	2000m	2:21.381	2	17.167	
2125m	2:23.949	1		2125m	2:29.916	2		
2250m	2:32.293	1	16.831	2250m	2:38.653	2	17.272	
2375m	2:40.659	1		2375m	2:47.222	2		
2500m	2:49.136	1	16.843	2500m	2:56.027	2	17.374	
2625m	2:57.655	1		2625m	3:04.883	2		
2750m	3:05.877	1	16.741	2750m	3:13.443	2	17.416	
2875m	3:14.190	1		2875m	3:22.348	2		
3000m	3:24.494	1	18.617	3000m	OVL			
3125m	3:36.735	1		3125m				
3250m				3250m				
3375m				3375m				
3500m				3500m				
3625m				3625m				
3750m				3750m				
3875m				3875m				
4000m				4000m				

Legend:

OVL Overlapped

TISSOT


SWISS WATCHES SINCE 1853





Page 2/2







Cycling Track







Medallists


Medal	NOC	Name
GOLD	CHN - China	ZHONG Tianshi LIN Junhong
SILVER	HKG - Hong Kong, China	MA Wing Yu LI Yin Yin
BRONZE	KOR - Republic of Korea	KIM Wongyeong LEE Hyejin

Note:

All riders who competed for a team in any phase are listed.









Cycling Track Women's Team Sprint

Qualifying





Results

Race distance: 2 laps

World Record	32.034 CHN - China	Saint-Quentin-en-Yvelines (FRA)	18 FEB 2015
Asian Record	32.034 CHN - China	Saint-Quentin-en-Yvelines (FRA)	18 FEB 2015

Rank	NOC / Name		Lap 1	Time Lap 1-2	Average Speed km/h	
1	CHN - Chir	na	19.050 (1)	32.936 (1)	54.651	GR QG
	22	LIN Junhong		13.886 (1)		
	21	ZHONG Tianshi				
2	HKG - Hon	g Kong, China	19.595 (3)	33.484 (2)	53.757	QG
	41	MA Wing Yu		13.889 (2)		
	38	LEE Wai Sze				
3	KOR - Rep	ublic of Korea	19.504 (2)	33.620 (3)	53.540	QB
	134	KIM Wongyeong		14.116 (3)		
	141	CHO Sunyoung				
4	JPN - Japa	n	19.719 (4)	34.132 (4)	52.736	QB
	101	MAEDA Kayono		14.413 (4)		
	103	OHTA Riyu				
5	INA - Indo	nesia	19.904 (6)	34.453 (5)	52.245	
	57	NOVANDA Elga Kharisma		14.549 (5)		
	58	PUTRI Crismonita Dwi				
6	MAS - Mala	aysia	20.098 (7)	35.261 (6)	51.048	
	164	MOHD ADNAN Farina Shawati		15.163 (6)		
	163	ROSIDI Anis Amira				
7	IND - India		19.831 (5)	35.305 (7)	50.984	
	71	DEBORAH Deborah		15.474 (7)		
	73	CHANU Sonali				
8	THA - Thai	land	20.136 (8)	35.929 (8)	50.099	
	200	RASEE Pannaray		15.793 (8)		
	199	LUEKAJORN Watinee		. ,		

Qualification Rule:

The fastest two winning teams race for the gold and silver medals, and the other two winning teams race for the bronze medal. Others teams will be classified by their times in the Qualifying.

Legend:

Games Record QB Qualified for Bronze QG Qualified for Gold

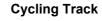




Page 1/1



TISSOT



Qualifying

Women's Team Sprint





Race Analysis

Heat 1

INA - Indonesia				MAS - Malaysia			
Distance	Time	Rank	Lap Time	Distance	Time	Rank	Lap Time
125m	12.260	7		125m	12.340	8	
250m	19.904	6	19.904	250m	20.098	7	20.098
375m	27.209	5		375m	27.593	7	
500m	34.453	5	14.549	500m	35.261	6	15.163

Heat 2

i icat Z								
	JPN - Ja	apan			THA - Thailand			
Distance	Time	Rank	Lap Time	Distance	Time	Rank	Lap Time	
125m	12.123	6		125m	7.122	1		
250m	19.719	4	19.719	250m	20.136	8	20.136	
375m	26.862	4		375m	27.921	8		
500m	34.132	4	14.413	500m	35.929	8	15.793	

Heat 3

neal 3								
	CHN - China				IND - India			
Distance	Time	Rank	Lap Time	Distance	Time	Rank	Lap Time	
125m	11.690	2	-	125m	12.098	5	-	
250m	19.050	1	19.050	250m	19.831	5	19.831	
375m	25.960	1		375m	27.544	6		
500m	32.936	1	13.886	500m	35.305	7	15.474	

Heat 4

HKG - Hong Kong, China				KOR - Republic of Korea			
Distance	Time	Rank	Lap Time	Distance	Time	Rank	Lap Time
125m	12.030	4		125m	11.963	3	
250m	19.595	3	19.595	250m	19.504	2	19.504
375m	26.559	3		375m	26.463	2	
500m	33.484	2	13.889	500m	33.620	3	14.116





TISSOT



Cycling Track

Women's Team Sprint

Results and Final Classification





Race distance: 2 laps

Results and Final Classification

World Record	32.034 CHN - China	Saint-Quentin-en-Yvelines (FRA)	18 FEB 2015
Asian Record	32.034 CHN - China	Saint-Quentin-en-Yvelines (FRA)	18 FEB 2015
Games Record	32.936 CHN - China	Jakarta (INA)	27 AUG 2018

	Rank	NOC / Name	Lap 1	Time Lap 1-2	Average Speed km/h
Final For	Gold				
GOLD	1	CHN - China	19.127	33.118	54.351
		22 LIN Junhong		13.991	
		21 ZHONG Tianshi			
SILVER	2	HKG - Hong Kong, China	19.865	35.024	51.393
		40 LI Yin Yin		15.159	
		41 MA Wing Yu			
Final For	Bronz	e			
BRONZE	3	KOR - Republic of Korea	19.318	33.476	53.770
		134 KIM Wongyeong		14.158	
		135 LEE Hyejin			
	4	JPN - Japan	19.483	33.911	53.080
		101 MAEDA Kayono		14.428	
		103 OHTA Riyu			

Did not qualify for Final

5 INA - Indonesia

57 NOVANDA Elga Kharisma

58 PUTRI Crismonita Dwi

6 MAS - Malaysia

164 MOHD ADNAN Farina Shawati

163 ROSIDI Anis Amira

7 IND - India

71 DEBORAH Deborah

73 CHANU Sonali

8 THA - Thailand

200 RASEE Pannaray

199 LUEKAJORN Watinee

Note:

Riders are presented in their starting order









Race Analysis

GOLD

	CHN - C	hina		HKG - Hong Kong, China			
Distance	Time	Rank	Lap Time	Distance	Time	Rank	Lap Time
125m	11.750	1		125m	12.065	2	
250m	19.127	1	19.127	250m	19.865	2	19.865
375m	26.113	1		375m	27.473	2	
500m	33.118	1	13.991	500m	35.024	2	15.159

BRONZE

DIVINEL									
	KOR - Republ	ic of Kore	а	JPN - Japan					
Distance	Time	Rank	Lap Time	Distance	Time	Rank	Lap Time		
125m	11.825	1		125m	11.950	2			
250m	19.318	1	19.318	250m	19.483	2	19.483		
375m	26.362	1		375m	26.650	2			
500m	33.476	3	14.158	500m	33.911	4	14.428		












Records

As of SUN 26 AUG 2018

Men

Event	Туре	Time	Name	NOC Code	Date	Location
200m Flying Start	World Record	9.347	PERVIS Francois	FRA	6 DEC 2013	Aguascalientes (MEX)
	Asian Record	9.702	NAKAGAWA Seiichiro	JPN	19 JAN 2013	Aguascalientes (MEX)
	Games Record	9.942	NAKAGAWA Seiichiro	JPN	22 SEP 2014	Incheon (KOR)
Team Sprint	World Record	41.871	GER - Germany ENDERS Rene FORSTEMANN Robert EILERS Joachim	GER	5 DEC 2013	Aguascalientes (MEX)
	Asian Record	43.092	JPN - Japan KAWABATA Tomoyuki WATANABE Kazunari NAKAGAWA Seiichiro	JPN	5 DEC 2013	Aguascalientes (MEX)
	Games Record	44.406	CHN - China CHENG Changsong ZHANG Lei ZHANG Miao	CHN	13 NOV 2010	Guangzhou (CHN)
Individual Pursuit	World Record	4:10.534	BOBRIDGE Jack	AUS	2 FEB 2011	Sydney, NSW (AUS)
	Asian Record	4:19.939	ZAKHAROV Artyom	KAZ	5 DEC 2013	Aguascalientes (MEX)
	Games Record	4:26.089	JANG Sun-Jae	KOR	14 NOV 2010	Guangzhou (CHN)
Team Pursuit	World Record	3:49.804	AUS - Australia O'BRIEN Kelland PORTER Alexander HOWARD Leigh WELSFORD Sam	AUS	5 APR 2018	Gold Coast, QLD (AUS)
	Asian Record	3:57.801	JPN - Japan CHIKATANI Ryo ICHIMARU Shogo IMAMURA Shunsuke SAWADA Keitaro	JPN	17 FEB 2018	Nilai (MAS)
	Games Record	4:06.598	KOR - Republic of Korea JANG Sun-Jae HWANG In-Hyeok CHO Ho-Sung PARK Seon-Ho	KOR	15 NOV 2010	Guangzhou (CHN)













Records

As of SUN 26 AUG 2018

Women

Event	Туре	Time	Name	NOC Code	Date	Location
200m Flying Start	World Record	10.384	VOGEL Kristina	GER	7 DEC 2013	Aguascalientes (MEX)
	Asian Record	10.573	ZHONG Tianshi	CHN	18 JAN 2013	Aguascalientes (MEX)
	Games Record	10.780	ZHONG Tianshi	CHN	23 SEP 2014	Incheon (KOR)
Team Sprint	World Record	32.034	CHN - China GONG Jinjie ZHONG Tianshi	CHN	18 FEB 2015	Saint-Quentin-en-Yvelines (FRA)
	Asian Record	32.034	CHN - China GONG Jinjie ZHONG Tianshi	CHN	18 FEB 2015	Saint-Quentin-en-Yvelines (FRA)
	Games Record		*			
Individual Pursuit	World Record	3:20.060	DYGERT Chloe	USA	3 MAR 2018	Apeldoorn (NED)
	Asian Record	3:34.198	LEE Jumi	KOR	18 FEB 2018	Nilai (MAS)
	Games Record	3:37.105	JIANG Fan	CHN	14 NOV 2010	Guangzhou (CHN)
Team Pursuit	World Record	4:10.236	GBR - Great Britain ARCHIBALD Kate TROTT Laura BARKER Elinor ROWSELL Joanna	GBR	13 AUG 2016	Rio de Janeiro (BRA)
	Asian Record	4:22.138	JPN - Japan	JPN	17 FEB 2018	Nilai (MAS)
	Games Record	4:28.469	CHN - China ZHAO Baofang HUANG Dongyan JIANG Wenwen JING Yali	CHN	22 SEP 2014	Incheon (KOR)

Note:

200m Flying Start is the qualification for Sprint.











Records Broken

As of 30 AUG 2018

Event	Phase	Heat Name	NOC Code	Time	Record Type
Women's Team Sprint	Qualifying	3 CHINA	CHN	32.936	GR
Women's Sprint	Qualifying	16 LEE Wai Sze	HKG	10.583	GR
Women's Team Pursuit Women's Team Pursuit	Qualifying Finals	3 REPUBLIC OF KOREA For Gold REPUBLIC OF KOREA	KOR KOR	4:24.796 4:23.652	
Women's 3000m Individual Pursuit	Qualifying	5 LEE Jumi	KOR	3:33.048	AR,GR
Men's Team Sprint	Finals	For Bronze JAPAN	JPN	43.899	GR
Men's Sprint	Qualifying	18 IM Chaebin	KOR	9.865	GR
Men's Team Pursuit	Qualifying	8 REPUBLIC OF KOREA	KOR	3:56.247	AR,GR
Men's 4000m Individual Pursuit	Qualifying	5 PARK Sanghoon	KOR	4:19.672	AR,GR

Legend	l:			
AR	Asian Record	GR	Games Record	

CTR—____81 3.0

TISSOT

SWISS WATCHES SINCE 1853









Medallists by Event

As of FRI 31 AUG 2018 at 15:35

AFTER 14 OF 14 EVENTS

Event	Date	Medal	Name	NOC
Men's Keirin	31 AUG 2018	GOLD	ANGSUTHASAWIT Jai	THA
		SILVER	NITTA Yudai	JPN
		BRONZE	AWANG Mohd Azizulhasni	MAS
Men's Madison	31 AUG 2018	GOLD	CHEUNG King Lok	HKG
			LEUNG Chun Wing	
		SILVER	PARK Sanghoon	KOR
			KIM Okcheol	
		BRONZE	HASHIMOTO Eiya	JPN
			IMAMURA Shunsuke	
Nomen's Sprint	31 AUG 2018	GOLD	LEE Wai Sze	HKG
		SILVER	LEE Hyejin	KOR
		BRONZE	CHO Sunyoung	KOR
Women's Madison	31 AUG 2018	GOLD	KIM Youri	KOR
			NA Ahreum	
		SILVER	YANG Qianyu	HKG
			PANG Yao	
		BRONZE	LIU Jiali	CHN
			WANG Xiaofei	
Men's Omnium	30 AUG 2018	GOLD	HASHIMOTO Eiya	JPN
		SILVER	LEUNG Chun Wing	HKG
		BRONZE	ZAKHAROV Artyom	KAZ
Nomen's 3000m Individual Pursuit	30 AUG 2018	GOLD	LEE Jumi	KOR
		SILVER	WANG Hong	CHN
		BRONZE	HUANG Ting Ying	TPE
Men's Sprint	30 AUG 2018	GOLD	AWANG Mohd Azizulhasni	MAS
		SILVER	FUKAYA Tomohiro	JPN
		BRONZE	IM Chaebin	KOR
Nomen's Omnium	29 AUG 2018	GOLD	KAJIHARA Yumi	JPN
		SILVER	HUANG Ting Ying	TPE
		BRONZE	KIM Youri	KOR
Men's 4000m Individual Pursuit	29 AUG 2018	GOLD	PARK Sanghoon	KOR
		SILVER	CHIKATANI Ryo	JPN
		BRONZE	ZAKHAROV Artyom	KAZ
Women's Keirin	28 AUG 2018	GOLD	LEE Wai Sze	HKG
		SILVER	LEE Hyejin	KOR
		BRONZE	ZHONG Tianshi	CHN











Medallists by Event

As of FRI 31 AUG 2018 at 15:35

AFTER 14 OF 14 EVENTS

Event	Date	Medal	Name	NOC			
Men's Team Pursuit	28 AUG 2018	GOLD	GUO Liang	CHN			
			QIN Chenlu				
			XUE Chaohua				
			SHEN Pingan				
		SILVER	LEUNG Chun Wing	HKG			
			LEUNG Ka Yu				
			MOW Ching Yin				
	CHEUNG KO Siu W BRONZE ICHIMAR IMAMUR CHIKATA HASHIMI SAWADA ursuit 28 AUG 2018 GOLD KIM Your NA Ahret KIM Hyur LEE Jum SILVER LIU Jiali WANG X WANG H CHEN Qi	CHEUNG King Lok					
			KO Siu Wai				
		BRONZE	ICHIMARU Shogo	JPN			
			IMAMURA Shunsuke				
			CHIKATANI Ryo				
			HASHIMOTO Eiya				
			SAWADA Keitaro				
Nomen's Team Pursuit	28 AUG 2018	GOLD	KIM Youri	KOR			
			NA Ahreum				
			KIM Hyunji				
		SILVER		CHN			
			WANG Xiaofei				
			WANG Hong				
			CHEN Qiaolin				
			JIN Chenhong				
			MA Menglu				
		BRONZE	HASHIMOTO Yuya	JPN			
			YOSHIKAWA Miho				
			NAKAMURA Kisato				
			KAJIHARA Yumi				
			SUZUKI Nao				
Women's Team Sprint	27 AUG 2018	GOLD	ZHONG Tianshi	CHN			
			LIN Junhong				
		SILVER	MA Wing Yu	HKG			
			LI Yin Yin				
			LEE Wai Sze				
		BRONZE	KIM Wongyeong	KOR			
			LEE Hyejin				
			CHO Sunyoung				











Medallists by Event

As of FRI 31 AUG 2018 at 15:35

AFTER 14 OF 14 EVENTS

Event	Date	Medal	Name	NOC
Men's Team Sprint	27 AUG 2018	GOLD	LI Jianxin	CHN
			XU Chao	
			ZHOU Yu	
		SILVER AWANG Mohd Azizulhasni		MAS
			MOHD ZONIS Muhammad Fadhil	
			SAHROM Muhammad Shah Firdaus	
		BRONZE	AMAGAI Kazuki	JPN
			FUKAYA Tomohiro	
			NITTA Yudai	

Note:

All riders who competed for a team in any phase are listed on this output.





SWISS WATCHES SINCE 1853







Medal Standings

As of FRI 31 AUG 2018 at 15:35

AFTER 14 OF 14 EVENTS

Rank	NOC		М	en			Wor	nen			То	tal		Rank
Kank	NOC	G	S	В	Tot.	G	S	В	Tot.	G	S	В	Tot.	by Total
1	KOR - Republic of Korea	1	1	1	3	3	2	3	8	4	3	4	11	1
2	HKG - Hong Kong, China	1	2		3	2	2		4	3	4		7	=3
3	CHN - China	2			2	1	2	2	5	3	2	2	7	=3
4	JPN - Japan	1	3	3	7	1		1	2	2	3	4	9	2
5	MAS - Malaysia	1	1	1	3					1	1	1	3	4
6	THA - Thailand	1			1					1			1	6
7	TPE - Chinese Taipei						1	1	2		1	1	2	=5
8	KAZ - Kazakhstan			2	2							2	2	=5
	Total:	7	7	7	21	7	7	7	21	14	14	14	42	

Note:

Rank by Total is calculated by the total number of gold, silver and bronze medals.

Legend:

Equal sign indicates that two or more NOCs share the same rank by total
 G Gold
 S Silver
 Tot.
 Total

Timing and Results provided by Tissot











Cycling Medal Standings

As of FRI 31 AUG 2018 at 15:35

AFTER 24 OF 24 EVENTS

Rank	NOC	C	yclir	ıg R	oad	Су	cling	g Tra	ack	Ċ	yclir	ng B	MX	Mc		cling ain) Bike		To	otal		Rank by Total
		G	s	В	Tot.	G	s	В	Tot.	G	S	В	Tot.	G	s	В	Tot.	G	s	В	Tot.	
1	CHN - China		1		1	3	2	2	7	1			1	2	2		4	6	5	2	13	=2
2	KOR - Republic of Korea	2			2	4	3	4	11									6	3	4	13	=2
3	JPN - Japan		2	2	4	2	3	4	9	1			1					3	5	6	14	1
4	HKG - Hong Kong, China			1	1	3	4		7									3	4	1	8	4
5	INA - Indonesia										1	1	2	2		1	3	2	1	2	5	=6
6	KAZ - Kazakhstan	2			2			2	2							1	1	2		3	5	=6
7	THA - Thailand			1	1	1			1		1		1		1	2	3	1	2	3	6	5
8	MAS - Malaysia					1	1	1	3									1	1	1	3	=8
9	TPE - Chinese Taipei						1	1	2						1		1		2	1	3	=8
10	UZB - Uzbekistan		1		1														1		1	=10
11	PHI - Philippines											1	1							1	1	=10
	Total:	4	4	4	12	14	14	14	42	2	2	2	6	4	4	4	12	24	24	24	72	

Legend:

Equal sign indicates that two or more NOCs share the same rank by total
 Gold
 Silver
 Tot.
 Total

Timing and Results provided by Tissot











Cycling Multi-Medallists at these Games

As of FRI 31 AUG 2018 at 15:35

ank	Namo	NOC	Discipline	Event	Meda	als	
Kank	Name	Code	Discipline	Event	Туре	То	
1	NA Ahreum	KOR	Cycling Track	Women's Team Pursuit	GOLD		
			Cycling Track	Women's Madison	GOLD		
			Cycling Road	Women's Individual Road Race	GOLD		
			Cycling Road	Women's Individual Time Trial	GOLD		
2	KIM Youri	KOR	Cycling Track	Women's Team Pursuit	GOLD		
			Cycling Track	Women's Madison	GOLD		
			Cycling Track	Women's Omnium	BRONZE		
3	LEUNG Chun Wing	HKG	Cycling Track	Men's Madison	GOLD		
			Cycling Track	Men's Team Pursuit	SILVER		
			Cycling Track	Men's Omnium	SILVER		
4	AWANG Mohd Azizulhasni	MAS	Cycling Track	Men's Sprint	GOLD		
			Cycling Track	Men's Team Sprint	SILVER		
			Cycling Track	Men's Keirin	BRONZE		
5	HASHIMOTO Eiya	JPN	Cycling Track	Men's Omnium	GOLD		
	,		Cycling Track	Men's Team Pursuit	BRONZE		
			Cycling Track	Men's Madison	BRONZE		
6	LEE Hyejin	KOR	Cycling Track	Women's Keirin	SILVER		
	, ,		Cycling Track	Women's Sprint	SILVER		
			Cycling Track	Women's Team Sprint	BRONZE		
7	LEE Jumi	KOR	Cycling Track	Women's Team Pursuit	GOLD		
•			Cycling Track	Women's 3000m Individual	GOLD		
8	LEE Wai Sze	HKG	Cycling Track	Pursuit Women's Keirin	GOLD		
ŭ			Cycling Track	Women's Sprint	GOLD		
9	LUTSENKO Alexey	KAZ	Cycling Road	Men's Individual Road Race	GOLD		
Ū	20.021076,0		Cycling Road	Men's Individual Time Trial	GOLD		
10	CHEUNG King Lok	HKG	Cycling Track	Men's Madison	GOLD		
	525.1.5 1 kmg 25.1.		Cycling Track	Men's Team Pursuit	SILVER		
11	PARK Sanghoon	KOR	Cycling Track	Men's 4000m Ind. Pursuit	GOLD		
• • •	7 Title Garigitoon	KOK	Cycling Track	Men's Madison	SILVER		
12	KAJIHARA Yumi	JPN	Cycling Track	Women's Omnium	GOLD		
12	TVAOITIATVA TUITII	01 14	Cycling Track	Women's Team Pursuit	BRONZE		
13	ZHONG Tianshi	CHN	Cycling Track	Women's Team Sprint	GOLD		
13	ZHONO Harishi	OTIN	Cycling Track	Women's Keirin	BRONZE		
14	WANG Hong	CHN	Cycling Track	Women's Team Pursuit	SILVER		
14	WANG Hong	OTIN	Cycling Track	Women's 3000m Individual	SILVER		
15	HUANG Ting Ying	TPE	Cycling Track	Pursuit Women's Omnium	SILVER		
13	TIOANG TING TING	IFE		Women's 3000m Individual	BRONZE		
16	LIU Jiali	CHN	Cycling Track	Pursuit Women's Team Pursuit	SILVER		
10	LIO Jiali	СПИ	Cycling Track	Women's Madison			
17	MANG Vicefei	CLIN	Cycling Track	Women's Madison Women's Team Pursuit	BRONZE		
17	WANG Xiaofei	CHN	Cycling Track	Women's Team Pursuit Women's Madison	SILVER		
40	VONAMINE Est	IDM	Cycling Track		BRONZE		
18	YONAMINE Eri	JPN	Cycling Road	Women's Individual Time Trial	SILVER		
40	DEDDIL Frankrik	IDA.	Cycling Road	Women's Individual Road Race	BRONZE		
19	BEPPU Fumiyuki	JPN	Cycling Road	Men's Individual Road Race	SILVER		
	0	,	Cycling Road	Men's Individual Time Trial	BRONZE		
20	CHIKATANI Ryo	JPN	Cycling Track	Men's 4000m Ind. Pursuit	SILVER		
			Cycling Track	Men's Team Pursuit	BRONZE		











Cycling Multi-Medallists at these Games

As of FRI 31 AUG 2018 at 15:35

Book	Name	NOC	Disciplina	Event	Medals	s
Rank	Name	Code	Discipline	Event	Туре	Total
21	FUKAYA Tomohiro	JPN	Cycling Track	Men's Sprint	SILVER	
			Cycling Track	Men's Team Sprint	BRONZE	2
22	NITTA Yudai	JPN	Cycling Track	Men's Keirin	SILVER	
			Cycling Track	Men's Team Sprint	BRONZE	2
23	IMAMURA Shunsuke	JPN	Cycling Track	Men's Team Pursuit	BRONZE	
			Cycling Track	Men's Madison	BRONZE	2
24	ZAKHAROV Artyom	KAZ	Cycling Track	Men's 4000m Ind. Pursuit	BRONZE	
			Cycling Track	Men's Omnium	BRONZE	2











Item: 2

GENERAL INFORMATION

Summary:

REMINDER OF DISPOSITIONS

Details:

• The confirmation of the riders done on Sunday, August 26 is final; nevertheless, Team Managers will have the opportunity to forward modifications to the Secretary of College of Commissaires (Mr. LOHITNAVY Nuthapong) until 16h00 the day before each event (except Team Pursuit and Team Sprint) which means:

Tuesday 28th August Women: Keirin

Wednesday 29th August Women: Omnium Men: Sprint, Individual Pursuit

Thursday 30th August Women: Sprint, Individual Pursuit Men: Omnium

Friday 31st August Women: Madison Men: Keirin Madison

Only riders previously registered and confirmed for the specific race may be used as replacements

Any Team Pursuit modification must be provided to the secretary of the commissaires panel at least 1 hour before the relevant competition round start (article 3.2.079)

Any Team Sprint modification must be provided to the secretary of the commissaires panel at least 30 minutes before the relevant competition round start (article 3.2.149)

Only riders who are competing in the upcoming session may use the track during the pre-session warm up time. The wearing of an approved rigid safely helmet, done up in a correct manner, is mandatory for riders at all times when riding on the track surface and safety zone.

The use of show covers is prohibited during events on a covered track (art. 1.3.033).

Riders may not wear headphones attached to devices such as radios, music players, telephone etc., while riding on the track.

The use of the derny and the use of starting blocks during the official training are not permitted. Standing starts are permitted one rider at a time only in the sprinters lane on the home straight and only with the assistance of someone waving a flag at the exit of the bend.

Riders are reminded that they must wear their national jerseys during the races as well as during award ceremonies.











Riders participating in the awards ceremony must present themselves in due time, bare-headed and without headband or glasses, wearing proper footwear, until after they leave the official ceremony enclosure.

Riders are reminded of the instructions from the UCI, that article 1.3.031 selection 3 regarding helmet condition and modifications must be respected, Riders arriving at the start line with a non-compliant helmet will not be permitted to start.

Teams are reminded that only the riders in the final will be allowed on the podium (Team Pursuit 4, Team Sprint Men 3, Team Sprint Women 2).

Riders shall ensure that the body number is visible and legible at all times. The body number shall be well fixed and may not be folded or altered. When two numbers are required to be worn, these should be placed low down and on either side of the back. When a single number is required to be worn, this should be placed low down in the center of the back.

Transponders, fitted to the bikes, are mandatory for all events

All bicycle measurement checking shall be carried out in the equipment check area before entering the track. Riders must come for bicycle-check in adequate time prior to their start. Checking will also be carried out 15 minutes prior to commencing each stage of the competition. Commissaires are entitled to double check positions after the race. Should the bicycle or position have been modified in contravention of the regulations, the rider may be disgualified.

The plane passing through the highest points at the front and rear of the saddle can have a maximum angle of nine degrees from horizontal (1.3.014)

On-board technology equipment that has the ability and purpose to collect and transmit data, information or images are authorized. Conditions of utilization are defined in the art. 1.3.024ter

Any rider who considers that he needs to use a bicycle that presents a technical innovation or particularity must inform the Commissaire's Panel.

Riders are reminded that only one examption is permitted (art.1.3.023)

Bicycles or other equipment may not be left on the safety zone of the track.

Teams are also reminded that only the coaches of the riders currently on the track are permitted on the safety zone. This is also limited to one coach per rider /team.

No other people are permitted in this zone.

The access to the track from the ramp must be kept clear at any moment to ensure quick access for the medical service.

In bunch events, the riders shall enter the track from stairs (home straight) and leave the track from ramp (back straight).



---- 68 1.0



Page 2/3







The starters' podium access is only for officials. All others are asked not to use this podium. Access to the award ceremony podium is forbidden except for official ceremonies.

If riders wearing the same team clothing ride in the same race, they shall bear some item to clearly distinguish between them.

Riders may carry no object on them or on their bicycles that could drop onto the track. .

While riding on the track, riders shall at all times be in firm control of the bicycle and have at least one hand on the handlebar (or extension).

Any offence not specifically penalized and any unsporting behaviour shall be punished by a warning, indicated by a yellow flag, or by disqualification from the race, indicated by a red flag, according to the gravity of the fault. A rider receives only one warning prior to disqualification.

The warning and disqualification are relative to each specific competition only.

If a rider is relegated in a competition, that relegation may also carries with it a warning, depending on the gravity, intent and impact of the fault. A rider receiving a second warning, or being relegated for the third time, is disqualified.

Riders/teams shall be seeded according to their current UCI Individual Track Classification. Riders/teams with no ranking shall be seeded last in random order by the Commissaires Panel.

Issued by: Commissaires Panel

Time: 18:57

Date: 26 AUG 2018



--_68 1.0



Page 3/3







Item: 2

Competition Format and Rules

Summary:

At the 2018 Asian Games both men and women compete in seven cycling events: team sprint, sprint, keirin, individual and team pursuit, madison and omnium.

Details:

Team Sprint

Ten men's and eight women's teams compete

The competition consists of two phases: qualification and finals.

In the men's competition, teams of three complete three laps and each cyclist must lead for one lap.

In the women's competition, teams of two complete two laps and both cyclist must lead for one lap.

In the qualifying rounds, teams shall ride against the clock.

The four best teams from the qualifying round qualify for the finals, the teams with the two best times compete for the gold medal, with the third and fourth fastest teams battling for the bronze.

The other teams are ranked according to their times in the qualifying round.

The riders of each team shall start side by side behind the start line. The lateral distance between riders shall be 1.5 metre.

At the completion of his lap, the leading edge of the leading rider's front wheel must cross the pursuit line ahead of the leading edge of the front wheel of the following rider. Thereafter, the leading rider must draw aside immediately and ride above the sprinter's line no later than within 15 meters after the pursuit line.

In case of tie (to the closest one - thousandth of a second), the team with fastest over the last lap or ealier lap(s)(if needed) will be declared the winner.











Sprint

A total of 20 men and 14 women will compete in the men's and women's sprint competitions.

Men:

20 riders: Top 12 riders qualify for 1/8 Finals. 13th to 20th places qualify for 1/16 Finals

Women:

14 riders: Top 2 riders qualify for 1/4 Finals. 3rd to 14th places qualify for 1/8 Finals

In case of tie (to the closest one - thousandth of a second) in the 200m flying start time trial, the riders concerned will be classified according to the best time in the last 100m. In the case that the last 100m can not be recoaded or if the riders are still tie, the riders concerned will be classified by drawing lots.

If there is a tie in the decider of any race, additional deciders will be run until the tie is resolved.

Riders shall wear both number panels during the 200 meter Time Trial.

Keirin

A total of 19 men and 15 women will compete in the men's and women's keiri competitions.

The competition consists of four phases: first round, first round repechages, second round and finals.

Riders run a three-lap sprint after completing three laps behind a motorized pacer who leaves the track 3 laps to go. The motorcycle- mounted pacer starts at 30km per hour and shall gradually increase speed 50km which should be reached at the latest when leaving the track, after the pursuit line on the home straight, 3 laps to go.

The men's keirin and women's riders are split into three heats of five to seven riders. A total of 12 riders qualify for the second round, and six for the final.

Riders who do not advance to the final from second round compete for 7-12

At start, riders shall take their positions determinded by the draw, directly behind the pacer, for at least the first lap, failing which the race shall be stopped and riders that failed to comply shall be disqualified.

The riders shall remain immediately behind the pacer until such time as the pacer leaves the track.





Page 2/7

Cycling Track







Sport Communication

In the case when one or more riders pass the leading edge of the front wheel of the pacer beforthe pursuit line when he leaves the track, the race will be stopped and rerun without the rider(s) at fault, which will be disqualified.

If ties for the last qualifying spot cannot be resolved by a photo-finish, all the riders involved will qualify for the next round (or share the rank if it is in the final round)

Individual Pursuit

It shall be run over:

4 km for Men

3 km for Women

This event shall be organised in two phases:

The qualifying rounds to select the best 4 riders on the basis of their times.

The riders with the two best times shall ride off in the final for first and second place while the two others shall ride off in the final for third and fourth places.

Mishaps:

In the event of mishap in the first-half lap, the race shall be stopped and restarted with a maximum period of 5 minutes.

After the first-half lap no mishap will be taken into consideration. The rider that suffers a mishap shall be considered beaten in the finals.





Page 3/7

Finals:







Team Pursuit

The men's and five women's teams, both made up of four riders, compete in the team pursuit. The race is over 4000m for men and women.

The competition consists of three phasesng:qualifying, first round and finals.

In the qualifying rounds, each team shall ride alone against the clock on the track

The eight teams with fastest times in the qualifying round (five teams for women) will race in the first round as follows:

6 fastest vs 7 fastest

5 fastest vs 8 fastest (5 fastest start alone)

2nd fastest vs 3nd fastest

Fastest vs 4th fastest

The winners of the last two heats in the first competition round shall ride the final for first and second places.

The remaining 6 teams (3teams for women) shall be ranked according to their times from the first competition round and and shall dispute the final as follows:

The riders of each team shall start side by side behind the start line. The lateral distance between each rider shall be equal to the first competition and and shall dispute the final shall start side by side behind the start line. The lateral distance between each rider shall be equal to the first competition and and shall dispute the final for 3nd and 4nd places.

The riders of each team shall start side by side behind the start line. The lateral distance between each rider shall be equal and be one meter.

The team of a rider that has stopped following a mishap shall restart at the end of qualifying rounds, where applicable with another team in the same situation.

If a team suffers a mishap during its subsequent ride, it shall continue with three riders or be disqualified.

During first round in case one team catching another, the commissaire will show a red flag to the team being caught, from this moment the team is not allowed to do a relay on pain of disqualification (art. 3.2.097)

In the first round all teams need to cover the full distance to record a time.





Page 4/7







Omnium

Riders shall bear two body numbers in all events in the Omnium competition.

For all races, riders shall be lined up in single file along the railing and in the sprinters lane in the order listed on the start list. For the Scratch Race, this order shall be based on the latest UCI Omnium Raking, For other races, the order shall be based on the current Omnium ranking.

Any rider failing to attempt to start in one of the events shall not be allowed to take part in the subsequent events but shall be considered to have abandoned the competition. He shall therefore figure last in the final classification with the provision "DNF" (did not finish).

Other than for the Elimination, any rider being withdrawn from any of the events shall be penalised with a deduction of 40 points.

Scratch

It shall be run over 10 km, 40 laps for Men, and 7.5km, 30 laps for Women.

Riders suffering a recognised mishap shall be entitled to neutralization during 5 laps.

On returning to the track, he shall resume the position he occupied before the mishap.

Neutralised riders may not return to the track within the last kilometre.

Any rider not finishing the race due to a fall, or not being able to return to the track during the final kilometer, will be allocated the next available ranking (and points) considering the laps taken and the number of riders remaining on the track at this moment

A rider losing two laps will be penalised with a deduction of 40 points and may be withdrawn. Their ranking will be determined by the number of riders remaining on the track at this moment

Tempo Race

It shall be run over 10 km, 40 laps for Men, and 7.5km, 30 laps for Women.

After the first 4 laps, sprints shall be conducted every lap. After the completion of 4 laps, the bell will be rung to indicate the start of sprint laps.

The first rider in each sprint shall be awarded 1 point, including for the final sprint.

Any rider that gains a lap on the main field is awarded 20 points.

Any rider that loses a lap on the main field is deducted 20 points.

Elimination

During the start, holders are allowed to push their riders, but are not allowed to move from their places in order to avoid crashes at the start.

A sprint shall be run every second lap, each lap that precedes the sprint shall be indicated by a bell.

After each sprint the last rider, according to the position of his rear wheel on the finishing line, shall be eliminated. If one or more riders are lapped or abandon the race between sprints, they shall be the riders eliminated in the next sprint.

In certain cases, the commissaires may decide to eliminate a rider other than the last rider in the sprint (for example, if a rider passes on the blue band).

In all cases, the decision on which riders shall be eliminated must be made and announced prior to the riders crossing the pursuit line on the back straight after the elimination sprint. If no decision can be made by this time, then no riders shall be eliminated until the next sprint. **This shall be indicated by a gree flag on the start line.**

An eliminated rider shall leave the track immediately, failing which he shall be **disqualified from the entire Omnium** event.

Riders eliminated shall be placed in inverse order according to the time of their elimination (for example, the first rider eliminated is placed last, the second rider eliminated is placed second last, etc.).

In the case of a recognized mishap by one or more riders, as decided by the President of the Commissaires Panel, the race shall immediately be neutralized for a maximum distance of 5 laps to allow the affected riders to return to the bunch. In the case where all riders on the track suffer a recognized mishap, the race shall be neutralized for a maximum of 3 minutes to allow the affected riders to return to the race.

Timing and Results provided by Tissot





Page 5/7







The neutralization shall be indicated by a yellow flag on the start line and all riders on the track shall ride in a compact group at a moderate speed. No account shall be taken of the position of any riders off the front or back of the bunch at the time of the mishap.

The race shall be restarted by the withdrawal of the yellow flag and the firing of the starter's pistol. Any riders not able to rejoin the race at this point shall be eliminated and their position determined according to the time of their elimination. The bell shall be rung the following lap to indicate the start of a sprint lap.

Except in the case when all riders on the track suffer a recognized mishap, once four or fewer riders remain on the track, no neutralization shall be granted, and any riders not finishing shall be eliminated and their position determined according

to the time of their elimination.

In the event of collusion between riders, they shall be disqualified.

Points Race

It shall be run over 25 km,100 laps with 10 sprints (every 10 laps) for Men and over 20 km, 80 laps with 8 sprints (every 10 laps) for Women.

Any rider that gains a lap on the main field is awarded 20 points.

Any rider that loses a lap on the main field is deducted 20 points.

Points awarded in the last sprint after the full distance will be doubled (10 points, 6 points, 4 points and 2 points) In the case of recognised mishap, the rider shall be entitled to neutralization during 5 laps. On returning to the track, he shall resume the position he occupied before the mishap.

A rider suffering a recognised mishap in the last five laps may not return to the track but shall nevertheless appear in the final placings, depending on the laps won or lost and the points accumulated prior to the mishap.

Omnium ranking

A full result shall be produced for the first three events. For these three events only each winner shall be awarded 40 points, each second place shall be awarded 38 points, each third place shall be awarded 36 points, etc.

Riders ranked 21st and below shall each be awarded 1 point.

Prior to the start of the Points Race, a current ranking with the points totals shall be drawn up, and riders will start the Points Race with these points accrued over the first three events. Riders shall add to and lose from their points totals based on laps gained and lost, and points won in sprints, during the Points Race.

The winner of the Omnium shall be the rider who has obtained the highest total of points.

In the event of a tie in the final ranking, the places in the final sprints of the last event, the Points Race, shall break the tie.





Page 6/7







Madison

The race shall be run over a total distance of 40 km, 160 laps, with 16 sprints (every 10 laps) for Men and over 25 km, 100 laps with 10 sprints (every 10 laps) for Women.

The first team in each intermediate sprint shall be awarded 5 points, the second 3 points, the third 2 points and fourth 1 point. Points awarded in the last sprint after the full distance will be doubled (10 points, 6 points, 4 points and 2 points) Any team that gains a lap on the main field is awarded 20 points.

Any team that loses a lap on the main field is deducted 20 points.

Should one of the riders suffer a fall or mechanical incident, his team -mate shall immediately take the team position in the race. There shall be no neutralization.

Should both team-mate fall simultaneously, the team shall be entitled to a neutralization of 4 laps. On returning to the track, one of the two team-mates shall resume the position that the team occupied in the bunch before the mishap.

Neutralized riders are not allowed to return to the track during the last kilometre, but shall nevertheless appear in the final placing depending on the points accumulated and laps gained or lost prior to the mishap. No feeding will be permitted in the Madison race.

Issued by: Commissaires Panel

Time: 19:19

Date: 26 AUG 2018





Page 7/7







Item: 3

Reminder

Summary:

Regulation 3.2.003 Fine CHF 200

Details:

Riders not permitted to wear tinted visor or glasses while seated in the waiting area.

Issued by: Commissaires Panel

Time: 19:32

Date: 26 AUG 2018











Item: 4

List of Technical Officials

Summary:

List of Technical Officials

Details:

Technical Delegate Datuk Haji Abu Sawamah Abd Wahab

President of Commissaire Panel Zhao Jinshan

Panel of the Commissaires Jose Adolf Cruz

Nuthapong Lohitnavy

Andy Leong

William Clinch

Ibrahim Omar

National Commissaires Danny Teja

I Nyoman Kertiyasa

Koko Gunarko

Noval Teja

Yanuar

Aditia Prabowo

Agus Teguh Stipan

Basukiswara

Amiruddin

Rahmat Nurhakim

Andi Ishak

Dahlina Rosyida

Wahyuti Sri Rahayu

Supriadi

Alfi Dwi Ningrum

Wijayanti Puspita N

Dendi Gunawan

Adi Wibowo

Deni Fadjar M.

Selly Guntari

Afrida Elanda

Timing and Results provided by Tissot











TB. Moch. Maulana S.

Benjamin Van Aert

Egi Rahadian P

Eko Suprianto

Martin Namara

Endang Subagio

Ilyas

Josef Lomena

Imam Ragil

Issued by: Commissaires Panel

Time: 19:38

Date: 26 AUG 2018





Page 2/2







Item: 4

List of Technical Officials

Summary:

List of Technical Officials

Details:

Technical Delegate Datuk Haji Abu Sawamah Abd Wahab

President of Commissaire Panel Zhao Jinshan

Panel of the Commissaires Jose Adolf Cruz

Nuthapong Lohitnavy

Andy Leong

William Clinch

Ibrahim Omar

National Commissaires Danny Teja

I Nyoman Kertiyasa

Koko Gunarko

Noval Teja

Yanuar

Aditia Prabowo

Agus Teguh Stipan

Basukiswara

Amiruddin

Rahmat Nurhakim

Andi Ishak

Dahlina Rosyida

Wahyuti Sri Rahayu

Supriadi

Alfi Dwi Ningrum

Wijayanti Puspita N

Dendi Gunawan

Adi Wibowo

Deni Fadjar M.

Selly Guntari

Afrida Elanda

Timing and Results provided by Tissot











TB. Moch. Maulana S.

Benjamin Van Aert

Egi Rahadian P

Eko Suprianto

Martin Namara

Endang Subagio

Ilyas

Josef Lomena

Imam Ragil

Issued by: Commissaires Panel

Time: 19:38

Date: 26 AUG 2018





Page 2/2







Item: 5

Summary Decision

Summary:

Day 1

Details:

- None

Issued by: Commissaires Panel

Time: 15:49

Date: 28 AUG 2018











Item: 6

Summary Decision

Summary:

Day 2

Details:

- Women's Keirin
 - o Warning rider No. 200 RASEE Pannaray (Thailand) for deliberately riding on the blue band during the race (First Round Heat 3)
 - o Warning rider No. 57 NOVANDA Elga Kharisma (Indonesia) for entering the sprinter's lane when the opponent was already there (Repechage Heat 2)
 - o Warning rider No 141 CHO Sunyoung (Korea) for not holding her line during the final sprint (Second Round Heat 1)
 - o Relegated rider No 164 MOHD ADNAN Farina Shawati to 6th place for entering the sprinter's labe when the opponent was already there

Issued by: Commissaires Panel

Time: 15:56

Date: 28 AUG 2018











Item: 7

Summary Decision

Summary:

Day 3

Details:

Men's Sprint

o Warning rider No. 159 AWANG Mohd Azizulasni (Malaysia) for incorrect behavior (Quarterfinal Run 1)

Issued by: Commissaires Panel

Time: 18:52

Date: 29 AUG 2018







Item: 8

Penalty

Summary:

Failure to follow the instructions of the Commissaires.

Details:

Fine 100 CHF BUSHANSKIY Vladimir (Kazakhstan Team Manager) UCI ID 100 0129 776 for failure to respect the instructions by the Commissaire Panel on the Madison training session (Article 12.1.040)

Issued by: Commissaires Panel

Time: 9:36

Date: 30 AUG 2018











Item: 9

Summary Decision

Summary:

Day 4

Details:

- Men's Madison
 - o Fine 100 CHF BUSHANSKIY Vladimir (Kazakhstan Team Manager) UCI ID 100 0129 776 for failure to respect the instructions by the Commissaire Panel on the Madison training session (Article 12.1.040)
- Women's Individual Pursuit
 - o Warning to rider No. 179 LOU Yiwei (Singapore) for being late at the start line (Qualification Round)
- Men's Omnium
 - Warning to rider No. 209 ALHAMMADI Yousif (United Arab Emirates) for deliberately riding on the blue band during the race

Issued by: Commissaires Panel

Time: 18:34

Date: 30 AUG 2018











Item: 10

Summary Decision

Summary:

Day 5

Details:

- Men's Keirin

o Relegation rider No. 189 TAPIMAY Pongthep to last place for entering the sprinter's lane when the opponent was already there (Men's Keirin Repecharges Heat 2)

Issued by: Commissaires Panel

Time: 16:08

Date: 31 AUG 2018



